

## **Draft Final Modification Report**

CMP315: TNUoS Review of the expansion constant and the elements of the transmission system charged for and;

# CMP375: Enduring Expansion Constant & Expansion Factor Review

Overview: CMP375 seeks to amend the calculation of the Expansion Constant & Expansion Factors to better reflect the growth of and investment in the National Electricity Transmission System (NETS), CMP315 is a related but separate change and seeks to review how the Expansion Constant is determined such that it best reflects the actual NETS costs as a result of locational decisions taken by generation and/or demand.

#### Modification process & timetable

Proposal Form

16 April 2019 (CMP315); 17 June 2021 (CMP375)

Workgroup Consultation

14 April 2022 - 17 May 2022

Workgroup Report

19 October 2023

**Code Administrator Consultation** 

09 November 2023 - 15 December 2023

**Draft Modification Report** 18 January 2024

**Final Modification Report** 

6 07 February 2024

5

Implementation

01 April 2025

Have 5 minutes? Read our Executive summary

Have 90 minutes? Read the full Draft Final Modification Report

Have 2 Business Days? Read the full Draft Final Modification Report and Annexes.

**Status summary:** The Draft Final Modification Report has been prepared for the recommendation vote at Panel.

**Panel recommendation:** The Panel will meet on 26 January 2024 to carry out their recommendation vote.

This modification is expected to have a: High impact on all Users who pay TNUoS charges, ESO, Onshore and Offshore Transmission Owners

Governance route Standard Governance modification with assessment by a

Workgroup

Who can I talk to about the change?

Proposer:

**about the change?** CMP315: Nick Sillito nsillito@peakgen.com

Phone: **07491434518** 

CMP375 : Paul Mott

Paul.mott1@nationalgrideso.com

Code Administrator Contact:

Andrew Hemus

Andrew.Hemus@nationalgrideso.com

Phone: **07980953347** 



## Contents

Contents	2
Executive summary	3
Proposer's solution for CMP315 and CMP375:	3
What is the issue?	6
Why change?	6
What is the solution?	7
Proposer's solution for CMP315 and CMP375	7
Workgroup considerations	9
Workgroup consultation summary	27
Workgroup Alternatives	27
Interactions	33
Legal text	34
What is the impact of this change?	34
Proposer's assessment against Code Objectives	35
Proposer's assessment against CUSC Charging Objectives - CMP315	35
Proposer's assessment against CUSC Charging Objectives - CMP375	36
Workgroup vote	37
Code Administrator Consultation Summary	39
Panel Recommendation Vote	41
Panel conclusion	45
When will this change take place?	46
Implementation date	46
01 April 2025	46
Date decision required by	46
Implementation approach	46
Interactions	46
Acronyms, key terms and reference material	46
Reference material	47
Annexes	47



#### **Executive summary**

CMP375 seeks to amend the calculation of the Expansion Constant (EC) & Expansion Factors (EF) to better reflect the growth of and investment in the National Electricity Transmission System (NETS). CMP315 is a related but separate change and seeks to review how the Expansion Constant is determined such that it best reflects the actual NETS costs as a result of locational decisions taken by generation and/or demand.

#### What is the issue?

CMP375 - As approved under <u>CMP353</u>, the CUSC currently specifies that the EC and associated generic onshore EFs are currently fixed at the value used in 2020/21 plus relevant inflation for each following year. Without establishing and implementing an enduring solution for the calculation of the EC and EFs there is a risk that the charging methodology will not appropriately reflect the incremental costs of the system to Users.

The issue identified by CMP315 is related but specifically seeks to change the current approach (rather than the more fundamental review that CMP375 has been raised to look at) and specifically the inputs that currently go into the calculation of the EC and EFs.

## What is the solution and when will it come into effect?

## Proposer's solution for CMP315 and CMP375: CMP315

Extend the scope of works used in the calculation of the Expansion Constant to include: New Circuits; Circuit Reinforcements; Non-Circuit Reinforcements; Circuit Life Extensions. Recalculate and apply an Expansion Constant (EC) or Expansion Factor (EF) value (for each circuit type as per today) applicable from the Implementation Date based on the wider scope of works.

Civils Costs - Civil costs associated with overhead towers or underground cables are included, based on generic project profiles as described in <u>STCP14-1</u> (e.g. assuming no motorway crossing etc) – note that this is the current treatment of civils costs.

Reviewing the Weighing methodology MW km years based weighting – as of today, the EC is calculated as the length weighted average cost of all relevant construction over the previous 10 years with the construction cost in each relevant year indexed by inflation to the current year.

For annuitisation, split the cost of reinforcement that creates new capacity (Incremental MW) and new additional life (Incremental life).

10 years historic data in the first year of implementation, then new data for the most recent year. Each historic project cost datum is inflated up to the correct year.

Use previous year's expansion constant for that asset class and apply a "smoothing" factor (13% weighting factor applied per year\* for new data, and 87% weighting to the last year's expansion constant for that asset class, with one year's inflation applied to last year's value in this process) to mitigate volatility.



If no new build cost data is available in a given asset class, last year's expansion constant for that asset class plus 1 year's inflation is to be used.

\*Previous 5 years of data makes up 50% of cost (consistent with current methodology where 10 years historic data = 100% of cost) so 13% is based is on this

The new project by project cost approach means that some content in baseline CUSC and accompanying STCP 14-1, requiring processing by the TO of the data which is under baseline on an average basis per asset class, will be removed – the project costs are no longer adjusted for canal, railway crossing etc (see footnotes to the 2 parts of STCP 14-1 appendix C)

#### CMP375 Original

As per CMP315 but excludes **Non-Circuit Reinforcements** - Replacement or enhancement of assets at Substations.

Implementation date: 1 April 2025

**Summary of alternative solution and implementation date:** 

CMP375 WACM2

Works Included – as per CMP375 Original

**Weighting Methodology** - Each EC or EF is calculated as a weighted average of cost data based on a set of expected works (a "basket of works"). The basket of expected works will be forward-looking and based on the future works set out in the Transmission Operators' (TOs) price control business plans for each voltage level and circuit type. Introduction of MW km to weight the costs of reinforcements. When calculating the representative basket of works, propose to use km weightings as this data is already produced as part of TOs regulatory reporting.

**Data** - Up to 30 years of historic data but noting that only 10 years of historic data is available currently i.e the calculation after year 1 is performed each year using last year's data bundled up with the previous 10 years (without removing the project cost data for projects from the oldest year, Y-10, but rather increasing the overall historical data to 11 years in the second year, 12 years in the third year etc up to 30 years in total when it shall then move to a rolling 30 years of data) and apply a "smoothing" factor (13% smoothing factor for all years and not just for first year) to mitigate volatility.

Implementation date: 1 April 2025

**Workgroup conclusions:** The Workgroup concluded by majority that the CMP315, CMP375 Original and WACM2 solutions better facilitated the applicable CUSC Objectives than the Baseline.

**Panel recommendation:** The Panel will meet on 26 January 2024 to carry out their recommendation vote.



#### What is the impact if this change is made?

The expectation of both changes is that they would better reflect the marginal cost of investment on the NETS. There will however be additional data and process requirements on TOs and Offshore TOs.

#### **Interactions**

The only difference between the solutions for CMP315 and CMP375 Original is that **CMP315** includes non-circuit elements (e.g. substations) within the works to be factored in when calculating the Expansion Constant, and **CMP375** doesn't.

It is the view of the Workgroup that CMP315 and CMP375 are mutually exclusive, however given the overlap between the modifications the solutions have been developed in parallel. No request has been made to amalgamate the modifications.

The Workgroup has discussed the following interactions which can be found in detail on page 33.

- STC
- CATO
- TNUoS Task Force
- CMP325

#### **Electricity Balancing Regulation**

This modification has no interactions with EBR Article 18 Terms and Conditions.



#### What is the issue?

**CMP375** - As approved under CMP353, the CUSC currently specifies that the Expansion Constant (EC) and associated generic onshore Expansion Factors (EF) are currently fixed at the value used in 2020/21 plus relevant inflation for each following year. Without establishing and implementing an enduring solution for the calculation of the EC and EFs there is a risk that the charging methodology will not appropriately reflect the incremental costs of the system to Users.

**CMP315** - The issue identified by CMP315 is related but specifically seeks to reform the current approach (rather than the more fundamental review that CMP375 has been raised to look at) and specifically the inputs that currently go into the calculation of the EC and EFs.

The development of CMP315 spanned the circumstances that led to CMP353 being passed and this led to a harmonisation of the principles of CMP375 and CMP315 in relation to the needs for a smoothing factor whilst CMP315 retained its unique character of taking account of non-circuit elements.

#### Why change?

The EC, which is an input to the TNUoS charging methodology, reflects the annuitized £/MW/km cost of 400kV overhead line and acts as a multiplier to the 'nodal' TNUoS prices (the relative costs of adding 1MW of generation at each point on the network, or 'node'). The EC directly affects the locational signals that users face. The impact of different values of ECs is below:

- High EC values create a sharp locational signal i.e. increase the strength of the locational price signal.
  - Makes TNUoS charges higher in more expensive zones and more negative in cheaper zones.
- Low EC values do the opposite.
- If the EC was zero, all the locational charges would be zero.

The EC is currently set at the start of each Price Control period and has been (until <u>CMP353</u> decision explained below) based on projects built in the previous 10 years. It is then adjusted for inflation in each year of the Price Control period.

The GB electricity system is undergoing significant change as it adapts to the challenges of net zero. The methodology underpinning the locational signal for TNUoS charges needs to be robust and consider the changing nature of developments on the NETS compared to when the arrangements were introduced. The EC and EF currently used within the calculation of TNUoS tariffs are currently calculated based on a very limited scope of development to the NETS. As the nature of NETS development and investment has changed over time the number of projects eligible for consideration within calculation of the EC and EFs have shrunk. This means that the development of the NETS may not be accurately captured within the previous calculations and reverting to the prior methodology would not be suitable. It is the contention of the proposers to CMP315, CMP375 and WACM2, that the way new network capacity is added can include reconductoring and reinforcement, rather than just primary new build. The pre-CMP353 method of calculating



the expansion constant only took account of the cost of primary new build and ignored the cost data of reconductoring and reinforcement type TO investments. Taking account of the cost data of reconductoring and reinforcement type TO investments is one of the primary differences between all of CMP315, CMP375 and its WACM, and the situation prior to CMP353.

Due to a lower number of primary new-build projects in the 10 years prior to the start of RIIO-T2, the relatively high cost of these in comparison to the projects in previous periods, and due to substantial supra-inflationary increases in labour and materials costs across part of the 10 year calculation period, the EC would have increased significantly. Therefore, the ESO raised CMP353 to maintain the locational signal at the start of the RIIO-2 period at the RIIO-1 value plus relevant inflation in each charging year until such time as the effect of any change in the locational signal can be better understood. Ofgem approved CMP353 on 2 December 2020 and this was implemented on 1 April 2021.

The CMP353 decision letter also asked the ESO to look at a broader review of the Expansion Constant. CMP375 was raised to cover this. The existing CMP315 modification, sought "to review how the expansion constant is determined such that it best reflects the costs involved" and was raised on 16 April 2019. There is interaction between CMP315 and CMP375 but amalgamation under CUSC 8.19.3¹ has not been sought. Instead, they progressed in parallel with joint workgroup meetings. During discussions at the Workgroup, the two Proposers coalesced most of the calculation method for the two Original solutions so that they are identical apart from the treatment of non-circuit elements.

For the avoidance of doubt, if neither CMP315 nor CMP375 were approved by Ofgem, the current levels of EC would continue (continuing to be uplifted by inflation year-on-year).

#### What is the solution?

## Proposer's solution for CMP315 and CMP375

(	Category	CMP315 Original	CMP375 Original
1	) Works Included	Extend the scope of works used in the calculation of the Expansion Constant to include:	As per CMP315 but excludes <b>Non-</b> <b>Circuit</b>
		New Circuits - construction of a new circuit.	Reinforcements - replacement or
		<b>Circuit Reinforcements</b> - reusing existing towers but reinforcing conductor.	enhancement of assets at Substations.
		Non-Circuit Reinforcements - replacement or enhancement of assets at substations.	

\_

<sup>&</sup>lt;sup>1</sup> CUSC 8.19.3 "Subject to Paragraphs 8.14.3 and 8.17A.4(b), the CUSC Modifications Panel may decide to amalgamate a CUSC Modification Proposal with one or more other CUSC Modification Proposals where the subject-matter of such CUSC Modification Proposals is sufficiently proximate to justify amalgamation on the grounds of efficiency and/or where such CUSC Modification Proposals are logically dependent on each other."

**Circuit Life Extensions** - works to keep existing assets in use for longer than originally intended. Recalculate and apply an Expansion Constant (EC) value (for each circuit type as per today) applicable from the Implementation Date based on the wider scope of works.

**Civils Costs -** civil costs associated with overhead towers or underground cables are included, based on specific project profiles as described in <a href="STCP14-1">STCP14-1</a>.

Note that the Workgroup asked for a change so that: at the moment, an EC is effectively calculated for each asset class (132, 275 and 400 kV) separately for cables and lines; so, for 6 asset classes. However, it is only called the EC for 400 kV overhead lines. The cost of the other 5 asset classes are converted to a cost ratio relative to this, e.g. if a 132kV line were 3 times more expensive per MW per km than 400kV the expansion factor would be 3, and called the EF for that asset class. Within ESO's T&T model the EF for an asset class is multiplied by the 400 kV line EC to get an EC for that asset class. The Workgroup asked for a change so that there are 6 ECs, one per asset class. The legal text reflects this.

#### 2) Weighting Methodology

MW km years based weighting – as of today, the EC is calculated as the length weighted average cost of all relevant construction over the previous 10 years with the construction cost in each relevant year indexed by inflation to the current year.

For annuitisation, split the cost of reinforcement that creates new capacity (incremental MW) and new additional life (incremental life).

#### 3) Data

Per asset class; 10 years of historic data.

Use previous year's data and apply a "smoothing" factor (13% weighting factor applied per year\* for new build and by implication 87% for the existing build cost, after adding inflation to last year's value for the same) to mitigate volatility and prevent sudden step changes. After a 5 year period, half of the value of the EC for a given asset class will be driven by new data across that 5 year period, and half of it will be driven by the value preceding it. The Workgroup called this a data half life of 5 years. It matches the current duration of a price control period, and is felt to reflect a reasonable compromise between stability of the cost data and costreflectivity, bearing in mind that a marked potential step change in 2020 was regarded as undesirable by all participants and led to the CMP353 being approved. The smoothing is intended to prevent that situation arising again.

\* It was also commented that 10 years historic data made up 100% of the cost in the approach prior to 2021, so 50% of the value of the EC per asset class being driven by the last 5 years can be loosely compared with that aspect.

As per CMP315

As per CMP315



#### Workgroup considerations

There were 24 Workgroup meetings for CMP315, and 21 Workgroup meetings for CMP375. The Workgroups convened to discuss the issues, agree the scope of the proposed defect, devise potential solutions, and start to assess the proposal in terms of the Applicable CUSC Objectives.

#### **Transport and Tariff Model Interpretation - General**

Current TNUoS locational charges are based on an Incremental Cost-Related Pricing (ICRP) model of the long run marginal cost (LRMC) of the NETS. This is calculated by using the Transport and Tariff (T&T) model to work out the incremental flow on every circuit of the NETS caused by a change in generation and/or demand and multiplied by the annuitised value of the transmission infrastructure capital investment required to transport 1 MW over 1 km<sup>2</sup>.

The T&T model uses different classes of transmission infrastructure (132kV, 275kV and 400kV, and overhead line and underground cable) and takes as inputs annuitised costs per MW per km for each asset class. In the model these are characterised by the EC, the cost for 400kV overhead line, and then EFs for each asset class representing the ratio of the cost of 400kV overhead line to the other asset classes i.e. with the EF's being a multiplier of the EC. The EF for new build 400kV overhead line is 1.

This process is described in the CUSC at 14.15.4, where the T&T model is referred to as the DC Load Flow (DCLF) ICRP transport model:

"The DCLF ICRP transport model calculates the marginal costs of investment in the transmission system which would be required as a consequence of an increase in demand or generation at each connection point or node on the transmission system, based on a study of peak demand conditions using both Peak Security and Year Round generation backgrounds on the transmission system. One measure of the investment costs is in terms of MWkm. This is the concept that ICRP uses to calculate marginal costs of investment. Hence, marginal costs are estimated initially in terms of increases or decreases in units of kilometres (km) of the transmission system for a 1 MW injection to the system".

#### **Transport and Tariff Model Interpretation - General**

The intention of both CMP315 and CMP375 is to retain the above methodology. There is a presentational difference in that the cost of the asset classes is expressed as a relative or absolute value as well as the changes explained below. Within ESO's T&T model the EF for an asset class is multiplied by the 400kV line EC to get an EC for that asset class. The Workgroup asked for a change so that there are 6 ECs, one per asset class, as described in the legal text and as published to Users in Charging Statements, rather than 1 EC (for the 400 kV OHL asset class) and 5 EFs. This change on its own does not change tariffs one *iota*, it is presentational.



However, there are other changes proposed in CMP315 and CMP375 that alter the tariffs. The calculation of the cost annualised transmission investment should be expanded to reflect current practice that:

- i. Some assets are being life extended<sup>3</sup>
- ii. Some assets are having their capability enhanced (for example reconductoring overhead lines with higher capacity conductor)
- iii. The NETS consists of more than just circuits

The purpose of the EC (and EF) is to convert the distance (km) figure determined by the T&T model into a cost. The EC and EF were previously (prior to CMP353) calculated using standardised costs from the latest 10 years of volumes for new circuit (overhead line and cable) build. There were differences of opinion within the Workgroup whether the incremental nature of ICRP relates to the incremental transportation of energy on the NETS or the incremental expansion of the NETS to transport energy. The 1992 Transmission Use of System Charges Review (page 15) states:

"The cost of capacity per MW/km represents the annual cost of building and maintaining capacity to transport one MW of power one kilometre between points on the NETS. This incremental cost comprises two components: a capital cost and an operating cost. The capital cost is the cost of building (or having built) one MW/km of transmission capacity converted to an annual charge. The operating cost component covers the cost of repair and maintenance of capital equipment plus administration costs. The basis of the capital cost component is the current average cost at replacement value of the present system."

There was a difference of opinion as to how the value of the EC is reflected in the T&T Model and importantly the different interpretation won't affect how the T&T model works but will affect what data is input and what the T&T model's output is representing. Figure 1 below sets out this difference.

Figure 1

Transport and Tariff Model Interpretation - CMP315 Original	Transport and Tariff Model Interpretation - CMP375 Original and WACM2
EC/EF calculation reflects the cost of the whole NETS (i.e. a replacement value) which includes all assets and works undertaken on the NETS.	<u> </u>
See Annex 3 to support this view.	

# Transport and Tariff Model Interpretation – Other Workgroup Member View (not taken forward in any of the proposed solutions)

Another Workgroup Member's view was that the TNUoS model needed to change to better reflect the reality of developments in the NETS, where incremental cost is no longer based on the installation of 400kV circuits. This alternate approach also challenges traditional thinking where sunk costs made up of the historic build of the 400kV network are the core of the marginal cost calculation used to determine the EC. This approach seeks to establish the forward-looking marginal cost over a realistic 5–10-year time horizon that is consistent with the RIIO-T2 business plans.

<sup>&</sup>lt;sup>3</sup> This could mean the depreciation period in the Expansion Constant could differ from the regulatory settlement



The vast bulk of the 400kV NETS is sunk cost and it is unlikely to be decommissioned or indeed expanded with new 400kV circuits. The Workgroup Member argued that to continue to include it in a forward-looking charge could be viewed as sub-optimal. The proposed alternate approach would replace the cost of new build 400kV in the EC with a representative "basket" of techniques and technologies that are expected to be used over the next 5-10 years. The ESO would determine the makeup of this basket that would likely be based on planned and future development drawn from the RIIO-T2 business plan for each TO. These would likely include:

- a) New circuit build (existing methodology)
- b) Circuit replacement/refurbishment
- c) New non-circuit build e.g. substations
- d) Non-circuit reinforcement e.g. transformers
- e) 'Smart' reinforcement option e.g. intertrips and Active Network Management
- f) Life extension options
- g) Non-thermal solution options e.g. circuit breaker replacement
- h) Re-using existing connection points as traditional carbon-based generation closes

Each would be appropriately weighted to reflect the MW capacity they are likely to bring within each T O region.

There are various ways that this change could be implemented in the TNUoS model. The Workgroup Member presented one solution would be to broaden the definition of the EC in CUSC 14.15.59 as follows (the changes are shown in red text):

14.15.59 The expansion constant, expressed in £/MWkm, represents the annuitised value of the transmission infrastructure capital investment required to transport 1 MW over 1 km. Its magnitude is derived from the projected cost of a representative basket of technologies and techniques that are used to accommodate changes in circuit use at 400kV of 400kV overhead line, including an estimate of the cost of capital, to provide for future system expansion.

The relative cost at other voltages and for cable circuits would be relative to this new definition.

The ESO is already required in the CUSC<sup>4</sup> to derive this parameter using information from the onshore TO but, under this approach, this would have been expanded to include all of the technologies and techniques set out in (a)-(h) including re-use of existing connection points following the closure of the carbon-based generation where the marginal cost is close to zero.

#### 1) Works included in the Proposer's Solution to CMP315 and CMP375

#### What else could be included in the future EC Calculation?

<sup>&</sup>lt;sup>4</sup> CUSC 14.15.61 – "The transmission infrastructure capital costs used in the calculation of the expansion constant are provided via an externally audited process. They also include information provided from all onshore Transmission Owners (TOs). They are based on historic costs and tender valuations adjusted by a number of indices (e.g. global price of steel, labour, inflation, etc.). The objective of these adjustments is to make the costs reflect current prices, making the tariffs as forward looking as possible. This cost data represents The Company's best view; however it is considered as commercially sensitive and is therefore treated as confidential. The calculation of the expansion constant also relies on a significant amount of transmission asset information, much of which is provided in the Seven Year Statement."



At the start of the Workgroup process, the ESO Workgroup Member shared a list of potential works could be included to provide a more accurate EC calculation and this is represented by Figure 2 below:

Figure 2

Туре	Description	Examples	Current EC Methodology?	Creates MW capacity	Includes km
New circuit build	Construction of a new circuit	Brand New 400kV circuit	Υ	Υ	Υ
Circuit Reinforcement	Reusing existing towers but reinforcing conductor	Reconductoring, hot wiring, circuit rebuild	N	Υ	Υ
New non-circuit build	Build of new assets not linked to a circuit	New substations and associated assets	N	Υ	N
Substation reinforcement	Replacement or enhancement of assets at substations	Transformer/CB replacement, forced cooling	N	Υ	N
'SMART' reinforcement	Works to allow increased network utilisation.	Intertrips, ANM	N	N	N
Life extension	Works to keep existing assets in use for longer than originally intended	Transformer/asset refurbishments	N	N	Υ
Non-thermal solutions	Reinforcement to solve a non-thermal constraint (e.g. fault level) allowing access to MW capacity as a secondary benefit	Circuit Breaker replacement, voltage pathfinders	N	N	N

A Workgroup Member disagreed that 'SMART' reinforcement does not provide MW capacity and noted that Scottish Power Energy Networks are delivering a NETS reinforcement<sup>5</sup> that provides new capacity via 'SMART' reinforcement in lieu of network build, wherein connected Users will be compensated for their network access being below design standards. However, the Proposer of CMP375 noted that this is still not physically firm capacity and therefore, in their opinion, does not create MW capacity for the purpose of the EC calculation. The Workgroup noted that 'SMART' reinforcement in lieu of network build could become more prevalent in the future, however, is not included as part of the Original Proposals for CMP315 and CMP375.

The Proposer of CMP375 then presented the below table which outlines their assessment of each area using the following criteria (Figure 3) with those in the Red category needing the most change:

Figure 3

System/Data (i.e. can our Methodology (i.e. do we know how this Subject existing tools cope with the new Timescale (i.e. when would work and how it interacts with the Area methodology and do we have the can we do it for?) wider TNUoS methodology?) needed data?) Significant new tools would need Red Would need to be developed in full. April 2025+ to be created Current methodologies would need to be substantially changed or interactions with Supplementary tools to be created Amber April 2024 other parts of the TNUoS methodology or significant data changes needed would need to be explored. Minimal or no change from current methodologies with limited interactions Minor changes to underlying data Green April 2023 with other parts of the TNUoS within existing tools methodology.

<sup>&</sup>lt;sup>5</sup> For further detail on this NETS reinforcement, please refer to TORI Quarterly Update report, which has 1 summary page on SPT-RI-284: Transmission Connections - SP Energy Networks



The results of the Proposer of CMP375's analysis completed early on in the process is represented by Figure 4 below:

Figure 4

Reinforcement Type	Possible Implementation approach	Methodology	System/Data	Timescale						
	1. No change	o change No changes needed from today								
(A) New circuit build	Circuit Specific calculation	Applies current methodology	Green for new circuits Amber for reinforcement	Green for new circuits  Amber for reinforcement						
	Boundary constraint	To be fully developed	New systems/processes needed	Time needed for development						
(B) Circuit	Treat the same     as (A) i.e.     included in EF     basket together     with (A)	Same as chosen opti	ion for (A) – EC and EFs are	still single numbers.						
Reinforcement	New     'Reinforcement     Factor' for a     specific circuit	Methodologies to be revised	Data required from TO, may be insufficient projects	Development and data collection						
(C) New non-circuit build & (D) Non-circuit reinforcement i.e. how you reflect substation costs into the EC/EF	Allocate assets across existing circuits, and include in EF basket together with (A)	TBC how assets allocated, although a Workgroup Member believes that this should be amber as the LCP approach has shown that this can be done without entire new methodology nor significant tooling	Significant number of data changes	Data required from TO and inputting into T&T model						
calculation	2. Create a new 'proxy circuit' with EF separate to (A)	Current methodology used but interactions to be considered.	Significant number of new circuits to be added	Data required from TO and inputting into T&T model						
	3. No change	No changes needed	No changes needed from today							
	1. No change	No changes needed	from today							
(E) 'SMART'	2. Treat the same as (C) and (D)	Interactions across TNUoS	Same as chosen option fo	r (C) and (D)						
reinforcement	3. New 'Reinforcement Factor'	Methodologies to be revised and Interactions across TNUoS	Data required from TO, may be insufficient projects	Development and data collection						
(F) Life extension	1. No change	No changes needed	from today							
	2. Treat the same as (A) i.e. included in EF basket together with (A)	Clarifications in methodology	Data required from TO	Data required from TO						



#### Other key points were:

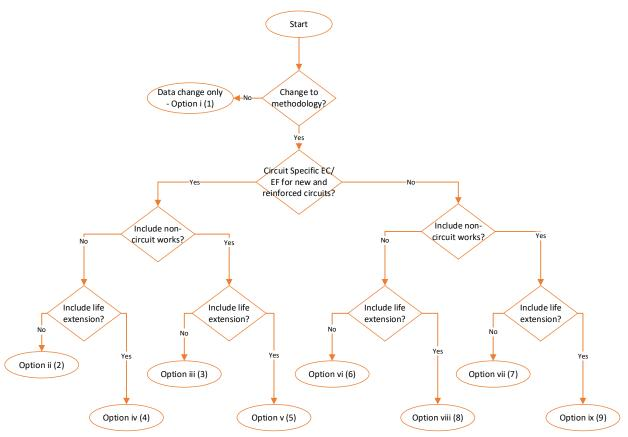
- Although intertrips could theoretically be covered in the EC, 'SMART' reinforcement
  has too many interactions across TNUoS methodology (e.g. security factor, sharing
  factor, design variation vs operational intertripping) that need to be considered to
  progress quickly.
- For the non-TO led solutions, the costs of these projects will be covered by BSUoS and do not impact TNUoS and therefore including them would be double counting.

Based on excluding 'SMART' reinforcement and non-TO led solutions, the Proposer then presented 9 options for the Workgroup to consider. These options arise from 3 broad key components;

- Should there be circuit specific ECs/EFs?
- Should non-circuit works be included?
- Should life extensions (works to keep existing assets in use for longer than originally intended) be included?

The following flow chart (represented by Figure 5) shows the 9 options diagrammatically.

Figure 5



The Workgroup ruled out options which contemplated a circuit specific EF for reasons of practicality and materiality, as a number of years would be needed before there is enough data to make a significant difference to the calculation.

Post Workgroup Consultation, the Proposers of CMP315 and CMP375 concluded which works should be included and noted that the treatment of substations is the only difference



between the proposed CMP315 and CMP375 solutions. Some Workgroup Members (including the Proposer of CMP315) argued that a breakdown of individual elements within substations could arguably provide further accuracy and granularity. The Proposer of CMP315 set out their thinking on how substations would be charged – see Annex 4. However, other Workgroup Members (including the Proposer of CMP375) believed adding such granularity would add complexity and believed it would be very difficult to agree a consistent approach.

The ESO's impact assessment (from the illustrative tariff calculation in Annex 9) on CMP315 has been based on the approach to "smear" substation costs over the lengths of associated circuits around the substation. Instead of obtaining some detailed site-specific information from TOs (e.g. which substation had interbus transformers installed/replaced, and the length of circuits around the substation) the analysis was based on generic assumption of circuit lengths on average for that voltage level, derived from the TNUoS model, and applied the generic "average" circuit lengths accordingly on the non-circuit assets.

The final position on which works are included is set in the Proposer's solution on page 7.

#### 2) Weighting Methodology in the Proposers Solution to CMP315 and CMP375

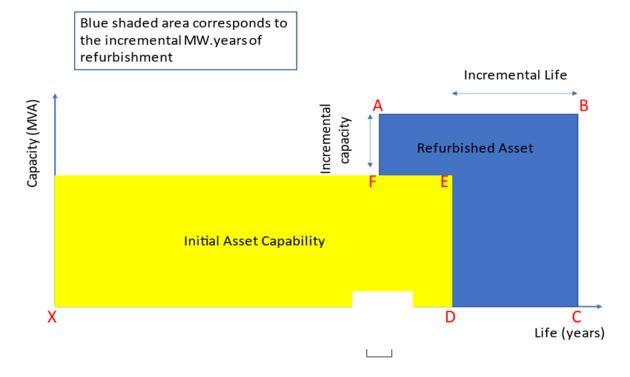
MWkm years based weighting – as of today, the EC is calculated as the length weighted average cost of all relevant construction over the previous 10 years with the construction cost in each relevant year indexed by inflation to the current year.

For annuitisation, split the cost of reinforcement that creates new capacity (incremental MW) and new additional life (incremental life).

The following (Figure 6) sets out how this calculation would be run:

**ESO** 

Figure 6

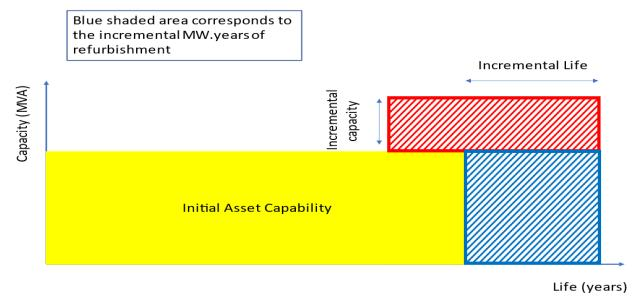


- 1. Calculate the MW/years of the blue shape so you can determine the MW/years/km weighting at the end.
- 2. Calculate the cost per MW/km of each upgrade based on the incremental MW (A to F on the diagram)
- 3. Annuitise this over the new life of the project (A to B on the diagram).
- 4. Weight all the £/MWkm by the MW/years/km calculated in step 1 above.
- 5. Cut the blue shape into constituent rectangles ((AB\*AF) and (ED\*DC)) and then apportion the cost of the upgrade across them based on their MW years.
- 6. Calculate the MW/km based on the relevant MWs for the rectangle and annuitise based on the relevant years for the rectangle. This splits the cost of reinforcement that creates new capacity (incremental MW) and new additional life (incremental life) as per Figure 7 below.
- 7. In the very rare case where a reinforcement or reconductoring project adds neither capacity or life in years, it was decided to ignore the project for the purpose of expansion constant calculations, to avoid a divide by zero error problem, and because such a project is not really a reinforcement and is not actually adding any MWkm's at all.
- 8. Finally, average based on MW/years/km.

Note, the CMP315 and CMP375 Original did not initially split the cost of reinforcement that creates new capacity and new additional life as unclear how e.g. if you reconductor a circuit and both extend its life and increase its capacity, how do you allocate the costs between the two elements. However, both the Proposers of CMP315 and CMP375 Original Proposers ultimately agreed to apply the split following input from a Workgroup Member on how to perform the maths correctly to take account of both added years and added capacity in these cases. This method of splitting the two elements was more mathematically robust.

**ESO** 

Figure 7



The full breakdown of how the calculation for the CMP315 and CMP375 Original will be run is set out in Annex 11.

#### **Defaulting Rule for Asset Life Extensions**

Once the solutions were clarified, there was a clear steer from the Workgroup that they needed to see how the tariffs would be impacted by these solutions.

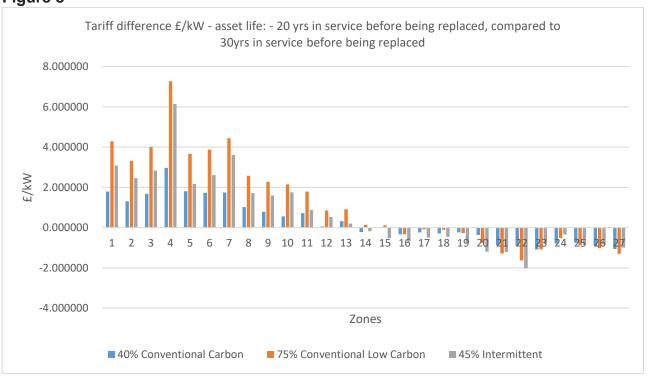
During this exercise, the ESO Workgroup Member noted that asset life data before and after an investment in an existing asset is not always available. Where the TO was not able to estimate a life, due to a mixture of components being embodied in the asset with different component lives, a default 45 years of remaining life is applied. The default assumption for the remaining life of such existing assets immediately prior to the relevant investment, where the TO is unable to supply this data, is 0 years. These defaults combined, mean that 45 years of additional life is assumed in the case of such investments. This matches the typical life for price control purposes of a new investment.

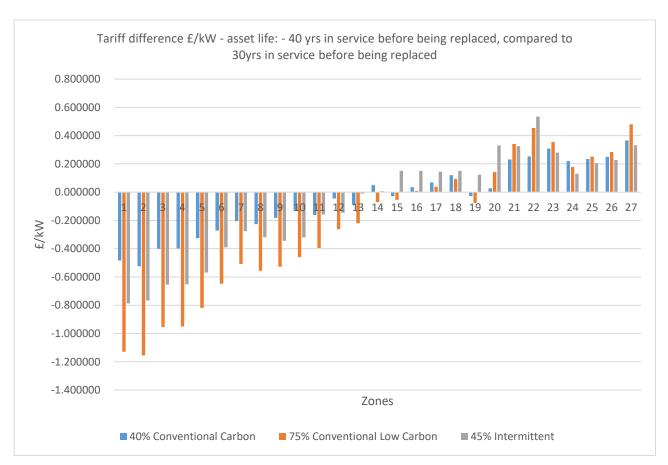
The Proposers of each of the three solutions at the time (CMP315 Original, CMP375 Original and CMP375 WACM1) confirmed they were comfortable with the above approach. A Workgroup Member noted that applying a default 45 years of remaining life after an investment is made in an existing asset, seems optimistic and could be a material change to the expansion constant/factors numbers, where the TO was not able to estimate a life. To help set out the materiality, the ESO Workgroup Member:

- confirmed that the instances where the TO was not able to estimate a life represent 30% of the data they had received; and
- provided asset life sensitivity analysis based on using 15, 30 or 45 years as a default asset life. A summary of this is set out in Figure 8 below and the full analysis is also included in Annex 9.

**ESO** 

Figure 8





A Workgroup Member asked if there was a typical age of existing key components that are needed to support the reconductor asset. However a TO representative confirmed that (although they carry out inspections every 5 years to assess the remaining life and to check the current condition) that they do not have this data and it appears there is also no public data available either.



Some Workgroup Members also challenged the assumption that all the existing assets would be brand new when reconductored. On this point, some Workgroup Members believed that years of remaining life after an investment is made in an existing asset is closer to 45 years than 0 years. Whilst unable to provide the exact number of years others believed that current practice is that TOs would focus on incremental maintenance. This would involve maintaining parts of an asset (e.g. conductor) to extend the life of the asset itself (e.g. overhead line) rather than replacing the asset but ultimately the asset will need to be replaced.

To illustrate, the analogy of the maintenance of a public road was used - each time a pothole is repaired, the life of the asset is extended (in this case the road) but at some point, it would be more prudent and cost effective to fully replace the road.

A Workgroup Member argued that you could exclude such small incremental investment. It would be difficult to justify what should and shouldn't be included. The Workgroup overall agreed that it would be more prudent to agree a defaulting rule, as included in the solution.

Another Workgroup Member asked whether the Proposers of CMP315 and CMP375 should consider excluding projects where there is no asset life available. However, the Proposers agreed that in this case, default rules of 0 years remaining life prior to a reinforcement and 45 years would apply - see above section on "Defaulting Rule for Asset Life Extensions". The issue doesn't arise with new circuit builds.

#### 3) Data

#### 10 years historic data

Both the CMP315 and CMP375 Original Proposals use 10 years of historic data as per the current process.

Currently the data that is used for calculating the EC and EFs is provided by the TO or Offshore TO to the ESO at the start of each Price Control. Both CMP315 and CMP375 Original Proposals place additional data requirements on the TOs and these will need to be formalised within the STCP change PM0124.

The ESO also receives data from the TO or Offshore TO for the purpose of producing the Network Options Assessment (NOA). The data that the ESO receives as part of NOA is listed in <a href="Appendix B of the NOA methodology">Appendix B of the NOA methodology</a> and includes TO proposed options and expected costs. Currently this data is not used for calculating the EC and EFs. As outlined within the options discussed and not taken forward section, CMP375 WACM1 did propose using this data alongside historic data because these 2 datasets are not directly comparable.

The Workgroup initially considered whether it is feasible to use non-TO sources of data such as EU TSOs, DNOs, commodity prices, manufacturer prices etc. instead of TO data. It was concluded that this wasn't possible for the following reasons:

concerns whether alternative data was more accurate or reliable than the TOs data.



 it was unclear if additional sources would be needed to supplement the of the TO data. The Workgroup could not make an informed decision as no actual data was available.

The Proposer of CMP375 argued that the current approach of 10 years historic data is preferable as it's quicker from a Workgroup development perspective (as it is the current process) and the ESO no longer have details of the projects or calculations prior to RIIO-T-1.

The Workgroup discussed different time periods over which to collect cost and reinforcement data. Some Workgroup Members expressed that a longer period may mitigate problems of insufficient data. Some Workgroup Members expressed that nearer to real-time and even partially forward-looking data (e.g. approved expenditure) may better reflect the growth of the NETS. Specifically, these conversations covered:

- 1. **Data from a longer timeframe**. Data from further out from 10years could be used to ensure there remains sufficient data for the calculation. However, this creates a risk that more recent developments do not affect the calculation sufficiently.
  - The TOs have since confirmed that they only hold historic data for the previous 10 years.
- 2. Forward-looking data (or a combination of historic and forward-looking data). Historic data could be replaced by (or augmented with) forecast data so that it is more reflective of future NETS investment. The challenge is ensuring these forecasts are accurate and transparent to industry. CMP375 WACM1 proposed adding NOA data to complement the historic data but, as discussed later in this document, it was thought not to be cost reflective as it is high level budget costs and is not presented consistently with usual EC cost input.

The following table sets out the pros and cons identified of historic and forward-looking data.

	Pros	Cons
Historic data	How the current EC is calculated.  Certainty of data.	Not necessarily reflective of costs that may be incurred today.
		Not enough data available as based on incremental capacity at 400kV and a small dataset could lead to increased volatility.
Forward-looking data	Reflective of current developments.	Accuracy concerns as high level budget costs, includes reopeners.
		Not directly comparable with historic data so arguably not cost reflective.
		There is no guarantee of completion. This can be mitigated by only including those costs which have been recommended to 'Proceed' or which have been specified as 'HND essential' in the NOA.
Mix of forward- looking data and historic data	More likely to have sufficient data.	Some concerns around ensuring the forward-looking data can be compared with the historic data.



The Workgroup noted the following challenges of TO data:

- The data is not necessarily split into the components required for the CMP315 and CMP375 solutions and therefore assumptions will need to be made
- There are differing interpretations across each TO

Given these challenges, the ESO Workgroup Member initially proposed an alternative approach to consider. This avoided the need for project data from TOs and smears the TOs Maximum Allowed Revenue (MAR)) across each circuit component. However, this was discounted as MAR data also includes pensions and other material non-network related costs.

The ESO Workgroup Member then proposed an updated alternative approach based on the cost of the whole GB transmission system as a total Regulated Asset Value (RAV) rather than the MAR. It was noted that this approach would only calculate the EC. The EFs would still be calculated using the current approach and this would still require data from the TOs. Some Workgroup Members believed this approach would undermine the benefit, others saw merits in this approach but noted that this is a departure from the current methodology<sup>6</sup> and it was unclear what costs are included in the RAV. Given the Workgroup's concerns on robustness and that it is a significant departure from the current methodology, this option was not developed further.

Up until recently the data provided under the STC by TOs was required to be estimated using current costs of construction, with the historic 10-year aspect relating only to volume of type of works completed. The STC, specifically <a href="STCP14-1">STCP14-1</a> and its appendices, make it very clear that actual historic cost data is not required from TOs. This meant that the TOs did not collect actual project data in the form now required for the proposals in CMP315 and CMP375 Original further than 10years. The earliest usable data is available from the start of RIIO T1 (2013) and this historical data has already been provided to the ESO. For this reason, data is not available before 2013. Data can now be provided on an on-going basis.

#### **Smoothing**

The smoothing used under all the solutions is the same and is an exponential moving average.

- It entails applying an 87% or 0.87 weighting to the previous years' data in each asset class.
- Applying a 13% or 0.13 weighting to the new data calculated for that asset class.

This is done every year, to avoid sudden step changes. This has the effect of smoothing in the new methodology – rather than a step change to the new methodology in year 1, followed by smoothing subsequent years.

The same smoothing factor methodology is used across both all Proposals for CMP315 and CMP375 to provide continuity across both modifications. Whilst they are separate changes, there is a need to ensure there is standardisation and simplification of implementation.

<sup>&</sup>lt;sup>6</sup> Current methodology looks at cost of capital and debt but the RAV is an initial market value that is then refined by deducting for depreciation and inflating by CPIH



The justification for smoothing is:

- The costs which go into the EC are confidential and it is difficult for market participants to predict a future volatile EC/EF value. The sustained increase in the cost of labour and key commodities relevant to transmission infrastructure that took place around 2018/2019 were supra-inflationary in that they substantially exceeded general inflation. The increases were also unpredictable. Smoothing helps with this volatility whilst allowing the values to change in a graduated, stabilised manner to reflect any changing costs going forwards.
- As the cost reflective signal is intended to promote locational decisions that lead to
  efficient network investment and also efficient use or re-use of existing network, the
  cost of the existing network should be factored in too.
- Additionally from a cost reflectivity perspective, smoothing helps to prevent the cost
  of the network being distorted, should a relatively small number of unrepresentative
  costs happen to set the EC for a given asset class in a particular period, as the new
  calculations per year will only drive 13% of the value of the EC for that asset class.

The Workgroup discussed that there are 2 phases to the smoothing factor.

- 1) Implementation aimed at introducing the new Expansion Constant methodology so as not to "shock" the market by reducing the impact of a large step change
- 2) Transition following implementation, a period of time whereby the new methodology is incrementally ramped up to absorb the change.

In the first year of implementation, it is 10 years of project cost data that are taken account of in calculating the new datum to be weighted at 13% for each asset class. In the second and later years of implementation, under CMP315 and CMP375 Original Proposal, it is 1 years of new project cost data that are taken account of in calculating the new datum to be weighted at 13% for each asset class.

13% was chosen as the parameter for a number of reasons:

- it is the same duration as a transmission Price Control period.
- half of the value of the EC for a given asset class is driven by new data calculated over the previous 5 years, and half of the value of the EC for a given asset class is driven by data from prior to that timespan. This can be described as a 5 year "data half-life.

The Proposers of all the solutions consider that this choice creates a fair balance between cost-reflectivity and stability, noting the general concern to implementing the solution which would create an initial big step change in the EC value.

Under the baseline, 10 years historic data drives the value of the new EC per asset class that is calculated ahead of each Price Control, so each year's data has a one tenth approximate weighting showcasing why 13% weighting is appropriate. It could also be argued that the 5 year data half life is comparable with the pre-CMP353 baseline where 100% of the value of the expansion constant depended on data for the 10 years prior to the start of a price control.



For each asset class, the ESO will calculate a value using the most recent year's data from the TOs once a year. The ESO will then inflate the last year's £/MWkm figure for that class and weight in the new data at 13% and the old data at 87%. A summary of the calculation is:

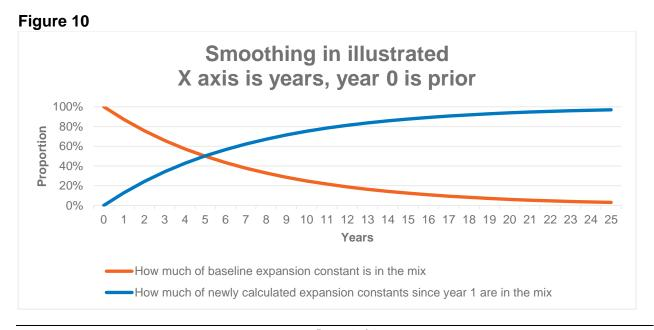
- In year 1, gather 10 years of historic data for the purpose of calculating the EC at first implementation, inflating all project data costs across that span, on a case-by-case basis, to the current year by Transmission Owner Price Index (TOPI) inflation.
  - so a project 10 years ago has 10 years' inflation added, and one from last year has 1 year's inflation added.
- After the first year of implementation, the calculation is, performed each year using only the last year's data (inflated up by one year), applying the "smoothing" factor to mitigate volatility.

Figure 9 can be found in Annex 13 and shows how the data is scaled and weighted through subsequent years. Further detail is available in the annex itself.

Figi	Figure 9																		
alpha	13%																		
	Current EC	2014 Data	2015 Data	2016 Data	2017 Data	2018 Data	2019 Data	2020 Data	2021 Data	2022 Data	2023 Data	2024 Data	2025 Data	2026 Data	2027 Data	2028 Data	2029 Data	2030 Data	Check
Year 1	87.0%	1.30%	1.30%	1.30%	1.30%	1.30%	1.30%	1.30%	1.30%	1.30%	1.30%								100.0%
Year 2	75.7%	1.1%	1.1%	1.1%	1.1%	1.1%	1.1%	1.1%	1.1%	1.1%	1.1%	13.0%							100.0%
Year 3	65.9%	1.0%	1.0%	1.0%	1.0%	1.0%	1.0%	1.0%	1.0%	1.0%	1.0%	11.3%	13.0%						100.0%
Year 4	57.3%	0.9%	0.9%	0.9%	0.9%	0.9%	0.9%	0.9%	0.9%	0.9%	0.9%	9.8%	11.3%	13.0%					100.0%
Year 5	49.8%	0.7%	0.7%	0.7%	0.7%	0.7%	0.7%	0.7%	0.7%	0.7%	0.7%	8.6%	9.8%	11.3%	13.0%				100.0%
Year 6	43.4%	0.6%	0.6%	0.6%	0.6%	0.6%	0.6%	0.6%	0.6%	0.6%	0.6%	7.4%	8.6%	9.8%	11.3%	13.0%			100.0%
Year 7	37.7%	0.6%	0.6%	0.6%	0.6%	0.6%	0.6%	0.6%	0.6%	0.6%	0.6%	6.5%	7.4%	8.6%	9.8%	11.3%	13.0%		100.0%
Year 8	32.8%	0.5%	0.5%	0.5%	0.5%	0.5%	0.5%	0.5%	0.5%	0.5%	0.5%	5.6%	6.5%	7.4%	8.6%	9.8%	11.3%	13.0%	100.0%

Whilst the Proposer of CMP375 originally favoured a smoothing factor of 20% (13% was seen as being potentially too slow-moving), upon reviewing the additional analysis they became convinced that due to the compound interest effect, 20% would have allowed the value to move too fast. Therefore, they aligned the smoothing % used in CMP375 Original Proposal with the CMP315 Original.

Figure 10 shows how the data is smoothed in over a number of years.





#### Smoothing factor analysis

Figure 11 and 12 show the difference between ECs that are smoothed and unsmoothed. The data sheet can be found in Annex 13. Note that there is no data for 2029 due to how the NOA data is formulated. Further detail on the analysis can be found within the annex itself.

For clarity, the volatility in the unsmoothed graph (figure 12) is a product of a new expansion constant being calculated each year based on a single years' data.

Figure 11

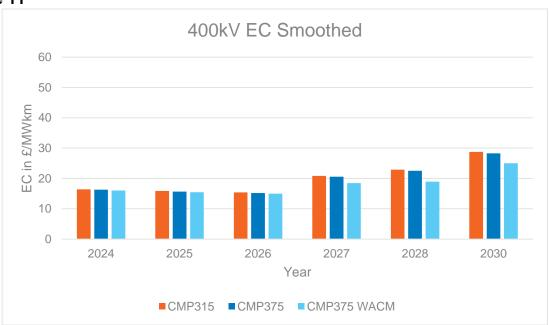


Figure 12

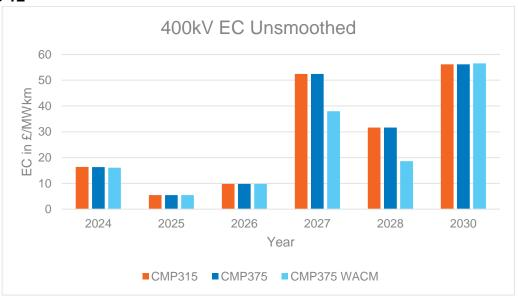
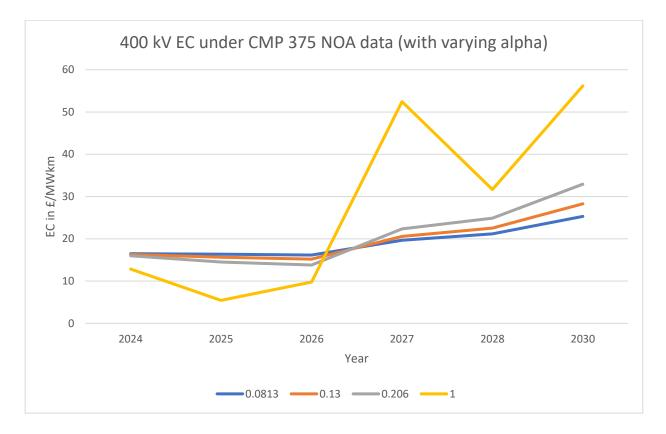




Figure 13



#### **Tariff Analysis**

Analysis was undertaken to understand the impact of the solutions on the tariffs. The analysis that ESO undertook is set out in Annex 9, and includes modelled effects on all parts of the demand TNUoS tariffs. This fulfils an aspect of the terms of reference; the floor on demand locational TNUoS tariffs at zero is included, as it is part of baseline and is not changed by these Proposals.

- In summary: The baseline is referred to as post-CMP353. Tariffs under CMP315, CMP375 and CMP375 WACM2 have been compared to the baseline (post-CMP353), and the results are shown in Annex 9.
- In addition, tariffs under the set of EC/EFs calculated by the ESO in 2020, prior to CMP353 being raised and approved, are also presented in Annex 9, known as pre-CMP353.

In terms of the differential of the north-south tariff:

- pre-CMP353 this would have the most extreme outcome as the calculation of ECs/EFs would be from only primary new build assets which tend to be comparatively more expensive than other works to expand capacity.
- 2. CMP315 there are 2 factors driving this being less extreme than option 1. The primary factor is that it takes account of circuit expansion by way of reconductoring and reinforcement which are cheaper ways of adding circuit capacity than primary new build (as above). The secondary factor is that account is taken of the marginal cost impact of non-circuit element build which adds to the gradient but does so to a lesser extent than the primary factor.



- 3. CMP375 Original Proposal similar to CMP315, but without the secondary factor and therefore exhibits a shallower slope than CMP315.
- 4. CMP375 WACM 2 basket of works gives a bigger weighting to reconductoring and reinforcements than the actual build data that is used in CMP375 therefore the gradient is less.
- 5. Post-CMP353 (baseline tariffs)- prevented the higher than inflation increases in labour and materials costs of 2018/19 feeding through to tariffs, and hence supressed the gradient and is therefore the least steep.

The floor preventing negative demand locational TNUoS tariffs at zero is included in the modelling, as it is part of baseline and is not changed by these proposals. As the slope, or north-south tariff polarity, is increased by these proposals (in the ranking order shown in the preceding paragraph), and as the floor causes the tariffs in North Scotland to be moved from a negative value to zero, the floor will have a greater effect for those options that exhibit the greatest north-south tariff polarity, and this shows up in the modelled tariff data.

#### For clarity the charts within Annex 9 cover:

- EFs\_AssetLifeSensitivity\_AlreadyCirculated sensitivity analysis showing variation (in %) on the calculated EC/EFs values, under different default values for asset remaining life (20, 30 and 40 years).
- 2. MinorUpdateEC\_EFs preliminary EC values for all asset types under CMP315 and CMP375 original proposals.
- 3. MinorUpdateTariffs\_CMP375\_315\_Pre353\_AssetLife Sensitivities preliminary TNUoS tariff results using the EC values under CMP315 and CMP375 Original Proposals, with and without smoothing-in. Also listed TNUoS tariffs under the baseline (post-CMP353). In addition, tariffs are also calculated using the original EC/EFs that ESO calculated prior to raising CMP353 (known as the pre-CMP353 version).
- 4. JuneTariffs\_CMP375\_315\_WACM\_Pre353 consolidated TNUoS tariff results using the EC values under CMP315, CMP375 Original Proposal and WACM2 after data sheet corrections. All the tariff results are not smoothed in. Also included preand post-CMP353 tariffs for comparison.
- 5. Sheet2\_June 2023TariffImpact\_SmoothedECs\_WGx TNUoS tariffs for 2023/24 under the proposed options (CMP315, CMP375 Original Proposal and WACM2
- Sheet3\_June 2023 EC Results \_ WG circulation- the ECs under CMP315, CMP375
   Original Proposal and WACM2) that underpin Sheet2 (see above) tariff calculation
   results.
- 5YrTariffsCMP315375WACM\_04Oct2023 5 year forecast of tariffs for CMP315, CMP375 Original Proposal and WACM2



#### **Workgroup consultation summary**

The Workgroup held their Workgroup Consultation between 14 April 2022 and 17 May 2022 and received 28 non-confidential responses and 1 confidential response. A summary of each of the non-confidential responses and the full non-confidential responses can be found in Annexes 6 and 7 respectively. In summary:

- Overall there was support for each of the Modifications (althoughCMP375 Original Proposals was felt to be more cost reflective as it looks at the incremental cost). There was also support for the approach proposed by LCP (which became CMP375 WACM1). This was because it appears to require less data and has more forward-looking, cost signal data. This also aligns with the period for which people are charged.
- On Implementation, some urged the need for a 1 April 2023 date with a sensitivity study of possible new tariffs at the earliest reasonable opportunity as unlikely to be approved for draft tariffs. There were others who suggested later implementation dates predominantly to not rush given the materiality and provide market with sufficient notice to understand and prepare.
  - 1 April 2025 was discussed at the 22 June 2023 Workgroup meeting due to the likelihood that Ofgem would run a 3month impact assessment (with consultation) once the FMR has been remitted to Ofgem following the CUSC Panel's vote.
- On data to be used to calculate the EC there was a mix of views as to whether to use
  historical or forward-looking data (using the Transmission Owners' Business Plan data)
  or indeed a mix of the two where there is a lack of forward-looking data.
- With regards to whether non-circuit build should be allocated to existing circuits rather than proxy circuits, there was a mix of views. Those who supported proxy circuits noted it was simpler and more cost reflective and those who supported existing circuits argued that the proxy circuit approach sharpens the locational signal disproportionately.

## Workgroup Alternatives

Throughout the Workgroup process two Alternative Requests were voted in as WACMs; WACM1 was subsequently withdrawn due to lack of data with WACM2 building on its core principles. For details on WACM1 discussion see 'Options discussed but not taken forward'.

A majority of the Workgroup (10 out of 17 votes) did believe this 2<sup>nd</sup> Alternative Request may better facilitate the CUSC Objectives than the CMP375 Original so this became CMP375 WACM2. The documentation is included in Annex 8.

WACM2 excluded the forward-looking component of CMP375 WACM1 and instead sought to extend the backwards looking component from the preceding 30 years in line with investment horizon of new build generation projects.

The TOs then indicated that data could not be provided further back than 10 years (which had already provided to inform the CMP315 and CMP375 Original solutions).

Given this, the proposer of WACM2 asked if they could use previous EC/EFs values and the associated kms they represent for "historical data" and mix them with new data



weighted by km. So for previous ECs/EFs it would be the entire network at each voltage level at the point in time those ECs/EFs were calculated. This would mean that the ESO would need to also process old EC data along with the new data calculated as a result of Original Proposals.

The challenge would be how these two datasets are joined up and the weighting is applied. Also, a TO Workgroup Member confirmed they have no specific historic project data directly underpinning the historic ECs. After further reflection, the proposer of WACM2 decided in the interest of not delaying the process any further and given the lack of data, they will not seek to pursue this further and instead build up to 30years as the principles are still valid on a forward-looking basis i.e. up to 30 years of historic data but noting that only 10 years of historic data is currently available.

Alternative Solution(s)	Details	Implementation Date
CMP375 WACM2	Weighting Methodology - Each EC or EF is calculated as a weighted average of cost data based on a set of expected works (a "basket of works"). The basket of expected works will be forward-looking and based on the future works set out in the TOs price control business plans for each voltage level and circuit type. There is also the introduction of MW km to weight the costs of reinforcements. When calculating the representative basket of works, it proposes to use km weightings as this data is already produced as part of TOs regulatory reporting.  Data - Up to 30 years of historic data (noting that only 10 years of historic data is available currently) and apply a 13% smoothing factor for all years to mitigate volatility. The calculation after year 1 is performed each year using last year's data bundled up with the previous 10 years.  Data is accumulated each year until there is 30years worth, after which it moves to a rolling 30years of data.	1 April 2025

In the view of the proposer of this alternative, this will ensure enough data is gathered to accurately calculate the long-term relative costs of works at different voltage levels and prevents small amounts of data skewing the EC. It is therefore arguably more cost reflective.

Some Workgroup Members argued the contrary view that costs further back in time than 10 years are not cost reflective and do not reflect the current cost of adding a MW to the NETS. Also, it is likely that the data further back than 10 years will not be directly comparable as data in previous Price Control periods has been aggregated by asset class and was calculated only on the basis of the cost of primary new build, not using the costs of any cheaper reinforcement or reconductoring projects.

WACM2 is a WACM to CMP375 and so does not use cost data for non-circuit elements such as quad boosters, switchgear or transformers.



#### Other Options discussed and not taken forward

#### Withdrawn WACM1

On 5 December 2022, the Workgroup voted on whether the proposed Request for Alternative should become a Workgroup Alternative CUSC Modification (WACM). A majority of the Workgroup (11 out of 13 votes) did believe this request for Alternative may better facilitate the CUSC Objectives than the CMP375 Original Proposal so this became CMP375 WACM1 and the documentation is included in Annex 8.

The following outlines the Workgroup discussion ahead of the Proposer withdrawing their support.

Alternative Solution(s)	Details
Alternative Solution(s)  CMP375 Proposed Alternative 1 - became  CMP375 WACM1 (subsequently withdrawn)	Weighting Methodology – MW km to weight the costs of reinforcements as per CMP375 Original. However, when calculating the representative basket of works, propose to use km weightings as this data is already produced as part of TOs regulatory reporting. If it were possible to obtain MW-km from the TOs in the same format, then would consider using these in future.  Data - Use forward looking data (where available) to calculate Expansion Constant. Use a mix of ESO's Network Options Assessment (NOA) works (those works which have been recommended to 'Proceed' or which have been specified as 'HND essential'*) for cost and volume data for planned works at 400kV for OHL and Cable works and data from TOs price control business plans to provides volumes of proposed works across all voltage levels and estimated costs of proposed works.  *Whether or not it is appropriate to include all works is not possible to judge without access to the data  Continues to use 10 years of historic data to calculate Expansion Factors. Proposes to use TOs Approved Business Plan data to
	Data - Use forward looking data (where available) to calc Expansion Constant. Use a mix of ESO's Network Option Assessment (NOA) works (those works which have been recommended to 'Proceed' or which have been specified essential'*) for cost and volume data for planned works a OHL and Cable works and data from TOs price control be plans to provides volumes of proposed works across all vand estimated costs of proposed works.  *Whether or not it is appropriate to include all works is not judge without access to the data  Continues to use 10 years of historic data to calculate Expansion.

The proposer of WACM1, argued that using forward-looking data better represented the cost of expansion to the NETS and increasing the number of data points would be beneficial. However, there were some concerns about how directly comparable historic data and forward-looking data would be especially as the forward-looking data is at a higher level and not split out as the historic data can be.

Also, the proposer of WACM1 only sought to include a subset of ESO's Network Options Assessment (NOA) works. Specifically those works which have been recommended to 'Proceed' or which have been specified as 'HND essential'. Other works were either too uncertain and/or too far out into the future. Using NOA7, the ESO Workgroup Member in their analysis included those projects with "Proceed" or "HND essential", which was 82 in total. They then removed options with any of the following;

- Works purely for voltage (MSCs and Reactors i.e. no MW capacity change)
- Power Flow Control Devices (i.e. no MW capacity change)



- Subsea links (circuit specific EF for these circuits)
- Works with optimal delivery date beyond 2033 (i.e. >10 years' time)
- Insufficient data available (e.g. no ratings provided)

This led to the removal of 33 projects. On the remaining 49 projects, the following assumptions were made:

- Where possible, used pre-fault ratings instead of post-fault (i.e. representing intact network).
- Where 'no change' was indicated, then current Transport & Tariff model values used.
  - o Where voltage upgrades occur, included in the new voltage.

Figure 14 below shows the output of this.

Figure 14

#### **NOA Data Summary**

Of the remaining 49 projects;

Work Type (count)	275kV	400kV
Cable	0	3
Circuit + substation	0	1
New substation	0	1
New substation + OHL	0	7
New substation + OHL + Cable	0	1
OHL	1	29
OHL + Cable	0	3
OHL + SGTs	0	2
OHL + Underground cable + Bay extension	0	1
Total	1	48

TO (count)	275kV	,	400kV	
NGET	0		37	
NGET & SPT		0		2
SPT	1		6	
SHETL		0		4
Total		1		48
	1	Average	T	otal
Rating (MW)		2590	126	5,930
OHL Length (km)		56	2,193	
Cable Length (km)		5.6	74	
Cost (£m)		165 8		.097
Cost change betwee	7	Count		

Cost change between NOA6 & NOA7 Count

N/A – New projects 13

± 5% 20

>5% reduction in costs 10

>5% increase in costs 6

nationalgridESO

With the principles agreed, the Workgroup confirmed, that they needed to see how the tariffs would be impacted by any of the solutions, to act as a sense check, before the Workgroup phase could be concluded. This tariff analysis is set out in Annex 9.

The analysis for CMP375 WACM1 showed an EC higher than that for the CMP315 or CMP375 Original Proposals and this was largely due to the limitations of the NOA data. These limitations were:

- There was no 132kV and limited 275kV projects and given the low numbers of projects, an expensive project could lead to a very high EC.
- NOA data does not appear to exclude civils and planning costs, which should be
  excluded as otherwise it upwardly distorts the EC for the CMP375 WACM1. This is
  because the NOA data is an early cost indication, which appear to include
  contingency, and will be refined later.



The proposer of WACM1 proposed that, if the data excluding civils and planning costs is not available, a percentage cut could be applied based on historic civils and planning costs based on a public data source of how much of a Transmission project is comprised of these. However, no such public data source seems to exist and after further reflection that the NOA data in aggregate is not cost reflective as they are high level budget costs not presented consistently with usual EC cost input, the proposer of WACM1 decided not to proceed further with WACM1. No Workgroup Members wished to become the new proposer of WACM1 either.

#### Lane Clark and Peacock's (LCP) analysis

Ahead of the Workgroup Consultation, to show what the EC and EF values could look like, LCP (commissioned by one Workgroup Member) presented their analysis using project costs included from Scottish Power Energy Networks' RIIO-T2 published Business Plan. This analysis, which is described in detail in Annex 4, shows how EFs can be calculated using data from TOs RIIO-T2 Business Plans and published surveys of new build circuits. The methodology uses cost estimates from planned reinforcements over the next Price Control period, along with details of the planned works.

Note that this analysis was used for development of CMP375 WACM1, which was not progressed.

Some TOs expressed reservations about their ability to share this data as, in their opinion, this is commercially sensitive and in any case should only be provided to the ESO via a STC request. Some Workgroup members have also approached Ofgem, who have the ability under the Transmission Licence to request such data; however there is no route for Ofgem to disseminate any further. Some Workgroup members asked the ESO for support in resolving this issue and whether or not they could engage with LCP directly to use data obtained by the ESO to progress this solution (only sharing the outcomes with wider industry). The ESO Workgroup Member did not believe they could use LCP as this could leave them open to legal challenge and believed any consultancy support would provide more consumer value to the TNUoS Taskforces rather than this modification in isolation.

This analysis demonstrates that it is possible to calculate an EC and a new set of and EFs based on existing data sets which capture most of the reinforcement types required.

Using this data, LCP has developed a methodology for calculating the cost in £/MWkm terms for most of the reinforcement types covered, including circuit reinforcement and replacement, new non-circuit build and non-circuit reinforcement. This data is sourced from the RIIO-T2 engineering justification papers. Within this work, LCP have developed a methodology for calculating the MWkm contribution of non-circuit build based on the average network capacity enabled by the reinforcement.

To calculate ECs per asset class using these reinforcement costs, LCP have calculated the volume-weighted average cost of reinforcement using the volumes of each type of reinforcement planned for the upcoming price control period. This data is sourced from the RIIO-T2 Business Plan Data Tables.



EFs are no longer calculated relative to the EC under the baseline EC. The EC is the cost of new build 400kV Overhead Line (OHL). Instead, there is now an EC per asset class.

The table below (figure 14) shows example EFs if all reinforcement types were included, based on the data made available by Scottish Power Energy Networks. Additional data from other TOs would enhance this analysis and may produce different EFs, particularly in cases where they are set by one or two reinforcement projects. To do this, some Workgroup Members asked the other TOs to consider passing information from their business plans directly to the ESO solely for the purpose of updating this analysis, however this issue has not been progressed, as explained in the previous section.

WACM2 does require that the TOs give business plan data, and annual updates to the ESO, insofar as they give circuit length data for new build vs for reinforcements and reconductoring, by asset class. No other aspect of them is relevant for WACM2's "basket of works" concept.

Figure 15

	New approa	ch	Current approach				
Voltage	OHL expansion factor	Cable expansion factor	OHL of	expansion	Cable expansion factor		
400kV	0.47	5	.75	1.00		10.20	
275kV	0.81	3	.31	1.20		11.45	
132kV	1,29	5	.05	2.87		22.58	

Set EC at start of each Price Control but with smoothing (rolling average of most recent 3 Price Controls' raw values to incorporate some historic data too) - index linked

The Workgroup Member who presented this suggested that 3 Price Controls strikes the balance between volatility and keeping a historic element of data. However, this was not pursued further as the same Workgroup Member was concerned with the amount of double counting of some years' investments which occurs.

For instance, with 10-year historic data being used and a 6-year long Price Control there is a 4-year overlap between the raw values for adjacent Price Control periods. This means that for the 22 years that are used in the averaging over 3 Price Controls, 8 of them will be double counted, or around 36%, whereas 64% will only count once. The solution to this would be to use 6 years of historic data rather than 10 years. However, this then causes implications for implementation, which will occur half- way through a Price Control, when Ofgem may opt for different Price Control lengths.

It was also noted that the smoothing approach for the averaging of the EC as developed by the CMP315 and CMP375 Original Proposals also reflected the intent of their proposal.

#### Recital 63 of the EU Renewable Directive

One of the terms of reference asks the Workgroup to discuss Recital 63 of the EU Renewable Directive <a href="https://energy.ec.europa.eu/topics/renewable-energy/renewable-ener



<u>energy-directive-targets-and-rules/renewable-energy-directive\_en</u> and consider if it has relevance. This directive was most recently updated in 2018.

https://lexparency.org/eu/32018L2001/PRE/ Recital 63 says "When favouring the development of the market for energy from renewable sources, it is necessary to take into account the positive impact on regional and local development opportunities, export prospects, social cohesion and employment opportunities, in particular as concerns SMEs and independent energy producers, including renewables self-consumers and renewable energy communities."

The Workgroup looked at this and whilst it is no longer explicitly recited in the relevant UK Statutory Instrument, it does remain in force. The content of the recital is outside the scope of what a CUSC Workgroup are empowered to review and change.

The Workgroup concluded that it is no longer relevant with regards to these modifications.

#### Interactions

#### STC

As the EC is calculated using data provided from the TOs/ Offshore TOs to the ESO for the purposes of charge setting, there will need to be changes to the STCPs to reflect the data requirements. The draft STCP Modification, PM0124, was presented at October 2022 Panel and will be formally raised at the STC Panel once the CMP315/CMP375 solutions have been fully developed.

The new project by project cost approach means that some content in the baseline CUSC and accompanying <u>STCP 14-1</u>, requiring processing by the TO of the data which is under baseline on an average basis per asset class, will be removed. The project costs are no longer adjusted for canal, railway crossings etc (see footnotes to the 2 parts of existing STCP 14-1 appendix C). This was proposed by the ESO for all three variants and discussed and agreed at the Workgroup.

#### **Competitively Appointed Transmission Owner (CATO)**

STCP 14-1 refers to three named onshore TOs. The ESO Workgroup Member explained that it cannot be immediately altered to add "CATO" to that list of three, as CATO is not yet defined in the main STC. Once CATO is defined in the main STC, if CMP315 or CMP375 are approved, the plan is to add CATO to the list of named TOs. The fact that the project costs are given as they are with no data adjustments to remove canal, railway crossings etc, makes it easy for CATOs to do this. CATOs will be added later on to the STCP via a simple change. This has been outlined at the STC Panel (as in the above section) and will need updating once a decision on these modifications has been reached.

#### **TNUoS Taskforce**

CMP315 or CMP375 are not within the scope of the TNUoS Taskforce. However, the solutions for CMP315 or CMP375 represent an important building block.



#### Other Modifications

In their decision for CMP325, Ofgem noted their expectation of the ESO to revisit the issue of rezoning alongside the development of any further change to the EC<sup>7</sup>. CMP419 has been raised as the CMP315 and CMP375 solutions were finalised.

#### **Electricity Balancing Regulation**

This modification has no interactions with EBR Article 18 Terms and Conditions.

#### Legal text

See Annex 10

## What is the impact of this change?

#### Users who pay TNUoS charges

High EC values create a sharp locational signal and makes TNUoS charges higher in more expensive zones and lower in cheaper zones. Low EC values do the opposite.

Differences in revenue recovered due to the changing locational signal will cause changes to the value to be recovered through the Transmission Demand Residual (TDR) so the total value of TNUoS collected by the ESO is unchanged.

#### **ESO**

There will be changes to the T&T model inputs and ESO would need updated processes to include the additional data items in the EC calculation.

#### **Transmission Owners and Offshore Transmission Owners**

If this change is implemented, TOs will need to provide additional data to the ESO, potentially including additional data as part of their Business Plans.

This modification will not affect the overall cost recovery by the ESO on behalf of the TOs.

#### **Consumers**

The impact on consumers is shown in the tariff analysis in Annex 9. Note that both non-half hourly and half hourly consumers will, due to the operation of the floor, be unaffected as regards their demand locational charge element across zones 1 to 7, where the floor is in force under both baseline tariffs. The same is true if these Modifications are approved.

It can also be said that the overall impact on total demand-side TNUoS is non-existent. Since there is a floor blocking benefits to demand TNUoS in the north and yet higher tariffs in the south, this means that more revenue will be collected and there will be an

<sup>&</sup>lt;sup>7</sup> From Ofgem's decision letter of 11 November 2020 "Given the significant interaction between this modification and CMP353, and any future reform to the expansion constant methodology, we would expect NGESO to revisit the issue of rezoning alongside the development of any future change to the expansion constant"



impact on the TDR banded charge recovery charges. The regional deltas on demand TNUoS overall need to take account of the locational and TDR charge bands in entirety, taken together.

There should be more stability for suppliers so there should be a reduced risk premia that flows through to consumers as well.

## **Proposer's assessment against Code Objectives**

## Proposers view of CMP315 and CMP375 Original against the CUSC Code Objectives

Proposer's assessment against CUSC Charging Objectives - CMP315		
Relevant Objective	Identified impact	
(a) That compliance with the use of system charging methodology facilitates effective competition in the generation and supply of electricity and (so far as is consistent therewith) facilitates competition in the sale, distribution and purchase of electricity;	Positive More cost reflective charging helps facilitate a level playing field for competition.	
(b) That compliance with the use of system charging methodology results in charges which reflect, as far as is reasonably practicable, the costs (excluding any payments between transmission licensees which are made under and accordance with the STC) incurred by transmission licensees in their transmission businesses and which are compatible with standard licence condition C26 requirements of a connect and manage connection);	Positive The purpose of this modification proposal is to refine the expansion constant so that it reflects the costs of all the assets used to construct the transmission system (rather than simply an idealised overhead line). This will improve the cost reflectivity of the locational element of the TNUoS charge allowing more cost reflective charging.	
(c) That, so far as is consistent with sub-paragraphs (a) and (b), the use of system charging methodology, as far as is reasonably practicable, properly takes account of the developments in transmission licensees' transmission businesses;	Positive  More cost reflective charging provides a better match between allowed regulated revenues and actual costs so more properly takes account of developments to the transmission licences' business (c)	
(d) Compliance with the Electricity Regulation and any relevant legally binding decision of the European Commission and/or the Agency *; and	Positive Improving the cost reflectivity of charging also matches the objectives in Special Condition C10.	



(e) Promoting efficiency in the implementation and administration	Neutral
of the system charging methodology.	

\*The Electricity Regulation referred to in objective (d) is Regulation (EU) 2019/943 of the European Parliament and of the Council of 5 June 2019 on the internal market for electricity (recast) as it has effect immediately before IP completion day as read with the modifications set out in the SI 2020/1006

Relevant Objective	Identified impact
(a) That compliance with the use of system charging methodology facilitates effective competition in the generation and supply of electricity and (so far as is consistent therewith) facilitates competition in the sale, distribution and purchase of electricity;	Positive Clarity in the development of the EC and its likely direction of travel will provide more certainty to Users of their costs in future years.
(b) That compliance with the use of system charging methodology results in charges which reflect, as far as is reasonably practicable, the costs (excluding any payments between transmission licensees which are made under and accordance with the STC) incurred by transmission licensees in their transmission businesses and which are compatible with standard licence condition C26 requirements of a connect and manage connection);	Positive Amending the EC will allow the charging methodology to better account for developments in the costs of the transmission system.
(c) That, so far as is consistent with sub-paragraphs (a) and (b), the use of system charging methodology, as far as is reasonably practicable, properly takes account of the developments in transmission licensees' transmission businesses;	Positive Amending the EC will allow the charging methodology to better account for developments in the costs of the transmission system.
(d) Compliance with the Electricity Regulation and any relevant legally binding decision of the European Commission and/or the Agency *; and	Neutral
(e) Promoting efficiency in the implementation and administration of the system charging methodology.	Positive This modification will remove the temporary EC methodology and implement an enduring solution.

\*The Electricity Regulation referred to in objective (d) is Regulation (EU) 2019/943 of the European Parliament and of the Council of 5 June 2019 on the internal market for electricity (recast) as it has effect immediately before IP completion day as read with the modifications set out in the SI 2020/1006



#### Workgroup vote

The Workgroup met on 16 August 2023 to carry out their Workgroup Vote for CMP315 and CMP375. 16 Workgroup Members voted, and the full Workgroup vote can be found in Annex 12.

#### The Applicable CUSC charging objectives are:

- a) That compliance with the use of system charging methodology facilitates effective competition in the generation and supply of electricity and (so far as is consistent therewith) facilitates competition in the sale, distribution and purchase of electricity;
- b) That compliance with the use of system charging methodology results in charges which reflect, as far as is reasonably practicable, the costs (excluding any payments between transmission licensees which are made under and accordance with the STC) incurred by transmission licensees in their transmission businesses and which are compatible with standard licence condition C26 requirements of a connect and manage connection);
- That, so far as is consistent with sub-paragraphs (a) and (b), the use of system charging methodology, as far as is reasonably practicable, properly takes account of the developments in transmission licensees' transmission businesses;
- d) Compliance with the Electricity Regulation and any relevant legally binding decision of the European Commission and/or the Agency \*; and
- e) To promote efficiency in the implementation and administration of the system charging methodology

\*The Electricity Regulation referred to in objective (d) is Regulation (EU) 2019/943 of the European Parliament and of the Council of 5 June 2019 on the internal market for electricity (recast) as it has effect immediately before IP completion day as read with the modifications set out in the SI 2020/1006

#### **CMP315**

The Workgroup concluded by majority that the Original better facilitated the Applicable Objectives than the Baseline.

Option	Number of voters that voted this option as better than the Baseline
Original	8

#### **Best Option - CMP315**

Workgroup Member Company BEST Option? Which objective(s) does the change better facilitate?

Workgroup Member	Company	BEST Option?	Which objective(s) does the change better facilitate?
Alan Currie	Ventient Energy	Baseline	
Damian Clough	SSE Generation Ltd.	Baseline	
Grace March	Sembcorp	CMP315	a, b, c
Graz Macdonald	Waters Wye	CMP315	a, b, c
Joshua Logan	Drax	CMP315	b
Claire Hynes	RWE Supply & Trading GmbH	CMP315	a, b, c, e



Richard Woodward	NGET	Baseline	
Michelle Macdonald Sandison	SSENT	Baseline	
Nicolas Lescal	Ocean Winds	Baseline	
Nick Sillito	Peak Gen	CMP315	a, b, c
Paul Mott	ESO	CMP315	a, b, c, e
Robert Longden	Cornwall Energy	CMP315	a, b, c
Ryan Ward	Scottish Power Renewables (UK) Limited	Baseline	
Simon Lord	Engie	Baseline	
Tom Steward	RWE Renewables	CMP315	a, b, c
Tony Dicicco	Inch Cape Offshore Ltd	Baseline	

#### **CMP375**

The Workgroup concluded by majority that the Original and WACM2 better facilitated the Applicable Objectives than the Baseline.

Option	Number of voters that voted this option as better than the Baseline
Original	14
WACM2	9

### **Best Option - CMP375**

Workgroup Member	Company	BEST Option?	Which objective(s) does the change better facilitate?
Alan Currie	Ventient Energy	CMP375 WACM2	a, b, c
Damian Clough	SSE Generation Ltd.	CMP375 WACM2	a, b, c
Grace March	Sembcorp	CMP375 Original	a, b, c
Graz Macdonald	Waters Wye	CMP375 Original	a, b, c
Joshua Logan	Drax	CMP375 Original	b
Claire Hynes	RWE Supply & Trading GmbH	CMP375 Original	b
Richard Woodward	NGET	Baseline	
Michelle Macdonald Sandison	SSENT	Baseline	
Nicolas Lescal	Ocean Winds	CMP375 WACM2	a, b, c
Nick Sillito	Peak Gen	CMP375 Original	a, b, c
Paul Mott	ESO	CMP375 Original	a, b, c, e
Robert Longden	Cornwall Energy	CMP375 Original	a, b, c
Ryan Ward	Scottish Power Renewables (UK) Limited	CMP375 WACM2	a, b, c
Simon Lord	Engie	CMP375 Original	b, c
Tom Steward	RWE Renewables	CMP375 Original	a, b, c, e
Tony Dicicco	Inch Cape Offshore Ltd	CMP375 WACM2	a, b, c



## Best Option - CMP315 and CMP375

Workgroup Member	Company	BEST Option?	Which objective(s) does the change better facilitate?
Alan Currie	Ventient Energy	CMP375 WACM2	a, b, c
Damian Clough	SSE Generation Ltd.	CMP375 WACM2	a, b, c
Grace March	Sembcorp	CMP315	a, b, c
Graz Macdonald	Waters Wye	CMP315	a, b, c
Joshua Logan	Drax	CMP375 Original	b
Claire Hynes	RWE Supply & Trading GmbH	CMP315	a, b, c
Richard Woodward	NGET	Baseline	
Michelle Macdonald Sandison	SSENT	Baseline	
Nicolas Lescal	Ocean Winds	CMP375 WACM2	a, b, c
Nick Sillito	Peak Gen	CMP315	a, b, c
Paul Mott	ESO	CMP375 Original	a, b, c, e
Robert Longden	Cornwall Energy	CMP315	a, b, c
Ryan Ward	Scottish Power Renewables (UK) Limited	CMP375 WACM2	a, b, c
Simon Lord	Engie	CMP375 Original	b, c
Tom Steward	RWE Renewables	CMP315	a, b, c
Tony Dicicco	Inch Cape Offshore Ltd	CMP375 WACM2	a, b, c

Option	Number of votes for Best Option
CMP315	6
CMP375 Original	3
CMP375 WACM2	5
Baseline	2

## **Code Administrator Consultation Summary**

The Code Administrator Consultation was issued on the 09 November 2023 closed on 15 December 2023 and received 17 responses. A summary of the responses can be found in the table below, and the full responses and detailed summary can be found in Annex 16.

Code Administrator Consultation summary		
Question		
Please provide your assessment for the proposed CMP315 solution against the Applicable Objectives?	<ul> <li>6 of the 17 respondents felt that CMP315 better facilitated one or more of the CUSC Applicable Objectives, of these:</li> <li>6 stated that CMP315 better facilitated Applicable Objective b</li> <li>5 stated that CMP315 better facilitated Applicable Objective a</li> </ul>	



	<ul> <li>4 stated that CMP315 better facilitated Applicable Objective c</li> <li>4 stated that CMP315 better facilitated Applicable Objective e</li> </ul>
Please provide your assessment for the proposed CMP375 solutions against the Applicable Objectives?	<ul> <li>9 of the 17 respondents felt that CMP375 Original better facilitated one or more of the CUSC Applicable Objectives, of these:</li> <li>9 stated that CMP375 Original better facilitated Applicable Objective b</li> <li>8 stated that CMP375 Original better facilitated Applicable Objective a</li> <li>7 stated that CMP375 Original better facilitated Applicable Objective c</li> <li>4 stated that CMP375 Original better facilitated Applicable Objective e</li> <li>6 of the 17 respondents felt that CMP375 WACM2 better facilitated one or more of the CUSC Applicable Objectives, of these:</li> <li>4 stated that CMP375 WACM2 better facilitated Applicable Objective b</li> <li>4 stated that CMP375 WACM2 better facilitated Applicable Objective a</li> <li>4 stated that CMP375 WACM2 better facilitated Applicable Objective c</li> <li>2 stated that CMP375 WACM2 better facilitated Applicable Objective c</li> <li>2 stated that CMP375 WACM2 better facilitated Applicable Objective e</li> </ul>
Do you have a preferred proposed solution?	<ul> <li>8 respondents stated that the Baseline was their preference</li> <li>4 respondents stated that CMP375 Original was their preferred proposed solution</li> <li>3 respondents stated that CMP315 Original was their preferred proposed solution</li> <li>2 respondents stated that CMP375 WACM2 was their preferred proposed solution</li> </ul>
Do you support the proposed implementation approach?	9 of the 17 respondents supported the implementation approach.  Some of the concerns raised by those who did not support it included; the proposals use of historic data not taking changes in technology/ ways of working into account; believing that the proposals would each lead to a significant material widening of the north/south price differential for TNUoS; and that the proposals had not taken into account the data requirements on TOs.



Do you have any other comments?	Several respondents requested that any decisions in favour of CMP315 or the CMP375 solutions to include explanations of how this is in line with licensed net zero obligations.  Several respondents commented on the lack of availability and transparency of data which they felt hindered the progress of the modifications					
Legal text issues raised	in the consultation					
No legal text issues were	No legal text issues were raised by the respondents.					

## **Panel Recommendation Vote**

The Panel will meet on the 26 January 2024 to carry out their recommendation vote. They will assess whether a change should be made to the CUSC by assessing the proposed change and any alternatives against the Applicable Objectives.

CMP315 Vote 1: Does the Original facilitate the objectives better than the Baseline?

Panel Member: Andrew Enzor

	Better facilitates AO (a)?	Better facilitates AO (b)?	Better facilitates AO (c)?	Better facilitates AO (d)?	Better facilitates AO (e)?	Overall (Y/N)
Original						
Voting Sta	atement					

#### Panel Member: Andy Pace

	Better facilitates AO (a)?	Better facilitates AO (b)?	Better facilitates AO (c)?	Better facilitates AO (d)?	Better facilitates AO (e)?	Overall (Y/N)
Original						
Voting St	atement					

#### Panel Member: Binoy Dharsi

	Better facilitates AO (a)?	Better facilitates AO (b)?	Better facilitates AO (c)?	Better facilitates AO (d)?	Better facilitates AO (e)?	Overall (Y/N)
Original						
Voting Sta	atement					

Panel Member: Claire Huxley



	Better	Better	Better	Better	Better	Overall
	facilitates	facilitates	facilitates	facilitates AO	facilitates	(Y/N)
	AO (a)?	AO (b)?	AO (c)?	(d)?	AO (e)?	
Original						
Voting Sta	atement					

## Panel Member: Garth Graham

	Better facilitates AO (a)?	Better facilitates AO (b)?	Better facilitates AO (c)?	Better facilitates AO (d)?	Better facilitates AO (e)?	Overall (Y/N)
Original						
Voting Sta	atement					

## Panel Member: Joe Colebrook

	Better facilitates AO (a)?	Better facilitates AO (b)?	Better facilitates AO (c)?	Better facilitates AO (d)?	Better facilitates AO (e)?	Overall (Y/N)
Original						
Voting Sta	atement					

## Panel Member: Joseph Dunn

	Better facilitates AO (a)?	Better facilitates AO (b)?	Better facilitates AO (c)?	Better facilitates AO (d)?	Better facilitates AO (e)?	Overall (Y/N)
Original						
Voting Sta	atement					

## Panel Member: Kyran Hanks

	Better facilitates AO (a)?	Better facilitates AO (b)?	Better facilitates AO (c)?	Better facilitates AO (d)?	Better facilitates AO (e)?	Overall (Y/N)
Original						
Voting Sta	atement					

#### Panel Member: Paul Jones

	Better facilitates AO (a)?	Better facilitates AO (b)?	Better facilitates AO (c)?	Better facilitates AO (d)?	Better facilitates AO (e)?	Overall (Y/N)
Original						
Voting Sta	atement					



#### CMP315 Vote 2 - Which option is the best?

Panel Member	Best Option	Which objectives does this option better facilitate? (If baseline not applicable).
Andrew Enzor		
Andy Pace		
Binoy Dharsi		
Claire Huxley		
Joe Colebrook		
Joseph Dunn		
Kyran Hanks		
Paul Jones		

**CMP375 Vote 1:** Does the Original or WACM2 facilitate the objectives better than the Baseline?

Panel Member: Andrew Enzor

	Better facilitates AO (a)?	Better facilitates AO (b)?	Better facilitates AO (c)?	Better facilitates AO (d)?	Better facilitates AO (e)?	Overall (Y/N)
Original						
WACM2						
Voting Sta	tement					

## Panel Member: Andy Pace

	Better facilitates AO (a)?	Better facilitates AO (b)?	Better facilitates AO (c)?	Better facilitates AO (d)?	Better facilitates AO (e)?	Overall (Y/N)	
Original							
WACM2							
Voting Statement							
					<u> </u>		

## Panel Member: Binoy Dharsi

	Better facilitates AO (a)?	Better facilitates AO (b)?	Better facilitates AO (c)?	Better facilitates AO (d)?	Better facilitates AO (e)?	Overall (Y/N)
Original						
WACM2						
Voting Statement						

## Panel Member: Claire Huxley

	Better facilitates AO (a)?	Better facilitates AO (b)?	Better facilitates AO (c)?	Better facilitates AO (d)?	Better facilitates AO (e)?	Overall (Y/N)		
Original								
WACM2								
Voting Statement								

#### Panel Member: Garth Graham

	Better facilitates AO (a)?	Better facilitates AO (b)?	Better facilitates AO (c)?	Better facilitates AO (d)?	Better facilitates AO (e)?	Overall (Y/N)		
Original								
WACM2								
Voting Statement								

#### Panel Member: Joe Colebrook

	Better facilitates AO (a)?	Better facilitates AO (b)?	Better facilitates AO (c)?	Better facilitates AO (d)?	Better facilitates AO (e)?	Overall (Y/N)	
Original							
WACM2							
Voting Statement							
		<u> </u>					

## Panel Member: Joseph Dunn

	Better facilitates AO (a)?	Better facilitates AO (b)?	Better facilitates AO (c)?	Better facilitates AO (d)?	Better facilitates AO (e)?	Overall (Y/N)		
Original								
WACM2								
Voting Statement								

## Panel Member: Kyran Hanks

Better	Better	Better	Better	Better	Overall
facilitates	facilitates	facilitates	facilitates AO	facilitates	(Y/N)
AO (a)?	AO (b)?	AO (c)?	(d)?	AO (e)?	



Original							
WACM2							
Voting Statement							

#### Panel Member: Paul Jones

	Better facilitates AO (a)?	Better facilitates AO (b)?	Better facilitates AO (c)?	Better facilitates AO (d)?	Better facilitates AO (e)?	Overall (Y/N)		
Original								
WACM2								
Voting Statement								

## CMP375 Vote 2 – Which option is the best?

Panel Member	Best Option?	Which objectives does this option better facilitate? (If baseline not applicable).
Andrew Enzor		
Andy Pace		
Binoy Dharsi		
Claire Huxley		
Joe Colebrook		
Joseph Dunn		
Kyran Hanks		
Paul Jones		

## **Best Option – CMP315 and CMP375**

Panel Member	Best Option
Andrew Enzor	
Andy Pace	
Binoy Dharsi	
Claire Huxley	
Joe Colebrook	
Joseph Dunn	
Kyran Hanks	
Paul Jones	

## **Panel conclusion**

Panel will meet on 26 January 2024 to carry out their recommendation vote.



## When will this change take place?

#### Implementation date

01 April 2025

#### Date decision required by

Aligned to the implementation of CMP292, this is needed in time for final TNUoS tariffs for 2025/2026 to be published, then a decision on both the CUSC and STCP Modifications would be needed by the date stated in STCP14-1 as there would need to be sufficient time for TOs to provide the data to ESO and ESO to update the T&T model and run the draft TNUoS tariffs.

Therefore, given current proposed timeline and the likelihood of an impact assessment being run before any decision is made, a 01 April 2025 Implementation Date would seem most appropriate.

Note that only one of CMP315 or CMP375 modifications can be approved by Ofgem.

#### Implementation approach

Minimal changes have been made to the methodology, data and systems. Changes have been made to the data that TOs to provide to the ESO.

Interactions			
□Grid Code □European Network Codes	□BSC □ EBR Article 18 T&Cs <sup>8</sup>	⊠STC (PM0124) □Other modifications	□SQSS □Other

## Acronyms, key terms and reference material

Acronym / key term	Meaning
£/MW/km	Pounds Mega Watt per kilometre
BSC	Balancing and Settlement Code
BSUoS	Balancing Services Use of System
CATO	Competitively Appointed Transmission Owner
CMP	CUSC Modification Proposal
CPI	Consumers Price Index
CUSC	Connection and Use of System Code
DCLF	Direct Current Load Flow
DNOs	Distribution Network Operators
EBR	Electricity Balancing Guideline
EC	Expansion Constant
EF	Expansion Factors
ESO	Electricity System Operator
EU	European Union
HH	Half-Hourly
ICRP	Incremental Cost-Related Pricing
kV	Kila Volts

<sup>8</sup> If the modification has an impact on Article 18 T&Cs, it will need to follow the process set out in Article 18 of the Electricity Balancing Regulation (EBR – EU Regulation 2017/2195) – the main aspect of this is that the modification will need to be consulted on for 1 month in the Code Administrator Consultation phase.
N.B. This will also satisfy the requirements of the NCER process.



LRMC	Long Run Marginal Cost
MAR	Maximum Allowed Revenue
MW	Megawatt
MWkm	Mega Watt Kilometres
NETS	National Electricity Transmission System
NHH	Non Half-Hourly
NOA	Network Options Assessment
OHL	Overhead Line
RAV	Regulated Asset Value
RIIO	Revenue=Incentives+Innovation+Outputs
SQSS	Security and Quality of Supply Standards
SRMC	Short Run Marginal Cost
STC	System Operator Transmission Owner Code
STCP	System Operator Transmission Owner Code Procedure
T&T	Transport and Tariff
T&Cs	Terms and Conditions
TDR	Transmission Demand Residual
TNUoS	Transmission Network Use of System
TO	Transmission Owner
TOPI	Transmission Owner Price Index
TPCR	Transmission Price Control Review
TSO	Transmission System Operator

#### Reference material

None

## Annexes

Annex	Information
Annex 1	CMP315 and CMP375 Proposal forms
Annex 2	CMP315 and CMP375 Terms of reference
Annex 3	CMP315 Proposer's view of how Expansion Constant value
	should be represented in the Transport and Tariff Model
Annex 4	CMP315 Proposer's view of how substations should be calculated
Annex 5	Lane Clark and Peacock's (LCP) analysis
Annex 6	Summary of Workgroup Consultation Responses
Annex 7	Workgroup Consultation Responses
Annex 8	CMP375 Workgroup Alternative CUSC Modifications
Annex 9	Tariff and Sensitivity Analysis
Annex 10	Legal Text
Annex 11	Worked examples of how calculations will work
Annex 12	Alternative and Workgroup Vote
Annex 13	Smoothing and Weighting Analysis
Annex 14	Workgroup Attendance Log
Annex 15	CMP315 and CMP375 Workgroup Report
Annex 16	Code Administrator Consultation Responses and Summary