STCP 04-1 Issue 004 Real Time Data Change Management

STC	Procedure	Document	Authorisation
0.0	1 1000aano	Dogamon	/ autonouton

Party	Name of Party	Signature	Date
National Grid Electricity Transmission plc			
SP Transmission Ltd			
Scottish Hydro-Electric Transmission Ltd			
Offshore Transmission Owners			

Deleted: 3 Deleted: 25/10/2005 Deleted: 23 Deleted: 04 Deleted: 3

Formatted: Font: Not Italic

Deleted: Company

Deleted: 3 Deleted: 25/10/2005 Deleted: 23 Deleted: 04

STC Procedure Change Control History

Issue 001	21/12/2004	BETTA Go-Live Version
Issue 002	20/04/2005	Issue 002 incorporating STCPAP004
Issue 003	25/10/2005	Issue 003 incorporating PA034 & PA037
Issue 004	23/04/2010	Issue 004 incorporating changes for Offshore Transmission

1 Introduction

1.1 Scope

- 1.1.1 It is essential that all changes to real time data that involve modification to SCADA databases or displays are reported to, and co-ordinated with any affected Party. Affected Parties must be notified of changes in sufficient time to permit discussions to manage change effectively.
- 1.1.2 This document applies to NGET and the TO for real time data changes brought about by events such as:
 - new Plant and/or Apparatus connected to the National Electricity Transmission System;
 - Plant and/or Apparatus reconnected to the National Electricity Transmission System;
 - Plant and/or Apparatus disconnected from the National Electricity Transmission System;
 - changes to Protection Apparatus or control equipment;
 - changes to numbering or nomenclature of existing Plant and/or Apparatus;
 - temporary changes made to the National Electricity Transmission System;
 - emergency changes to the National Electricity Transmission System;
 - User's System changes; and
 - any other changes

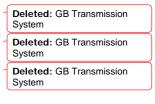
that require modification to the NGET and TO SCADA database displays.

- 1.1.3 This procedure applies to NGET and each TO.
- 1.1.4 For the purposes of this document, TOs are:
 - SPT;
 - SHETL and
 - All Offshore Transmission Licence holders as appointed by OFGEM

In the event that specific conditions or exceptions are made in the document relating to an Onshore TO or Offshore TO these will be prefixed appropriately

- 1.1.5 At NGET sites that connect with TO sites, certain real time data is provided to the TO+ via local Data Transmission equipment that is owned and maintained by the TO. Any changes that may affect this data are subject to the provisions of this document.
- 1.1.6 TO TO data change management is outside the scope of this document. It is anticipated that a similar procedure shall be followed.
- 1.1.7 The procedure for the management of <u>NGET TO</u> Datalinks is detailed in STCP 4-2 (Real Time Datalink Management) and is outside the scope of this document.

{	Deleted: ,
$\left(\right)$	Deleted: (s)
ſ	Deleted: sufficient



Deleted: GB Transmission System Deleted: GB Transmission System

Deleted: and

Formatted: Indent: Left: 1.27 cm, Tabs: 1.9 cm, List tab + Not at 0.63 cm
Formatted: Bullets and Numbering
Formatted: Indent: Left: 1.27 cm
Deleted: ¶
Formatted: Bullets and Numbering
Deleted: SPT
Deleted: SPT
Deleted: SPT
Deleted: the

Page 2 of 10

1.2 **Objectives**

1.2.1 This document specifies the requirements and responsibilities placed on NGET and TOs for ensuring that changes to real time data and displays are captured and made available to the other affected Parties in good time.

1.3 General Provisions

- 1.3.1 The change management process for SCADA data shall apply during the Commissioning and De-commissioning process (see STCP 19-4 Commissioning / Decommissioning) and shall also apply to changes to equipment outside the scope of the Commissioning and De-commissioning process.
- 1.3.2 Each TQ and NGET shall each nominate a contact point for data co-ordination, including a dedicated email account, to facilitate data co-ordination between NGET and that TQ.
- 1.3.3 Communication of TO SCADA database changes shall be supplied electronically in a format to be agreed with NGET and is to include a description of the change. The format and content of the pro-forma for use in documenting the change as agreed from time to time is included in Appendix B.
- 1.3.4 Parties will acknowledge receipt of data via the agreed contact points.
- 1.3.5 On application NGET can provide guidance to SCS suppliers on the process required + for SCS changes

Deleted: 3 Deleted: 25/10/2005 Deleted: 23 Deleted: 04

	Deleted: The
	Deleted: s
	Deleted: s
	Deleted: through a pro-forma providing
	Deleted: and a real time data spreadsheet detailing the actual changes to the data points
Ś	Formatted: Strikethrough
	Deleted: Similarly, the format and content of the real time data spreadsheet as agreed from time to time is in Appendix C.
- îs	Formatted: Indent: Left: 0

Formatted: Indent: Left: 0 cm, Hanging: 1.25 cm

2 Key Definitions and Interpretation

2.1 For the purposes of STCP04-1:

2.1.1 **Data Transmission Equipment** means equipment that collects indications and data from an NGET site and relays it to the relevant TO through a communications route.

Deleted: 3 Deleted: 25/10/2005 Deleted: 23 Deleted: 04 Deleted: ¶ Formatted: Bullets and Numbering

Deleted: SCADA

Deleted: such as

Deleted: SCADA

of the changes.

Deleted: may

Deleted: completed

of contact.

System

Deleted: using agreed points

Deleted: GB Transmission

number,

Formatted: Strikethrough

Deleted: point number, record

NGETs preferred format, GI74,

a full database output will be

controls, together with a listing

required, including version

Deleted: Where this is in

3 Procedure

3.1 Changes not associated with Plant and/or Apparatus

- 3.1.1 Following changes to real time data that are not directly associated with Plant and/or Apparatus for example alarms, modifications to an outstation or a database legend change, the TO shall prepare a pro-forma (Appendix B) identifying the change and provide a supporting real time electronic data submission. The format must align with NGET's preferred format GI74 or as agreed with NGET, detailed in data spreadsheet (Appendix C) listing the changes made to the database including all the relevant attributes and date of change. Where relevant an operational or EMS display diagram shall also be included.
- 3.1.2 The information detailed in 3.1.1 shall be sent by the nominated TO contact point to the nominated NGET contact point as soon as reasonably practicable, which shall normally be not less than 6 weeks in advance of the implementation date. NGET shall provide acknowledgement of receipt of the relevant information to the TO via the agreed contact point. NGET shall ensure that its database is updated in line with the supplied information.
- 3.1.3 Where NGET requires changes to real time data at NGET sites where the TO has Data Transmission Equipment installed NGET shall identify the changes and provide the information to the TO using the pro forma Appendix B via the respective contact point, to enable changes to be made to the TO SCADA database. Where relevant an operational or EMS display diagram shall also be included.
- 3.1.4 NGET shall notify the relevant TO(s) of any User initiated changes of which NGET has been made aware and which will require modification to that TO database or displays. Notification shall take place as soon as reasonably practicable which shall normally be not less than 6 weeks in order to allow sufficent time for the TO to satisfy its obligations under 3.1.1 and 3.1.2. NGET shall co-ordinate the change process between all parties.
- 3.1.5 Appropriate and timely testing shall be <u>arranged</u> at the request of either party, to validate the transmission of real time data from the TO to NGET following changes made to either or both the TO and NGET database.

3.2 Commissioning / De-Commissioning

- 3.2.1 STCP 19-4 Commissioning / De-Commissioning specifies the process for initiating and completing changes to the National Electricity Transmission System. Changes to real time data are an essential part of that process.
- 3.2.2 The key dates in the Plant and/or Apparatus change process are:
 - the planned date on which equipment becomes subject to or is removed from the TO safety rules
 - the planned date of commissioning or de-commissioning of equipment

Page 4 of 10

STCP 04-1 Real Time Data Change Management Issue 004 - xx/xx/2010

- 3.2.3 The TO and NGET shall plan the change process to allow sufficient time for all parties to evaluate and co-ordinate the changes. This shall normally be not less than 6 weeks prior to the planned database change implementation date that aligns with the planned date on which equipment becomes subject to or is removed from the TO safety rules.
- 3.2.4 The TO shall supply the relevant real time data (specified in STCP 4-3: Provision of Real Time Data) via the respective contact point. This shall be in the format agreed between the TO and NGET, showing the proposed / amended /deleted data, and associated attributes and proposed date of change. Where applicable operational pr EMS display diagrams shall be supplied.
- 3.2.5 NGET shall supply the TO, via the agreed contact point, details of any changes to the real time information (specified in STCP 4-3) for NGET sites that contain TO Data Transmission Equipment using Appendix B. Where applicable, operational and or display diagrams shall be supplied.
- 3.2.6 Where changes to the National Electricity Transmission System are to take place in a staged manner, the TO shall provide the data relevant to each stage of the change together with the proposed implementation dates.
- 3.2.7 As soon as reasonably practicable, NGET shall notify the relevant TO(s) of any User initiated Commissioning / De-commissioning of which they have been made aware that may require amendment to the TO SCADA database and/or operational <u>or EMS</u> display diagrams.
- 3.2.8 All real time data changes associated with Commissioning/ Decommissioning on the TO Transmission System or User System shall be the subject of close liaison between NGET and the TO in order to ensure that changes are co-ordinated. All Parties shall agree the time and date of implementation.
- 3.2.9 3.2.9 As part of commissioning the communication links between site and NGET+ should be proven prior to any formal testing.
- 3.2.10 The TO shall ensure transmission of real time data to the Datalink in accordance with STCP 4-2 (Real Time Datalink Management).
- 3.2.11 In order to validate the transmission of alarms and indications from the TO appropriate and timely testing shall be undertaken using agreed points of contact, at the request of either party, following changes made to either or both the TO and NGET database

3.3 Emergency Changes

- 3.3.1 Emergency changes are those required at very short notice to accommodate modifications initiated by events such as:
 - emergency re-configuration of the National Electricity Transmission System
 - urgent changes in control time scales.
- 3.3.2 When NGET or the TO is made aware of emergency changes in real time data that must be implemented in a shorter timescale than that specified as normal, the process detailed in 3.2 and 3.3 shall still be followed wherever reasonably practicable.

Deleted: 3 Deleted: 25/10/2005 Deleted: 23 Deleted: 04 Deleted: key dates in 3.2.2

Deleted: specified in 3.1.1
Deleted: including point ID, record number
Deleted: and

Deleted: major	
Deleted: GB Trans System	mission
Deleted: s	
Deleted: along	
Deleted: /	

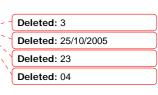
--- Deleted: -C

Formatted: Bullets and Numbering
Formatted: Indent: Left: 0 cm, Hanging: 1.25 cm, Outline numbered + Level: 3 + Numbering Style: 1, 2, 3, + Start at: 1 + Alignment: Left + Aligned at: 0 cm + Tab after: 1.27 cm + Indent at: 0 cm, Don't keep lines together, Tabs: Not at 1.27 cm
Formatted: Font color: Auto, Not Highlight
Formatted: Bullets and Numbering

Deleted: GB Transmission System

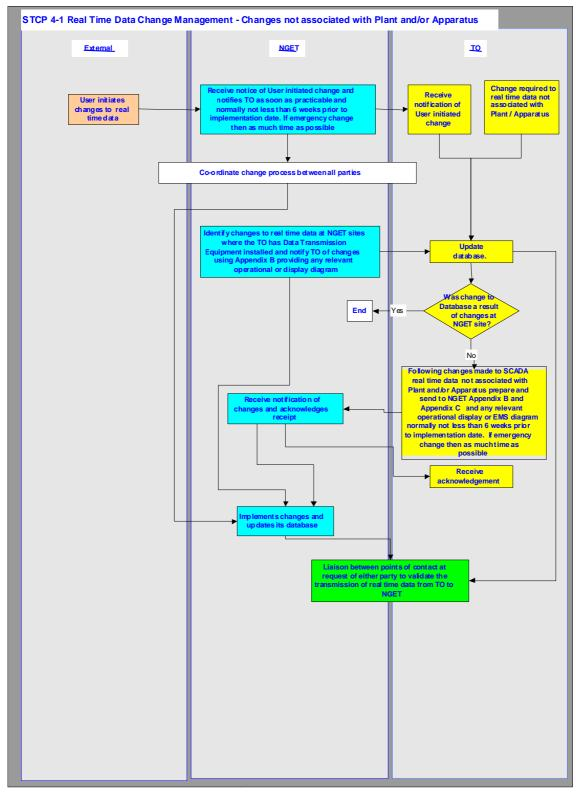
 Formatted: Normal, Don't
keep lines together

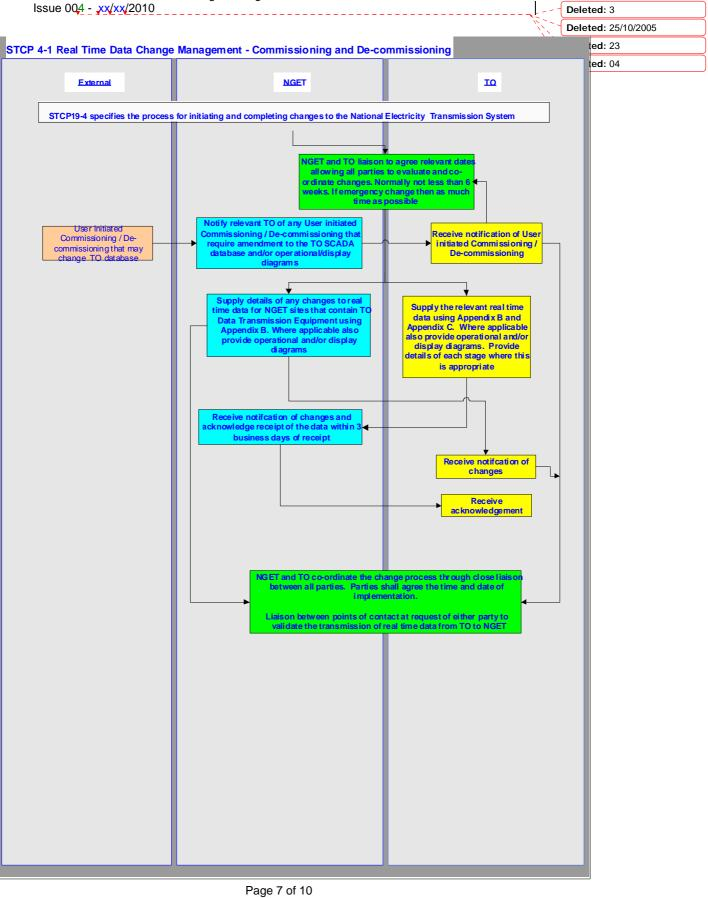
Page 5 of 10



Appendix A: Flow Diagram

Note that the Process Diagrams shown in this Appendix A are for information only. In the event of any contradiction between the process represented in this Appendix and the process described elsewhere in this STCP, then the text elsewhere in this STCP shall prevail.





Appendix B: Modification of Facilities Certificate

Deleted: 3
Deleted: 25/10/2005
Deleted: 23
Deleted: 04
Formatted Table
Deleted: 0

Initiated by (Print Name)	Initiators Change Request Number	Company / Party	
Contact Tel. No			
Date issued			
Date of Implementation Targ	et Date for Testing		
Description of Required Change Dia	agram / Description o	f required change Y/N	
Display Change Display / Circuit Name / Number			

Page 8 of 10

Appendix C: Sample Real Time Data Spreadsheet

Analogue

substaion including voltage	Display digits	engunits	csepxe	pointid	point type	ueds	step	typical value	zero
XXXXXX	2	AMPS	XXXXXX	22106	float32	1400	1	1400	0
XXXXXX	0	AMPS	XXXXXX	136791	float32	500	1	500	0
XXXXXX	2	MVAR	XXXXXX	22566	float32	300	1	300	-150
XXXXXX	2	MW	XXXXXX	22567	float32	89	1	89	1
xxxxxx	0	AMPS	XXXXXX	22591	float32	1400	1	1400	0

Digital

substation including voltage	description	pointid	point type	normal state	abnormal state
XXXXX	XXXXXX	12345	digital	in	out

Deleted: 3 Deleted: 25/10/2005 Deleted: 23 Deleted: 04

-- Deleted: ¶

Appendix D: Abbreviations & Definitions

Abbreviations

SPT	SP Transmission Ltd
SHETL	Scottish Hydro-Electric Transmission Ltd
SCADA	Supervisory Control and Data Acquisition
то	Transmission Owner

Definitions

STC definitions used: Apparatus

NGET Plant User

Grid Code definitions Used: Protection Apparatus

Definition used from other STCPs:DatalinkSTCP04-2: Real Time Datalink Management

Deleted: 3 Deleted: 25/10/2005 Deleted: 23 Deleted: 04

Deleted: 10	
Deleted: 12	
Deleted: 12	
Deleted: 9	

Page 10 of 10,_____/

Deleted: GB Transmission System