
Britain's Electricity Explained: February 2023

ESO



- Gas 33.2%
- Wind 31%
- Nuclear 10.5%
- Biomass 5.4%
- Coal 1.4%
- Solar 2.5%
- Imports 12.8%
- Hydro 2.3%
- Storage 0.8%

Zero carbon



47% of electricity came from zero carbon sources 80% peak zero carbon share

Carbon intensity



165 gCO₂/kWh average



Greenest time of the month 4:00am on 1 February

Coal




1.4% use this month

This time **5 years ago** coal usage was **10.2%**

73 consecutive coal free hours

Imports & exports



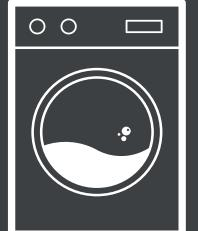
Energy in2942



Energy out
531

Demand





22 TWh run through network (that's 22 billion washing machine cycles). Peak demand time was 6.30pm on 7 February.

View in real-time



To view our data in real-time, please download the ESO app for Apple or Android. Or visit carbonintensity.org.uk