
National Electricity Transmission System Status Report



National Electricity Transmission System Status Report Sunday 26 February 2023

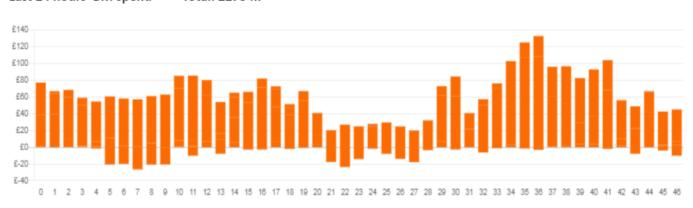
Today's High Level Risk Status Forecast for the next 24h						
General Status		Voltage				
Demand		System Inertia				
System Margins		Weather				
Generation		Transmission				
Active Constraints						
System Warning						

Today's Minimum De-Rated Margin	5,595 (SP 38)		
Current DMUL ergest Less Dick	Generation	1600 MW	
Current BMU Largest Loss Risk	Demand	560 MW	

Balancing Costs

Last 24 hours' BM spend

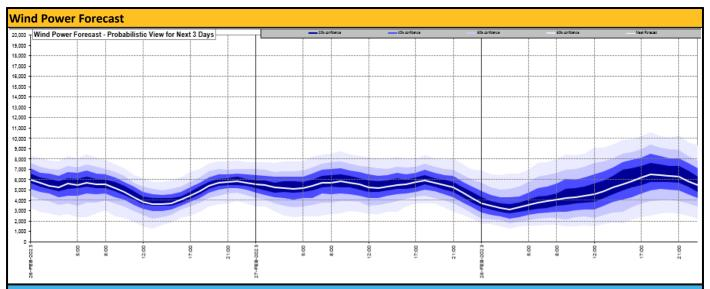
Total: £2734k



Yesterday's Market Summary					
Cash Out Price (Max)	£204.50 (SP 31)				
Cash Out Price (Min)	£75.61 (SP 11, 13)				
Peak Demand Yesterday	36,989MW				
Minimum Demand	21,403 MW				

Interconnector

Net Transfer Capacity (MWs)			
Today	Import	Export	Remarks
Netherlands (BritNed)	1100	1133	Fully Available
France (IFA)	2000	2000	Fully Available
Belgium (Nemo)	1000	1000	Fully Available
Ireland (EWIC)	500	530	Fully Available
France (ElecLink)	1014	1014	Fully Available
Northern Ireland (MOYLE)	500	500	Fully Available
Norway (NSL)	1400	1400	Fully Available
France (IFA2)	1014	1014	Fully Available



Expected embedded generation (MWs)

Embedded Generation Forecast

		25-FEB-2						26-FEB-202						27-FEB-20					
			05:00	08:00	12:00	17:00	21:00	00:00	05:00	08:00	12:00	17:00	21:00	00:00	05:00		12:00	17:00	21:00
Solar (N			0	278	3509	432	0	0	0	966	5490	517	0	0	0	528	3561	437	0
Vind (N			1794	1860	2424	1633	1341	1134	1227	1203	1603	1019	1062	1049	1038	1146	1836	1476	1341
STOR (I	vivv)		0	0	0	0	0	0	0	0	0	0	0	0	0	0	0	0	0
Total (N	w		1794	2138	5933	2065	1341	1134	1227	2169	7093	1536	1062	1049	1038	1674	5397	1913	1341
oran (n	,			2100	0000	2000				2100	1000	1000	1002	1010	1000			1010	
14	,000						111			TIT			1111			1.1.1			
12	,000 ·										1111								
		⊢i i i									++++	+ + + + +	+ + + +			+ + +			
10	.000																		
¥ ľ	,000																		
/uo												++++							
8 Internation	,000 ·										+ + + +								
ene											[]	+ $+$ $+$ $+$ $+$	+++						
Embedded Generation / MW																			
b 6	,000									11/			+ + + +			+ + + -			
ğ																			
												ALL L							
4	,000 ·											N							
		HH							+++				+ $+$ $+$ $+$ $+$ $+$ $+$ $+$ $+$ $+$			<u> /</u>			
2	.000																		
-	,000										+++		+++						
											++++								
	0.																		
	÷,	2023	05:00	08:00	12:00	17:00	21:00 -FF-B-	2023	05:00	08:00	12:00	17:00	21:00	27-FEB- 2023	05:00	08:00	12:00	17:00	21:00
	25-F	20	0	0	-	-	2 26-F	20	0	0	-	-	5	27-f 20	0	0	.	-	5

Weather	Source	Commentary
Latest forecast (Summary)	<u>Met Office</u> <u>SEPA</u> <u>Natural</u> <u>Resources</u> Wales	Today: Scattered showers will continue to feed in on the northeasterly winds into eastern areas, where it will often be cloudy. Most southern and western parts dry with sunny spells, best of sunshine for northwest Scotland. Feeling cold. Tonight: Clear and frosty in western and central Scotland and in some other western and southern parts, else rather cloudy with scattered showers
General Weather Concerns e.g. wind, rain, snow, flooding, GB Weather Warnings	<u>Met Office</u> <u>Weather</u> <u>Warnings</u> <u>SEPA</u> <u>Natural</u> <u>Resources</u> <u>Wales</u>	 UK Weather Warnings No weather warnings are in force for the UK. Flood Warnings 0 flood warnings and 0 flood alerts issued for England. 1 flood warnings and 0 flood alerts issued for Scotland.

Weather	Source	Commentary
		0 flood warnings and 0 flood alerts issued for Wales.

Contains public sector information licensed under the Open Government Licence v1.0

Further Information					
BM Reports	https://www.bmreports.com				
System Balancing Reports	https://www.nationalgrideso.com/balancing-data/system-balancing-reports				
Forecast Volumes and Costs	https://www.nationalgrideso.com/balancing-data/forecast-volumes-and-costs				
NGESO Insights	https://www.nationalgrideso.com/insights				