
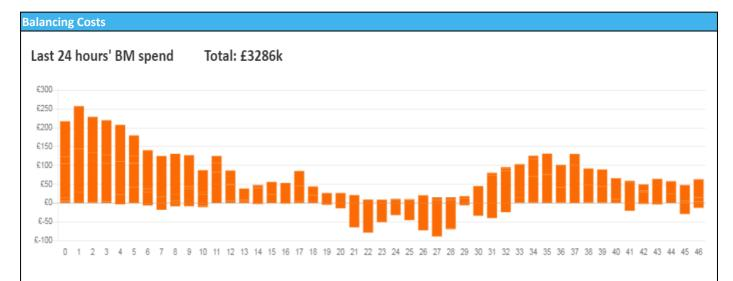
National Electricity Transmission System Status Report



National Electricity Transmission System Status Report Saturday 25 February 2023

Today's High Level Risk Status Forecast for the next 24h						
General Status		Voltage				
Demand		System Inertia				
System Margins		Weather				
Generation		Transmission				
Active Constraints						
System Warning						

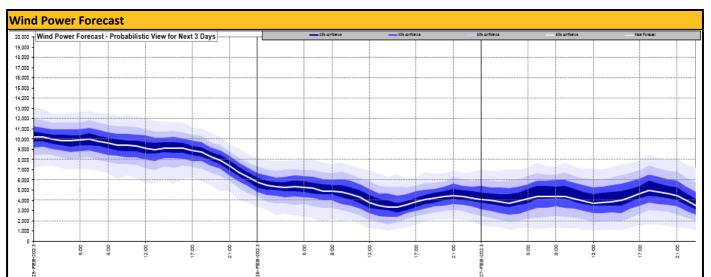
Today's Minimum De-Rated Margin	9,592 (SP 37)		
Current DMILLergest Less Disk	Generation	1600 MW	
Current BMU Largest Loss Risk	Demand	560 MW	



Yesterday's Market Summary	
Cash Out Price (Max)	£205.00 (SP 45)
Cash Out Price (Min)	£3.00 (SP 9-10)
Peak Demand Yesterday	38,074MW
Minimum Demand	22,087 MW

Interconnector

Net Transfer Capacity (MWs)			
Today	Import	Export	Remarks
Netherlands (BritNed)	1100	1133	Fully Available
France (IFA)	2000	2000	Fully Available
Belgium (Nemo)	1000	1000	Fully Available
Ireland (EWIC)	500	530	Fully Available
France (ElecLink)	1014	1014	Fully Available
Northern Ireland (MOYLE)	500	500	Fully Available
Norway (NSL)	1400	1400	Fully Available
France (IFA2)	1014	1014	Fully Available



Expected embedded generation (MWs)

				recast														
	24-FE	B-2023		1			25-FEB-202			i			26-FEB-202					
		05:00	08:00	12:00	17:00	21:00	00:00	05:00	08:00	12:00	17:00	21:00	00:00	05:00	08:00	12:00	17:00	21:00
olar (MW)		0	235	2613	463	0	0	0	855	4573	388	0	0	0	747	4514	378	0
Vind (MW)		2257	1972	2465	2184	2083	1848	1781	1811	2492	1707	1261	1084		1071	1512	1091	1030
TOR (MW)		0	0	0	0	0	0	0	0	0	0	0	0	0	0	0	0	0
otal (MW)		2257	2207	5078	2647	2083	1849	1736	2582	7007	2096	1268	1091	1089	1821	6026	1479	1037
otal (WVV)		2201	2201	19019	2047	2005	1049	1750	2002	1007	2090	1200	1091	1009	1021	0020	1479	1057
14,000	'TT			1	\mathbf{T}				T + T				\mathbf{T}	111	1111	1111		
	+	++++	+ + + +	+ $+$ $+$ $+$ $+$	++++	+ + + +		+ + +	+ + + +	+ + + + +			+ $+$ $+$ $+$	+++	++++	+ $+$ $+$ $+$ $+$		
12,000																		
,																		
															1111			
≥ 10,000) .				+ + + +				+-+-+									
W /																		
10,000 / 000,0000 / 000,0000 / 000,000 / 000,000 / 000,000 / 000,000 / 000,0																		
8,000) -	<u></u>			<u>+ + + +</u>				+ + + +				+ + + + + +					
Cen					1111									+++		<u> </u>		
led				+ $+$ $+$ $+$ $+$									+ $+$ $+$ $+$ $+$			++++		
8 6,000					1 1 1 1								1111	111				
Ē	+	++++			++++	+++		+++	<u>+ </u>				++++	+++	++/	<u> </u>	++++	
4,000																		
4,000													$ $ $ $ $ $ $ $ $ $					
2,000													+ $+$ $+$ $+$ $+$ $+$ $+$					
														111	1			
0	n Li		8	8	8	8 4	i 	8		8	8	8 4		8	8	8	8	8
	24-FEB- 2023	05:00	08:00	12:00	17:00	21:00 25-FEB-	2023	05:00	08:00	12:00	17:00	21:00	2023	05:00	08:00	12:00	17:00	21:00

Weather	Source	Commentary
Latest forecast (Summary)	Met Office SEPA Natural Resources Wales	Today: Many parts quite cloudy at times, but some breaks too, best of these in the west, especially western Scotland. Mainly dry in the west, but some showers further east. Colder than yesterday. Breezy in the far south and east. Tonight: Variable amounts of cloud and clear spells, longest breaks in the west. A few showers in the east, more especially for parts of Kent. Cold, and frosty where skies clearer.
General Weather Concerns e.g. wind, rain, snow, flooding, GB Weather Warnings	Met Office Weather Warnings SEPA Natural Resources Wales	UK Weather Warnings No weather warnings are in force for the UK. Flood Warnings 5 flood warnings and 32 flood alerts issued for England. 1 flood warnings and 0 flood alerts issued for Scotland.

nationalgridESO

Weather	Source	Commentary	
		0 flood warnings and 0 flood alerts issued for Wales.	

Contains public sector information licensed under the Open Government Licence v1.0

Further Information				
BM Reports	https://www.bmreports.com			
System Balancing Reports	https://www.nationalgrideso.com/balancing-data/system-balancing-reports			
Forecast Volumes and Costs	https://www.nationalgrideso.com/balancing-data/forecast-volumes-and-costs			
NGESO Insights	https://www.nationalgrideso.com/insights			