STCP Amendment Proposal Form

PA040

1. Title of Amendment Proposal

STCP 09-2 – Management of Fault Levels

2. Description of the Proposed Amendment (mandatory field)

Proposal requests minor changes to arrangements for the management of fault levels on the Scottish transmission systems to facilitate safe operation of these transmission systems as previously arranged under PA036.

The changes do not posed any new requirements or dilute the current arrangements for the management of fault levels.

3. <u>Description of Issue or Defect that Proposed Amendment seeks to Address</u> (mandatory field)

Prior to go-live arrangements were agreed between SPT and NGET in respect of management of fault levels. As a temporary expedient they were put into the SPT SCS. The parties consider that the matters would better be placed within the STCPs. This amendment proposes minor amendments to the arrangements previously agreed under PA036.

4. <u>Impact on the STC</u> (information should be given where possible)

None

5. <u>Impact on other frameworks e.g. CUSC, BSC</u> (information should be given where possible)

None

6. <u>Impact on Core Industry Documentation</u> (information should be given where possible)

None

7. <u>Impact on Computer Systems and Processes used by STC Parties</u> (information should be given where possible)

None

8. <u>Details of any Related Modifications to Other Industry Codes</u> (where known)

None

9. <u>Justification for Proposed Amendment with Reference to Applicable STC Objectives</u> (mandatory field)

It is the view of the proposer that should these changes should be incorporated within all STCPs. This would better facilitate the following Applicable STC Objectives:

- the development, maintenance and operation of an efficient, economical and coordinated system of electricity transmission
- protection of the security and quality of supply and safe operation of the GB
 Transmission System insofar as it relates to the interactions between transmission licensees
- promotion of good industry practice and efficiency in the implementation and administration of the arrangements described in the STC.

Details of Proposer Organisation's Name	National Grid plc	
Capacity in which the Amendment is being proposed	STC Party	
(i.e. STC Party or other Party as designated by the Authority pursuant to STC section B7.2.2.1 (b))		
Details of Proposer's Representative Name Organisation Telephone Number Email Address	Andrew Truswell National Grid 01926 656388 Andrew.Truswell@ngtuk.com	
Details of Representative's Alternate Name Organisation Telephone Number Email Address	Ben Graff National Grid Company plc 01926 656368 Ben.Graff@ngtuk.com	
Attachments (Yes/No): Yes Attachment 1: Revised Legal Text for STCP 09-2		

Notes:

- 1. Those wishing to propose an Amendment to the STC should do so by filling in this "Amendment Proposal Form" that is based on the provisions contained in Section 7.2 of the STC.
- 2. The Committee Secretary will check that the form has been completed, in accordance with the requirements of the STC, prior to submitting it to the Committee. If the Committee Secretary accepts the Amendment Proposal form as complete, then she/he will write back to the Proposer informing them of the reference number for the Amendment Proposal and the date on which the Committee will consider the Proposal. If, in the opinion of the Committee Secretary, the form fails to provide the information required in the STC, then he/she may reject the Proposal. The Committee Secretary will inform the Proposer of the rejection and report the matter to the Committee at their next meeting. The Committee can reverse the Committee Secretary's decision and if this happens the Committee Secretary will inform the Proposer.

The completed form should be returned to:

Lilian Macleod STC Committee Secretary Commercial Frameworks National Grid NGT House Warwick Technology Park Gallows Hill Warwick, CV34 6DA

Or via e-mail to: STCTeam@uk.ngrid.com

Attachment 1: Revised Legal Text for STCP 09-2 Public and Site Safety

STCP 09-2 Issue 003 Public and Site Safety

STC Procedure Document Authorisation

Company	Name of Party Representative	Signature	Date
National Grid Electricity Transmission plc			
SP Transmission Ltd			
Scottish Hydro-Electric Transmission Ltd			

STC Procedure Change Control History

Issue 001	09/12/2004	BETTA Go-Live Version
Issue 002	04/07/2005	Issue 002 incorporating PA023
Issue 003	05/10/2005	Incorporating PA036 and PA037
Issue 004	20/10/2005	Incorporating PA040

1 Introduction

1.1 Scope

- 1.1.1 This procedure applies to NGET and each TO and describes the processes required to be established by NGET and each TO:
 - to maintain public and site safety on a TO's Transmission System; and
 - to ensure appropriate actions are taken in response to safety information received regarding a TO's Transmission System.
- 1.1.2 The following are outside the scope of this document:
 - the application of safety measures for TO circuits released from service by a Transmission Status Certificate, which rests with the relevant TO and Users; and
 - the arrangements necessary between NGET and each TO to ensure the User compliance regarding safety matters, including Users' Grid Code obligations.
- 1.1.3 NGET and each TO recognise that safety is of paramount importance and that all decisions and actions shall be taken in light of this.
- 1.1.4 For the purposes of this document, the TOs are:
 - SPT; and
 - SHETL.

1.2 Objectives

- 1.2.1 The objectives of this document are to outline the roles and responsibilities of NGET and each TO for the management of public and site safety, including those required for:
 - · safeguarding life;
 - communications with the public;
 - communications with the emergency services;
 - communications with TO staff and contractors;
 - re-energisation policy;
 - site safety;
 - potential switchgear over-stressing; and
 - the number of circuit breaker operations permissible before maintenance.

2 Key Definitions

2.1 For the purposes of STCP09-2 (Public and Site Safety):

2.1.1 **Event** and **Safety Rules** are as defined in the Grid Code as at the Code Effective Date and for the purposes of this STCP only, not as defined in the STC.

3 Public and Site Safety

3.1 Safeguarding Life

- 3.1.1 Upon receipt of a communication concerning site or public safety within their licensed area, a TO shall follow its risk assessment processes, operational procedures and guidelines to decide and, where appropriate, implement actions required to ensure and/or maintain acceptable levels of safety as far as reasonably practicable.
- 3.1.2 When immediate action is required to safeguard life, Plant and/or Apparatus a TO may de-energise the necessary Plant and/or Apparatus without reference to NGET or Users even if the de-energisation of such Plant and/or Apparatus will result in the loss of generation and/or Demand.
- 3.1.3 When requested by User to carry out an immediate action to de-energise User controlled plant in order to safeguard life, Plant and/or Apparatus a TO may operate the necessary Plant and/or Apparatus without reference to NGET or another User even if the de-energisation of such Plant and/or Apparatus will result in the loss of generation and/or Demand.
- 3.1.4 Where any actions identified pursuant to section 3.1.2 or 3.1.3 would, if implemented, result in the TO's Transmission System operating outside of the relevant security standards, then the TO shall wherever practicable, liaise with NGET as part of the risk assessment process before implementing such actions. The risk assessment process should take into account the potential wider safety and system impacts of these actions. For the avoidance of doubt, this does not preclude the TO from switching TO Plant and/or Apparatus out of service in order to safeguard life, Plant and/or Apparatus without the agreement of NGET.
- 3.1.5 A TO shall contact NGET without delay following any actions taken pursuant to section 3.1.2, section 3.1.3 or section 3.1.4. Once contact is established with NGET, the TO shall inform NGET of the relevant Event(s) and any actions taken pursuant to section 3.1.2, section 3.1.3 or section 3.1.4. NGET and the TO shall then agree any further post Event actions where appropriate. Following such consultation between NGET and the TO, NGET shall be responsible for any post Event liaison with Users, where appropriate, regarding the actions taken pursuant to section 3.1.2, section 3.1.3 or section 3.1.4.
- 3.1.6 Where time allows liaison shall take place between a TO and NGET to discuss and agree any actions on that TO's Transmission System required to safeguard life, Plant or Apparatus. Such agreed actions shall be implemented in accordance with STCP 01-1: Operational Switching. NGET will be responsible for liaising with User(s), where applicable and where time allows, to mitigate the impact of any such actions upon User(s), before any release of TO Plant and/or Apparatus from operational service pursuant to this section 3.1.6.

3.2 Communications

3.2.1 Each TO is responsible for the management of all communications regarding public and site safety on the TO's Transmission System between that TO and members of the public, the emergency services and local authorities. All public emergency calls shall be directed to the relevant TO call centre or TO control room as appropriate.

- 3.2.2 When NGET receives information that may have site or public safety implications on a TO's Transmission System, NGET shall advise the relevant TO immediately. For the avoidance of doubt, the relevant TO shall be responsible for the management of further communications where required regarding site or public safety following the notification of information pursuant to this section 3.2.2 by NGET to the relevant TO.
- 3.2.3 When a TO receives information that may have site or public safety implications on another TO's Transmission System, the TO shall advise the other TO immediately. For the avoidance of doubt, the TO that owns the TO's Transmission System impacted by the information relating to site or public safety shall be responsible for the management of further communications where required regarding site or public safety following the notification of information pursuant to this section 3.2.3 by a TO to the other TO.

3.3 Re-energisation Policy

- 3.3.1 Following the automatic or manual de-energisation of a TO's Plant and/or Apparatus the TO shall assess and determine the availability of such Plant and/or Apparatus in accordance with the relevant TO policy and procedures. These TO policies and procedures are outlined in Appendix A of STCP 02-1: Alarm Event and Fault Management.
- 3.3.2 When the TO determines that such de-energised Plant and/or Apparatus is available for re-energisation the TO shall inform NGET as soon as reasonably practicable in accordance with STCP 02-1 Alarm and Event Management and STCP 04-4 Provision of Asset Operational Information.

3.4 Site Safety

- 3.4.1 All site safety issues other than those contained within STC Section C, Part One, Paragraph 6 are the responsibility of each TO. Such site safety issues for which each TO is responsible include, but are not limited to:
 - · Safety Rules;
 - procedures relating to site safety issues;
 - authorisations: and
 - site access restrictions.
- 3.4.2 Each TO shall notify NGET, of all relevant safety bulletins, technical limitations, operational restrictions, special network arrangements or any other related document as appropriate at each site. NGET and each TO shall ensure compliance with these notifications in the planning and instruction of actions in accordance with STCP 01-1: Operational Switching.
- 3.4.3 NGET shall be responsible for ensuring that the GB Transmission System is operated in such a way that Plant and Apparatus is not operated or potentially (with respect to licence security standards) operated outside its TO specified (normal & enchanced capability) rating. The TO will support this process through the provision of the Services Capability Specification, changes to the Operational Capability Limits and other operational information known to the TO and agreed as relevant with NGET.

3.5 Switchgear

3.5.1 NGET shall inform the relevant TO of any User's permanent or temporary permission to operate that User's switchgear in excess of its specified normal or enhanced capability rating as appropriate and of any restrictions or safety bulletins that shall be applied when operating that User's switchgear in excess of its specified normal or enhanced capability rating.

3.6 Management of Fault Levels

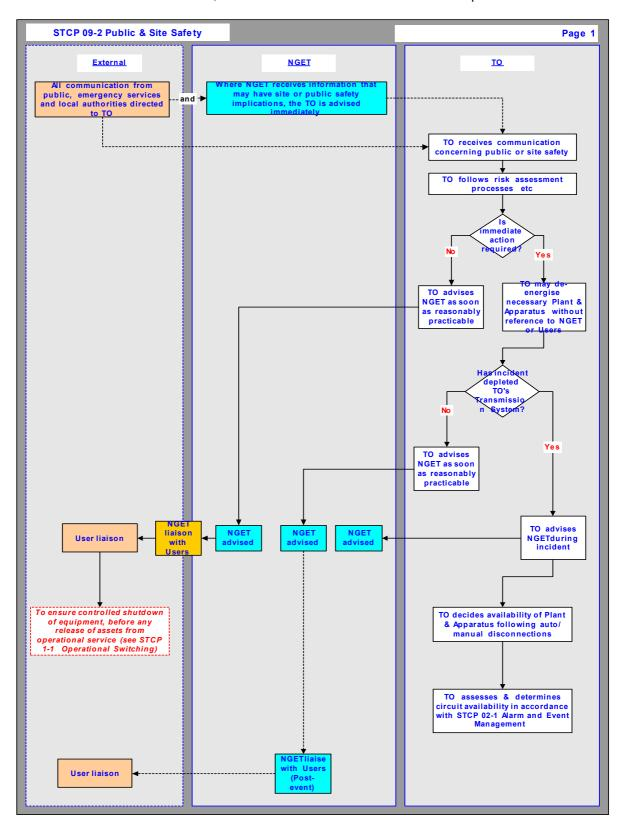
- 3.6.1 In assessing compliance of fault levels against the fault capabilities of breakers and substations the following conditions apply
- NGET shall carry out use Good Industry Practice in creating and running fault level 3.6.2 assessment studies to ensure that in respect of the expected maximum the fault levels duty imposed on each TO assets does not exceed the rating specified in the SCSTransmission System. These studies shall be undertaken in line with Good Industry Practice. Fault level assessments studies shall be carried out at least daily and reflect the maximum expected fault level within the applicable period (the "Daily Peak Study"). The studies shall also be updated by NGET whenever (applying Good Industry Practice) the condition of, or the running arrangements of the Whenever conditions on the GB Transmission System have changed (or are expected to change) such that the previous expected maximum fault levels on a TO Transmission System are likely to be no longer invalid..., NGET shall (applying Good Industry Practice) carry out additional fault level assessment studies (the "Additional Study"). NGET shall, in so far as reasonably practicable, share the results of the "Daily Peak Study" a study for each TO's Transmission System on a daily basis with the relevant TO and the results of any "Additional Study" whenever reasonably requested by a TO. The format and medium of this information exchange shall be agreed between NGET and both TOs. Sharing results will both demonstrate compliance and facilitate appropriate comparison of results to be carried out from time to time.
- 3.6.3 Under these conditions, the Parties agree that NGET shall be compliant with the requirement to operate each TO's Transmission System within the technical limits of the SCS (and any relevant OCLs) in respect of fault levels provided that the results of these studies show that Transmission System is being operated such that the fault levels are less than 100% of the relevant technical limits. If comparison of the NGET results and a TO's calculations cause the TO concern, then the TO will explicitly submit OCLs for fault capability with an appropriate safety margin, until such concerns are mutually resolved.

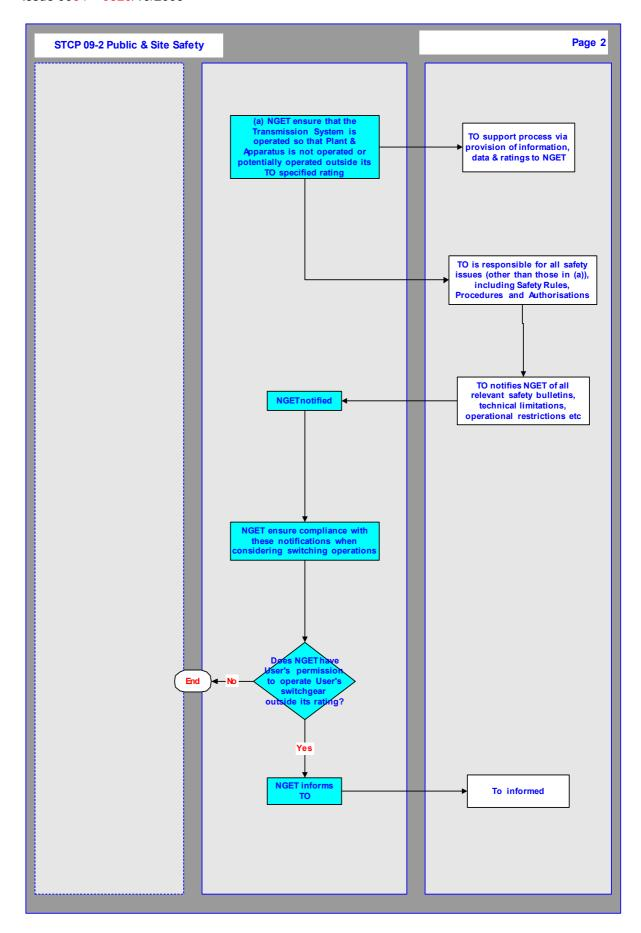
3.7 Circuit Breaker Operations

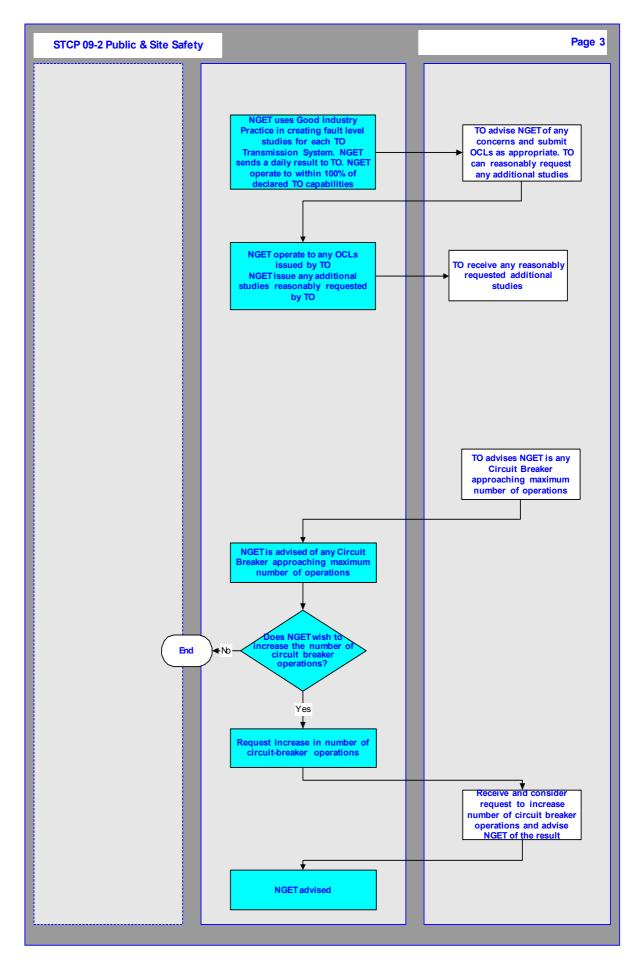
- 3.7.1 The TO shall monitor the number of circuit breaker operations and use reasonable endeavours to advise NGET of any circuit breaker that is approaching the maximum number of circuit breaker operations. An overview of the TO policies and procedures used to manage this process is contained within Appendix B of STCP 02-1: Alarm and Event Management.
- 3.7.2 To increase the number of permissible operations above the advised maximum level of circuit breaker operations, NGET must request and be granted permission from the relevant TO. A record of such agreement shall be logged by NGET and the relevant TO.

Appendix A: Process Diagrams

Note that the Process Diagrams shown in this Appendix A are for information only. In the event of any contradiction between the process represented in this Appendix and the process described elsewhere in this STCP, then the text elsewhere in this STCP shall prevail.







Transmission Status Certificate

Appendix B: Abbreviations & Definitions

Abbreviatio	ns			
SPT SHETL	SP Transmission Ltd Scottish Hydro Electric Transmission Ltd			
Definitions				
STC definition	ns used:			
Apparatus				
Code Effective	Date			
NGET				
Operational Ca	apability Limits			
Plant				
Services Capa	bility Specifications			
Transmission System				
Users				
Grid Code def	initions used:			
Demand				
Event				
Safety Rules				
Definition use	d from other STCPs:			