
National Electricity Transmission System Status Report



National Electricity Transmission System Status Report Tuesday 12 July 2022

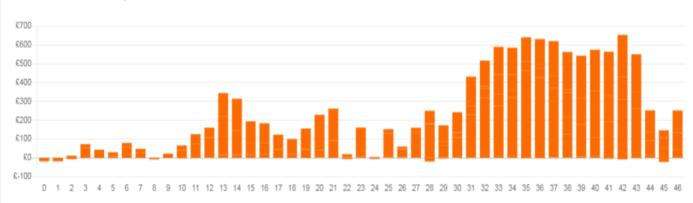
Today's High Level Risk Status Forecast for the next 24h						
General Status		Voltage				
Demand		System Inertia				
System Margins		Weather				
Generation		Transmission				
Active Constraints						
System Warning			•			

Today's Minimum De-Rated Margin	5287 (SP 39)			
Current DMILLergest Less Disk	Generation	1800 MW		
Current BMU Largest Loss Risk	Demand	1150 MW		

Balancing Costs

Last 24 hours' BM spend

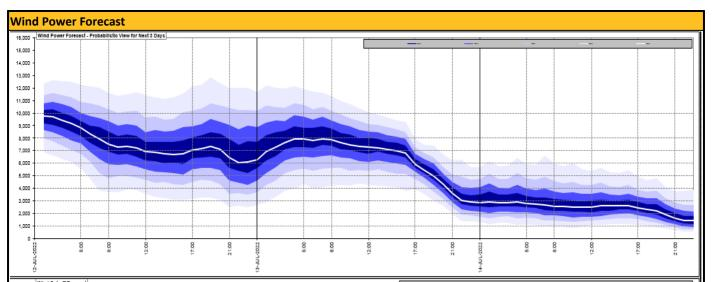
Total: £11773k



Yesterday's Market Summary	
Cash Out Price (Max)	£431.68 (SP 39)
Cash Out Price (Min)	£00.00 (SP 2)
Peak Demand Yesterday	31,619 MW
Minimum Demand	19,690 MW

Interconnector

Net Transfer Capacity (MWs)			
Today	Import	Export	Remarks
Netherlands (BritNed)	1100	1133	Fully Available
France (IFA2)	1014	1014	Fully Available
Belgium (Nemo)	1020	1025	Fully Available
Ireland (EWIC)	500	530	Fully Available
France (ElecLink)	1014	1014	Fully Available
France (IFA)	1000	1000	Partially Available
Northern Ireland (MOYLE)	0	0	Planned Outage
Norway (NSL)	1400	900	ESO NTC restriction



Expected embedded generation (MWs) Embedded Generation Forecast

	11-JUL-2022 05:00	08:00	12:00	17:00	21:00	12-JUL-202 00:00	2 05:00	08:00	12:00	17:00	21:00	13-JUL-202 00:00	2 05:00	08:00	12:00	17:00	21:00
lar (MW)	1	2160	7500	3910	116	0	0	1104	3568	2777	90	0	0	1990	7088	4657	221
nd (MW)	378	388	887	1800	1693	1745	1586	1585	1683	1958	1476	1319	1358	1719	2067	2138	1207
OR (MW)	0	0	0	0	0	0	0	0	0	0	0	0	0	0	0	0	0
tal (MW)	379	2548	8387	5710	1809	1745	1586	2689	5251	4735	1566	1319	1358	3709	9155	6795	1428
tai (iiivv)	515	2340	10501	15710	1009	1145	1500	2009	5251	4155	1500	1313	1550	15705	3133	10193	1420
1,000 TT																	
,000,																	
000																	
000																	
.000																	
																	+
000		/		N										/			
,000	/																
11-JUL- 2022	05:00	12:00	17:00	21:00	12-JUL- 2022	05:00	08:00	12:00	17-00	00.11	13-JUL-	1777		00.00	12:00	17:00	21:00

Weather	Source	Commentary
Latest forecast (Summary)	<u>Met Office</u> <u>SEPA</u> <u>Natural</u> <u>Resources</u> <u>Wales</u>	Today: There will be a good deal of cloud today, but still with bright or sunny spells in the south, where turning hot again. Some rain in the north edging south, with the odd shower for Wales and central England later. Tonight: Very warm in the south, with risk of a shower later. Elsewhere, variable cloud, some drizzle for western coasts of England and Wales and scattered showers in the far north.
General Weather Concerns e.g. wind, rain, snow, flooding, GB Weather Warnings	<u>Met Office</u> <u>Weather</u> <u>Warnings</u> <u>SEPA</u> <u>Natural</u> <u>Resources</u> <u>Wales</u>	UK Weather Warnings Amber warning of extreme heat: Areas affected: East Midlands East of England London & South East England North East England North West England South West England Wales West Midlands Yorkshire & Humber Starts: 00:00 BST on Sun 17 JulyEnds: 23:59 BST on Sun 17 July Some exceptionally high temperatures are possible during Sunday and could lead to widespread impacts on people and infrastructure. Flood Warnings No flood warnings are currently in force for England.



Weather	Source	Commentary
		No flood warnings are currently in force for Scotland.
		No flood warnings are currently in force for Wales.

Contains public sector information licensed under the Open Government Licence v1.0

Further Information				
BM Reports	https://www.bmreports.com			
System Balancing Reports	https://www.nationalgrideso.com/balancing-data/system-balancing-reports			
Forecast Volumes and Costs	https://www.nationalgrideso.com/balancing-data/forecast-volumes-and-costs			
NGESO Insights	https://www.nationalgrideso.com/insights			