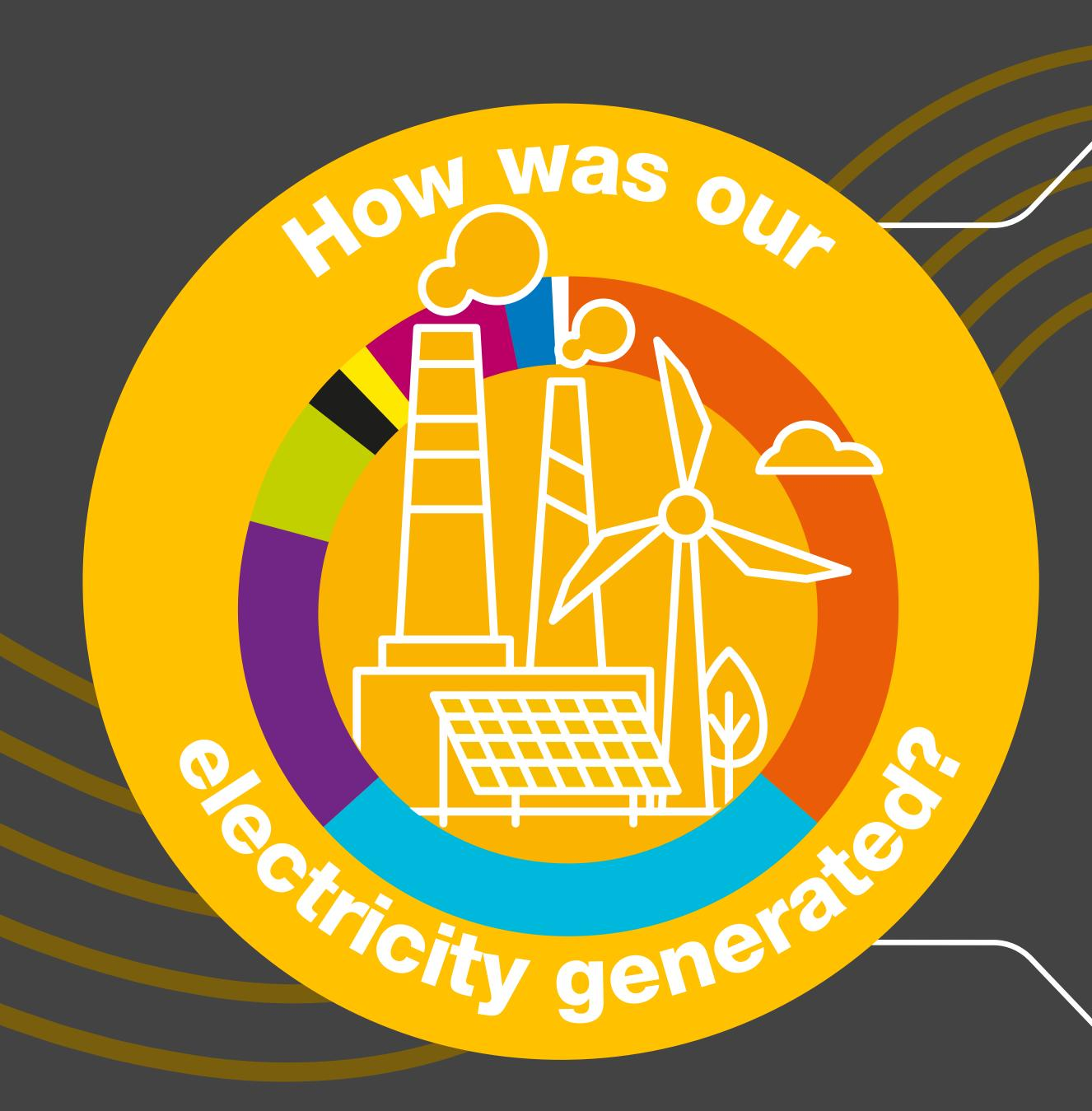
Britain's Electricity Explained: November 2021

nationalgridESO



Gas 36.4%

Wind 27%

Nuclear 15.8%

Biomass 6.6%

Coal 2.1%


Solar 1.6%

Imports 7.4%

Hydro 2.5%

• Storage 0.6%

Zero carbon



48% of electricity came from zero carbon sources

82.3% peak zero carbon share

Carbon intensity



182 gCO₂/kWh average



Greenest time
of the month
05.30am on 1st November


Coal



2.1% use this month

This time 5 years ago coal usage was 11.2%

Imports & exports

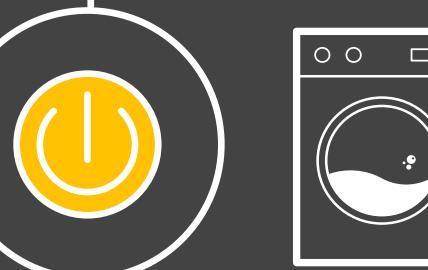


Energy in 3754 CM



Energy out
1205

Demand



25 TWh run through network (that's 25 billion washing machine cycles). Peak demand time was 5.00pm on 29th November.

View in real-time



To view our data in real-time, please download the ESO app for Apple or Android. Or visit carbonintensity.org.uk