
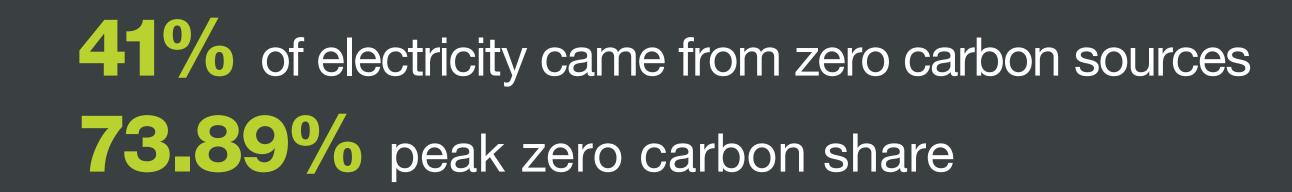
## Britain's Electricity Explained: August 2021

## nationalgridESO



- Gas 36%
- Wind 18%
- Nuclear 15%
- Biomass 6%
- Coal 2%
- Solar 6%
- Imports 15%
- Hydro 1%

Zero carbon



**Carbon intensity** 



181 gCO<sub>2</sub>/kWh average



Greenest time of the month 2.00pm on 13th August


Coal



2% use this month

This time 5 years ago coal usage was 17%

Imports & exports



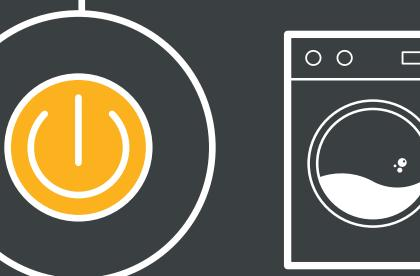
Finergy in 6326 GWh



Energy out

813

Demand



21 TWh run through network (that's 21 billion washing machine cycles). Peak demand time was 5.00pm on 19th August.

View in real-time



To view our data in real-time, please download the ESO app for Apple or Android. Or visit carbonintensity.org.uk