

To help you find the information you need quickly and easily we have published the report as an interactive document.

Pop-ups & Rollovers

Click or Roll over highlighted text.

When you see this icon i their is extra information in Appendix F.



Back a page



Forward a page

Return to contents

From here you can navigate to any part of this publication - for example, this will allow you to find your place quickly and easily after you have followed an internal link



WWW

Click on orange text to go to the appropriate webpage.



Download a pdf

To download a full copy of this report go to nationalgrideso.com/noa-2020

Ontents

Foreword	04	Chapter 6 Interconnector analysis	83
Executive summary	05	Introduction	84
Have your say	09	Interconnection theory	87
Chapter 1 Introduction	10	Methodology Outcome	89 94
Navigating this document	11		400
How the NOA fits in with the FES and the ETYS	12	Chapter 7 Stakeholder engagement	109
What the NOA can and cannot do	13	Introduction	110
What's new this year?	14	How to get involved	111
What o new time year.		Your feedback	113
Chapter 2 Methodology	15	Appendix A Economic analysis results	114
Introduction and the NOA process	16		
Economic analysis theory	18	Appendix B LOTI projects	125
Chapter 3 Proposed options	19	Appendix C List of options	138
Introduction	20	Arara aradis D. Ma at the a NOA to are	450
The system boundaries	21	Appendix D Meet the NOA team	158
The options	22	Appendix E Glossary	160
Chapter 4 Investment recommendations	26	Appendix F Further information	165
Introduction	27	Appendix i di d	
Interpretation of the NOA	29	4	
The NOA outcomes	32		
Recommendations for each option	54	13/0-0 Q	
Chapter 5 Offshore Wider Works	74		
Introduction	75		
Methodology	76		
The conceptual options	77	To both /// Hayer	
Results	80		
Next steps	82)

Foreword

Last year saw further development of the Government's energy ambitions to reach net-zero with the Prime Minister's Ten Point Plan for a Green Revolution and the publication of the Energy White Paper. Both of these documents set out significant targets for the connection of new generation over the next decade as well as up to 2050 and will require careful consideration of network plans to support these targets.

This year's Network Options Assessment (NOA) is a key publication in recommending the major projects that are needed to deliver a transmission system that is fit for purpose to meet GB's net zero and green ambitions, whilst balancing the costs to the end consumers. Building on the work of the Future Energy Scenarios 2020 (FES) and the Electricity Ten Year Statement 2020 (ETYS), the NOA is a key part of the Electricity System Operator's (ESO) role.



Julian Leslie
Head of Networks,
Electricity System Operator
Julian.Leslie@nationalgrideso.com

The ESO fully supports the Government's net-zero targets and will continue to work with stakeholders across industry and government to develop the future network to support these ambitions, to ensure that collectively we can achieve a secure, sustainable and affordable energy future.

We are pleased to present the 6th *NOA* report, with the aim of generating consumer value by avoiding over or under investment in the transmission network. To make sure our processes are transparent, we follow the *NOA methodology*, in full consultation with our stakeholders and which is approved by Ofgem on an annual basis. This methodology sets out how we base recommendations on the data and analysis of the latest *FES* and *ETYS*.

The NOA represents a balance between asset investment and network management to achieve the best use of consumers' money. The future energy landscape is uncertain, and the ESO's recommendations make sure the GB transmission network is fit for the future. These recommendations are imperative for us all to address the 'energy trilemma' of secure, sustainable and affordable energy. They are the key stepping stones for us to meet our 2025

target to operate a carbon-free network and accomplish the wider 2050 ambition of a net zero carbon emission society.

As the ESO we published a report in December concluding the first phase of our *Offshore Coordination Project (OCP)*, setting out the benefits of a more integrated approach to offshore connections. This report has been submitted to the Government as part of their wider network review, whose ultimate conclusions will dictate the future direction of the *NOA*.

This year's NOA has, for the first time, explored offshore wider works in detail. We have learnt from the outputs of the ESO's OCP which identified significant consumer and environmental benefit from the coordination of offshore infrastructure. The NOA analysis is restricted solely to constraint savings, and as such does not evaluate the same range of factors as the OCP.


In producing this year's NOA we have listened to and acted on your feedback. We are making more changes and enhancements to the process. I would welcome your thoughts as to how we can push the NOA even further to drive value for consumers whilst continuing to operate a safe and secure GB transmission system.



Executive summary

The NOA recommends which reinforcement projects should receive investment during the year. We reach our conclusions using the FES 2020 scenarios, ETYS 2020 options, and the latest NOA methodology report. The diagram below summarises the key messages in this publication.

171 assessed options



£13.9bn **Total Cost** £183m Investing in 2020/21

Number of ESO-led commercial solutions **Saving consumers** up to £2.1bn

Executive summary

This year's NOA analysis signals the need to invest more than £16 billion1 to manage heavily constrained system boundaries through asset build options into the mid-2030s. This investment will pave the way and help enable the ambitions of a net zero future. The key driver is the large increase in renewable generation, particularly in the North and East of Great Britain, described in the Future Energy Scenarios 2020, as we strive to meet net zero climate targets by 2050.

We have identified a need for four Anglo-Scottish subsea reinforcements along the east coast as well as several large onshore reinforcements which combine to facilitate north-to-south power transfer. These options will be refined through the TOs regulatory investment processes.

In the south and east of England, we continue to forecast a growing volume of interconnection capacity over the next decade. Last year we recommended a new offshore transmission route between Suffolk and Kent and a new circuit from Bramford to Twinstead. This year, our analysis shows the need for these links and three further new onshore transmission route circuits across the south east coast from Norfolk to Kent to alleviate increased network constraints.

We also see significant value in pursuing 4 ESO-led commercial solutions across the north of England and Scottish border region and the south east coast region, providing up to £2.1 billion in consumer savings.

Even with the NOA's substantial investment recommendations. constraint costs are still forecast to rise significantly over the next decade. We are engaging with BEIS, Ofgem and the industry for alternative ways to manage these constraint costs in the short to medium term.

Our recommendations can be found in Chapter 4 -'Investment recommendations'; detailed data and a comparison to last year can be found in Appendix A -'Economic analysis results'.



Executive summary


This year's interconnector analysis suggests a total interconnection capacity range of between 16.9 to 27.7 GW between GB and European markets would provide optimal consumer benefit. These recommendations represent the best view at a snapshot in time. Investment decisions taken by any business should always consider these recommendations in the light of subsequent events and developments in the energy sector. You can find these results in Chapter 6 - 'Interconnector analysis'.

This year, some of the options we've recommended to proceed with are likely to meet Ofgem's criteria for onshore competition. We've expanded this assessment to include any new or modified contracted connection projects for generator and demand connections. The competition assessment is in accordance with Ofgem's agreed methodology. The outcomes are described in Chapter 4 - 'Investment recommendations'.

For the first time, we have demonstrated the economic benefits of offshore integration within our *NOA* analysis. We have proposed a number of conceptual offshore options and tested their benefit solely against constraint reductions, the analysis undertaken by the separate *Offshore Coordination Project (OCP)* has considered other factors beyond the remit

of *NOA*. In the future, it is possible that the *NOA* will evolve to account for these factors as well. Our analysis has found that three conceptual options are economically viable in at least one scenario and warrant further investigation. We will continue in conjunction with the *OCP* to engage with the industry in 2021 to seek your views on the *NOA*'s offshore wider works results. We've published these results in a new dedicated Chapter 5 - 'Offshore Wider Works'.

This year's *NOA* provides a clear set of recommendations for investment in the transmission network, that are necessary if the UK is to achieve net-zero by 2050. The shift to a decarbonised electricity system requires unprecedented investment over the coming years. We are working together across the industry to deliver the decarbonised, sustainable electricity system of the future.



Have your say

Your views are important in helping us continue to develop and improve the NOA. Chapter 7 - 'Stakeholder engagement' describes how you can contact us.

Future energy publications

National Grid ESO has an important role in leading the energy debate across our industry and working with you to make sure that together we secure our shared energy future. As the ESO, we are perfectly placed as an enabler, informer and facilitator. The ESO publications we produce every year are intended to be a catalyst for debate, decision-making and, ultimately, change.

The starting point for our flagship publications is the FES. This is published every year and involves input from stakeholders from across the energy industry.

These scenarios create a range of credible futures which allow us to provide credible supply and demand projections out to 2050. They inform the energy industry about network analysis and planned investment to benefit our customers.

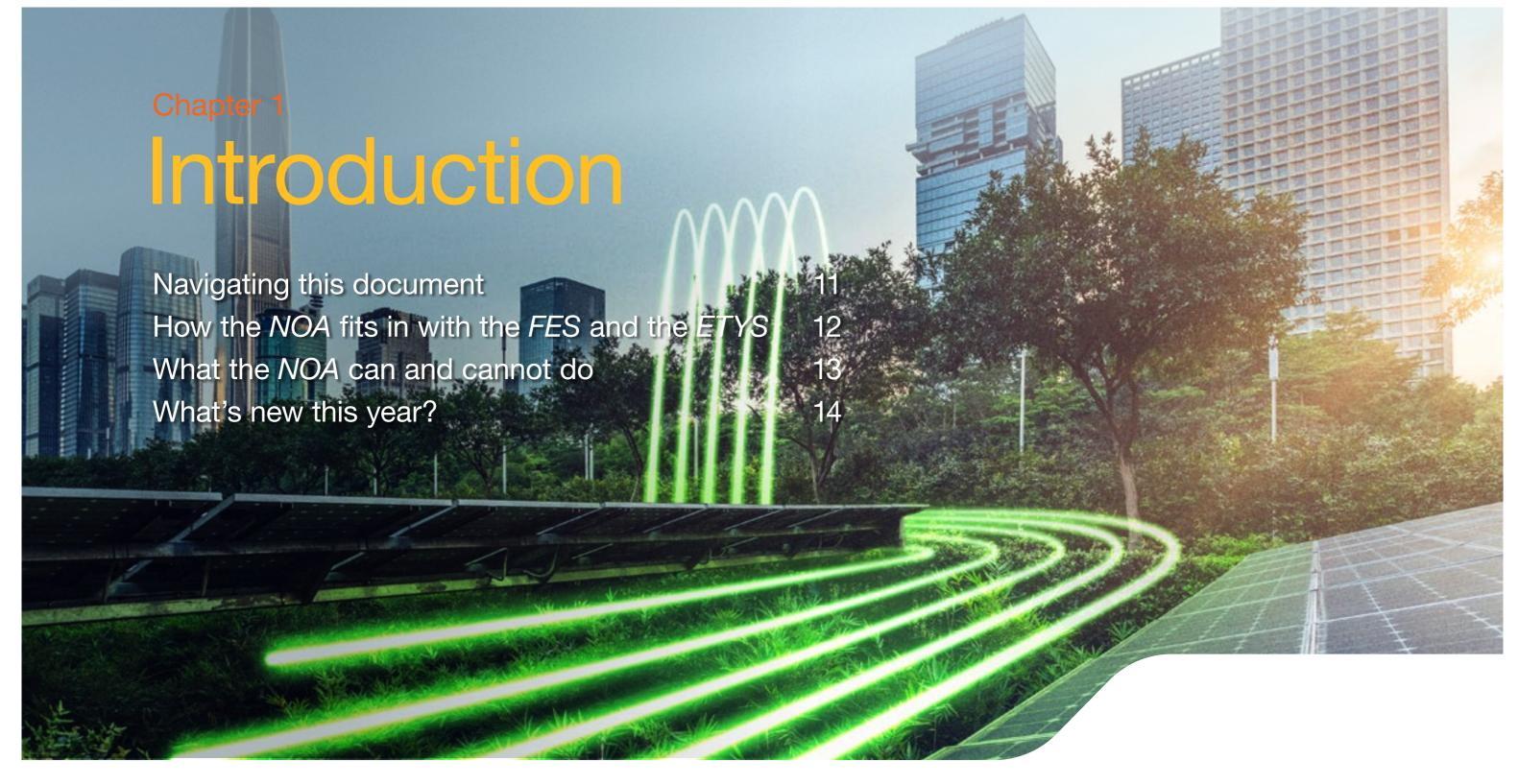
We set out our long-term view of the electricity transmission capability in our FES, ETYS, and NOA publications. Your input can help shape these publications and inform the energy debate.











We've structured the *NOA* document to help you understand how we've reached our recommendations and conclusions.

Chapter



Chapte



Chapter



Methodology

Describes the *NOA* process and the economic theory behind it. This is useful if you are unfamiliar with the *NOA*, or if you would like to understand more about how we carry out the economic analysis of options.

Chapter ____

Proposed options

Describes the reinforcement options that can increase the NETS' capability. It provides an overview of the options being proposed by TOs and ESO.

Chapter



Investment recommendations

Shows our investment recommendations for 2020/21. It also summarises the eligibility assessment for competition in onshore electricity transmission.

Introduction / Navigating this document

Chapter



Offshore Wider Works

Presents our methodology, options and results for the assessment of conceptual Offshore Wider Works options within the *NOA*.

Interconnector analysis

Presents our interconnection analysis results.

We describe the optimum levels of interconnection between GB and European markets and explain the economic theory behind the benefit of interconnectors to the consumer.

Stakeholder engagement

Let's you know how to get involved with the NOA process and how to use data in the document.

How the NOA fits in with the FES and the ETYS

The ESO produces a suite of publications on the future of energy for Great Britain, which inform the whole energy debate by addressing specific network planning issues. The *FES*, *ETYS* and *NOA* provide an evolving and consistent voice in the development of GB's electricity network.

We use the *FES* to assess network requirements for power transfers across the GB NETS. The TO responds with options for reinforcing the network and the requirements are published in the *ETYS*. The *NOA* is based on our economic analysis of these options. More information about this can be can be found in Chapter 2 - 'Methodology'.

We summarise our economic analysis of reinforcement options by region. Based on the economic analysis, we give our recommended options for each of the regions. Where appropriate, we've included a summary of those

options which meet Ofgem's criteria for further assessment, including Large Onshore Transmission Investments (LOTI).

It is important to note that while we recommend options to meet system needs, the TOs or other relevant parties will ultimately decide on what, where and when to invest.

Some alternative options we've evaluated are reducedbuild or operational options as explained in Chapter 3 - 'Proposed options'. The NOA emphasises the need to reinforce the network, and we are keen to embrace innovative ways to do so.




FES July 2020

A range of plausible and credible pathways for the future of energy from today out to 2050



ETYS November 2020

The future transmission requirements on the electricity system



NOA January 2021

The recommended options to meet reinforcement requirements on the electricity system

Figure 1.1 NOA and ESO publications

What the NOA can and cannot do

The NOA can...

- recommend the most economic reinforcements. whether build or alternative options, for investment over the coming years, to meet bulk power transfer requirements as outlined by the ETYS.
- recommend when investments should be made under the different scenarios set out in the FES to deliver an efficient, coordinated and economic future transmission system.
- recommend whether the TOs should start, continue, delay, hold or stop reinforcement projects to make sure they are completed at a time that will deliver the most benefit to consumers.
- indicate the optimum level of interconnection to other European electricity networks and necessary reinforcements.

The NOA cannot...

- provide recommendations for customer connections. The NOA only recommends the most economic reinforcement to resolve wider network issues.
- insist that reinforcement options are pursued. We can only recommend options based on our analysis. The TOs or other relevant parties are ultimately responsible for what, where and when they invest.
- comment on the details of any specific option, such as how it could be planned or delivered. The TOs or other relevant parties decide how they implement their options.
- evaluate the specific designs of any option, such as the choice of equipment, route or environmental impacts. These types of decisions can only be made by the TOs or other relevant parties when the options are at a more advanced stage.

- assess network asset replacement projects which don't increase network capability or individual customer connections.
- procure products or services. The NOA may highlight a need to explore options further, either through the NOA Pathfinder projects or further engagement.
- provide a recommendation on options that provide no boundary benefit or where the costs for the expected benefit would be prohibitive.

What the NOA

 forecast or recommend future interconnection levels. It indicates the optimum level of interconnection.

What's new this year?

- NOA Interested Persons' process this year we introduced a new submission
 process, available on our website, allowing
 options from non-TO parties to be submitted
 and potentially assess in the annual process.
 We are gathering lessons learnt from this
 process and will continue to engage with
 our stakeholders on how this process will
 be progressed in future.
- Offshore Wider Works chapter (OWW) We have continued developing conceptual
 OWW reinforcements for the NOA and
 this year we have increased the number of
 reinforcements and the detail of the studies.
 This year we have included a dedicated
 chapter to further explain our progress.
- Handover process We continue to improve our processes based on stakeholder feedback. After publishing the NOA 2019/20 report, we continued to refine our system requirements form (SRF) and developed a platform for submission to provide a smoother experience in the handover process. Every year we look to improve

these tools, to improve the TO's experience of submitting their options as well as adding extra levels of quality assurance to the NOA process.

• The NOA Pathfinder projects -


Since we published our Network Development Roadmap, committing to conducting pathfinding projects to explore ways of including other system needs, we have made significant progress. Currently there are three NOA Pathfinders: voltage, stability and constraint management. Voltage aims to find a solution to resolve regional high voltage issues. Stability aims to address our immediate needs of national inertia and deliver local short circuit level needs in Scotland. Constraint Management aims to resolve network constraint issues and lower balancing costs. For the most up-to-date information on their progress and to get involved please visit our website.

 Least Worst Weighted Regret (LWWR) this year, academics at the University of Melbourne independently validated the robustness of our *NOA* process and described it as "state of the art planning under uncertainty". In collaboration, we developed a new tool called Least Worst Weighted Regret (LWWR). It provides a sensitivity study of varying the probability of each future energy scenario occurring. We used this tool for the first time this year at the *NOA* Committee, to help improve the robustness of the marginal options presented. You can find out more about LWWR by downloading the report on our website.

• Contract for Difference (CfDs) -

In this year's NOA analysis, we have improved our modelling of forecast constraint costs, to account for wind generators having a Contract for Difference (CfDs). CfDs are the mechanism for subsidising wind, replacing Renewable Obligation Certificates (ROC). This change in subsidy affects the prices wind will bid into the balancing mechanism, and hence affects constraint costs. We have improved our understanding of the effects

that large scale adoption of CfDs may have through: stakeholder engagement with industry and academia; and detailed analysis of historical bid price data. We have modelled all future wind generators in our economic tool to respond as we'd expect from a generator with a CfD. This improves how reflective our modelled cost of constraints are in the medium and longer term, which increases our confidence in the NOA 2020/21 results. We are committed to continuously improving our modelling of the constraint cost impacts from subsidy changes in future NOA iterations. Therefore, we will review our assumptions as more data becomes available.



This chapter highlights the methodology we use for the NOA, and explains the process and economic theory behind our analysis.

The NOA methodology describes how we assess major NETS reinforcements to meet the requirements identified from our analysis of the FES. The latest methodology is published on our website, it also includes the methodologies for interconnection analysis included in Chapter 6 – 'Interconnector analysis'.

/ Methodology / Introduction and the NOA process

In accordance with our licence condition, major NETS reinforcements are defined in paragraph 1.31 of the NOA methodology report as: "a project or projects in development to deliver additional boundary capacity or alternative system benefits, as identified in the Electricity Ten Year Statement or equivalent document".

Some customer connection agreements have major reinforcements as their required enabling works for connection.

If the NOA recommends a change to the delivery of these works, we will work with these customers to identify if any updates are required to their agreement. Their connections will not be delayed.

In December 2020 Ofgem published their final determinations for the new RIIO-2 framework which starts in April 2021. The new framework changes how TOs are funded for future projects. For RIIO-2, projects will be funded by two uncertainty mechanisms:

 The Medium Sized Investment Projects (MSIP) re-opener, provides TOs with an annual opportunity to request funding for projects valued at less than £100 million. The Large Onshore Transmission Investments (LOTI) reopener, assesses larger projects with a value of greater than £100 million.

The LOTI process supersedes the SWW process and the threshold of greater than £100 million is consistent across all TOs.

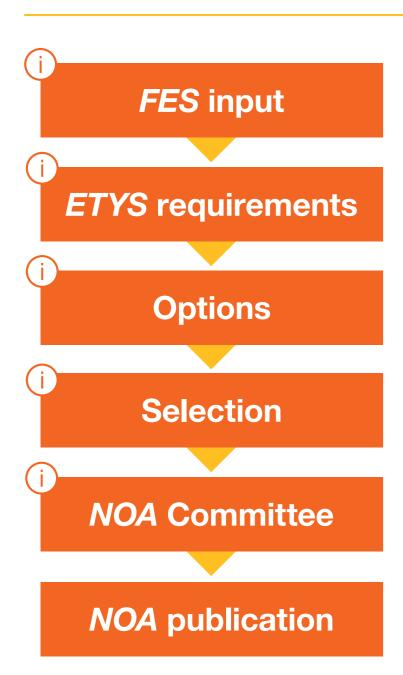
To find out more about the *NOA* process and what the future holds, check out our explanatory videos on YouTube:





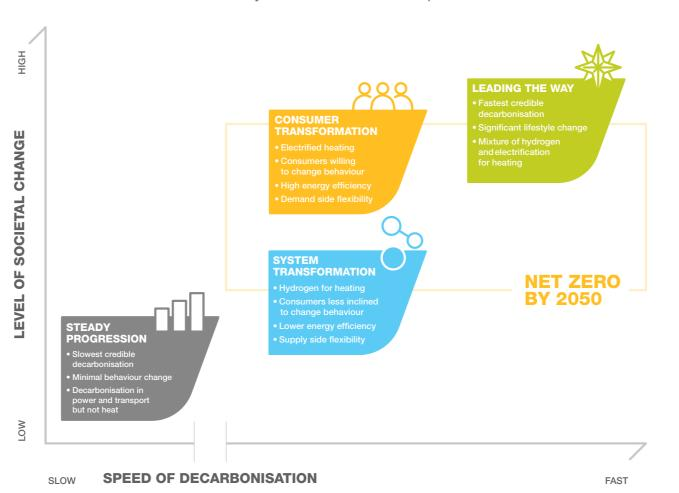


Introduction and the NOA process



Future Energy Scenarios

The first stage of the *NOA* process starts with the *FES*. These are a credible range of future scenarios across the whole energy system and the electricity components form the foundation for our studies and economic analysis. The four scenarios published in 2020 are:



This year, a new set of scenarios were developed through extensive industry collaboration. These have net zero at their core and explore how the level of societal change and speed of decarbonisation could lead to a range of possible future pathways.

COVID-19 impact

COVID-19 will impact many aspects of the future of energy. This year's NOA uses the latest FES 2020 scenarios which, due to the uncertainty and lack of evidence of the pandemic's impact at the time has not been included in the latest FES. With further impacts to be discussed with stakeholders this will form part of the FES 2021 which will affect NOA 2021/22.

Economic analysis theory

It is important to understand why we recommend investment in the transmission network.

The transfer of energy across our network boundaries occurs because generation and demand are usually in different locations.

When the power transfer across a transmission system boundary is above that boundary's capability, our control room must reduce the transfer to avoid overloading the transmission assets. This is called 'constraining' the network.


When this happens, we ask generators on the exporting side of the stressed boundaries to limit their output. To maintain an energy balance, we replace this energy with generation on the importing side. Balancing the network by switching generation on and off costs money, and if we are regularly constraining the network by large amounts, costs begin to accumulate.

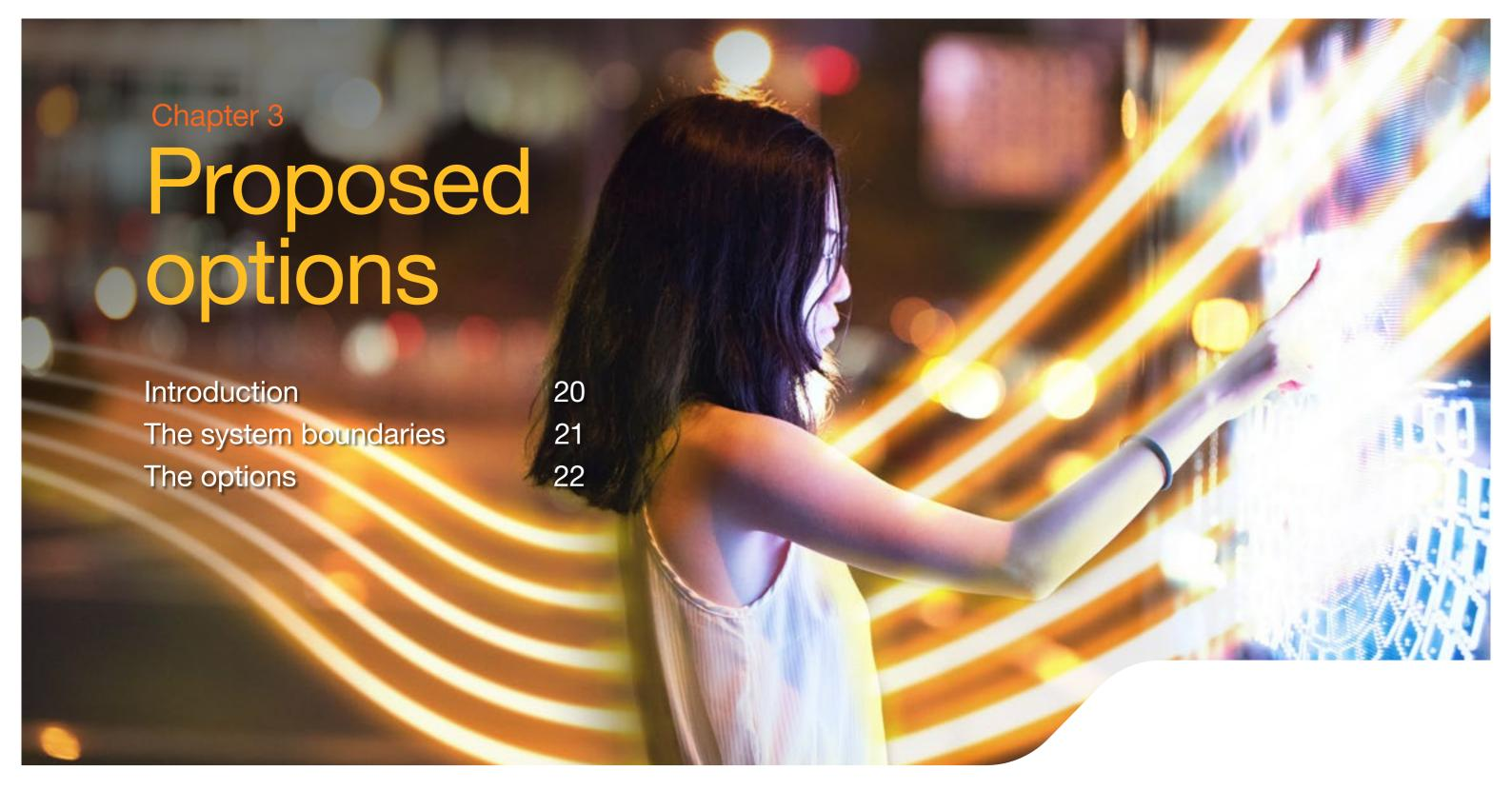
Assessment of future constraint costs is an important factor in our decision-making process. It enables us to evaluate and recommend investments such as adding new overhead lines and underground cables to the network. We call these potential investments 'options' and, although they cost money, they also increase the capability of the network, meaning that more power can be transferred across boundaries without the need to constrain.

We work with the TOs to upgrade the transmission networks at the right time in the right places to give the best balance between investing in the network and constraining it.

You can find out more information about the economic analysis in our full *NOA methodology report* (paragraphs 2.79 to 2.88).

This includes a detailed explanation of the cost-benefit analysis, the single year least worst regret selection process and our economic modelling tool.





NOA / Proposed options / Introduction

This chapter summarises the reinforcement options that could increase the NETS boundary capability. It also provides an overview of the transmission system boundaries we've studied.

For a more detailed boundary description, please read our *ETYS* report. A summary of options that have started the SWW process are included in Appendix B – 'LOTI projects'. A more detailed description of the options, as well as the boundaries can be found in Appendix C – 'List of options'.

Most of the options we've analysed are large asset-based solutions but we've also explored small scale, low-cost solutions. These can include overhead line conductor re-profiling to increase operating temperature limits, or additional cooling. Operational options

usually provide additional transfer capabilities without physically uprating the network. This is normally by operational measures (such as special running arrangements), sometimes with commercial arrangements. We give more details of alternative options in Table 2.2 in the *NOA methodology report*. Our role also includes early development of offshore options in accordance with Part D of licence condition C27. This is so that we can carry out *NOA* analysis of these options. You can find out more about this in 'The options' section of this chapter.



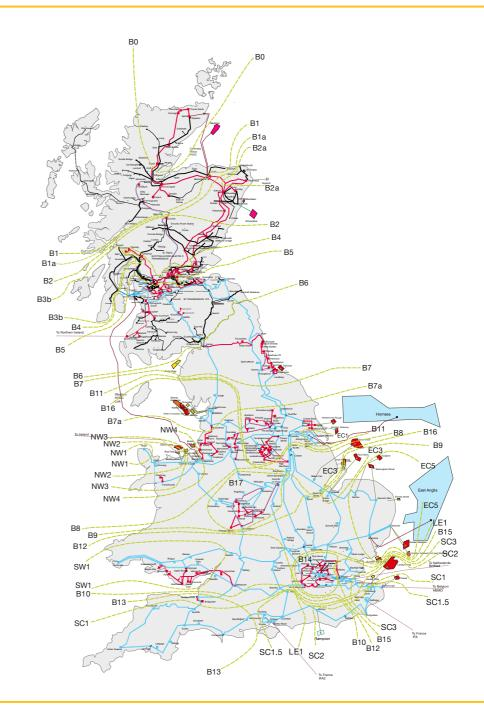
The system boundaries

We use boundaries to represent pinch points on the electricity transmission network. How constrained the boundaries are varies from hour to hour throughout the year. Power flows across the system can be significantly impacted by changing demand and generation patterns.

Over the next 10 years, wind generation is forecast to increase to 40GW across Great Britain with a high concentrationed in Scotland and East Anglia. Demand is predominantly located in the south of the country leading to high north-south power flows with high variability. Interconnectors to other European electricity markets help to manage the electricity network, and increasing volumes of intermittent renewable generation, as well as better security and competition, but may also drive boundary reinforcement.

In the move to net zero over the next decade, the GB Transmission System will face growing needs in several regions by 2030:

- Increasing quantities of wind generation connected across the Scottish networks will more than double the north-to-south transfer.
- A potential growth of over 6GW in lowcarbon generation and interconnectors in the North of England combined with high Scottish generation, will increase transfer requirements in the Midlands.
- A 10GW increase expected in generation coming from offshore wind on the east coast connecting to East Anglia, will increase the need for reinforcement.
- New Interconnectors connecting in the south of the country will also increase the transfer requirements on the network.



We provide an overview of the options in this chapter, with more detail in Appendix C - 'List of options' which is listed according to the option codes we use.

Options fall into two groups: asset-based options; and ESO proposed options. Some seek to use existing assets more intensively, though the costs of doing this can vary widely.

Thermal constraints

Thermal constraints are the most common constraints. The constraint 'bites' when a fault overloads the weakest component on the boundary. As the generation mix changes, even in the course of a single day, the overload can move from one area to another. The size of the overload and how much it moves influences the choice of investment. The cost of the proposed reinforcements, how much benefit they'll provide, and their delivery date also influence the choice. Options that could reduce thermal constraints include, but aren't limited to:



Upgrade existing circuits

Examples include replacing overhead line conductors, replacing sections of cable, or increasing the operating voltage, often from 275kV to 400kV. A cheaper approach where possible is to make the most of the clearance distance between overhead lines and nearby structures, trees and other objects. Adjusting the conductor profile, for instance, by re-tensioning the conductors can maintain the clearance distance while carrying higher flows.



Develop new circuits

This might be offshore High Voltage Direct Current (HVDC) links or new onshore circuits, which often re-use existing assets.



Build a new substation or reconfigure an existing substation

The aim is usually to optimise the flows on a pair of overhead line circuits. When the loading isn't balanced, one side will tend to overload before the other. This is often a result of how the network has been configured to meet previous needs; for instance, the location of generation. Options improve the balance of flows by making the ends of two circuits as connected as possible. New substations and redirecting circuits into existing substations can achieve this. Sometimes fault (or short circuit) levels or other characteristics of the network prevent us from electrically connecting substations at the end of heavily-loaded circuits. Some options replace switchgear and other substation infrastructure to change how we operate the substation and ease the constraint.

Proposed options



Control power flow

If we want to alter the flow on a circuit, in some cases, it's worth investing in suitable equipment. We can use quad boosters (QBs) and series compensation, usually reactors, and we expect new technology to become an option that uses solid-state electronics to control the flows.



Alternative options

These include two categories: operational options and reduced-build options. Where possible, we use low-cost means to control thermal loadings while meeting NETS SQSS requirements. One approach is to reduce the loading on an overloaded circuit after a fault, for example, by quickly reducing generation.

This can be by special arrangement with one or more generators for fast de-load services or an intertrip. Payment for the service is subject to the scale and competitiveness of the market. Another approach is to use dynamic ratings where we monitor a circuit's temperature or its immediate environment. This might allow

us to increase the rating slightly and relieve the constraint.



Voltage and stability constraints

Some of the approaches detailed above affect the transmission system's voltage performance and we need to take this into account when designing the system. We do have means to manage the system voltages using asset- based solutions such as shunt reactors, shunt capacitors, synchronous compensators and static reactive compensators ('STATCOMs', 'SVCs'). We also use commercial solutions by contracting with customers to produce or consume reactive power but this involves an ongoing cost. We can experience stability constraints on weaker parts of the network, particularly when flows are high. Strengthening the network is often necessary but we are exploring other approaches, such as fast intertrips and series capacitors, to improve the boundary capability.



ESO-led commercial solutions

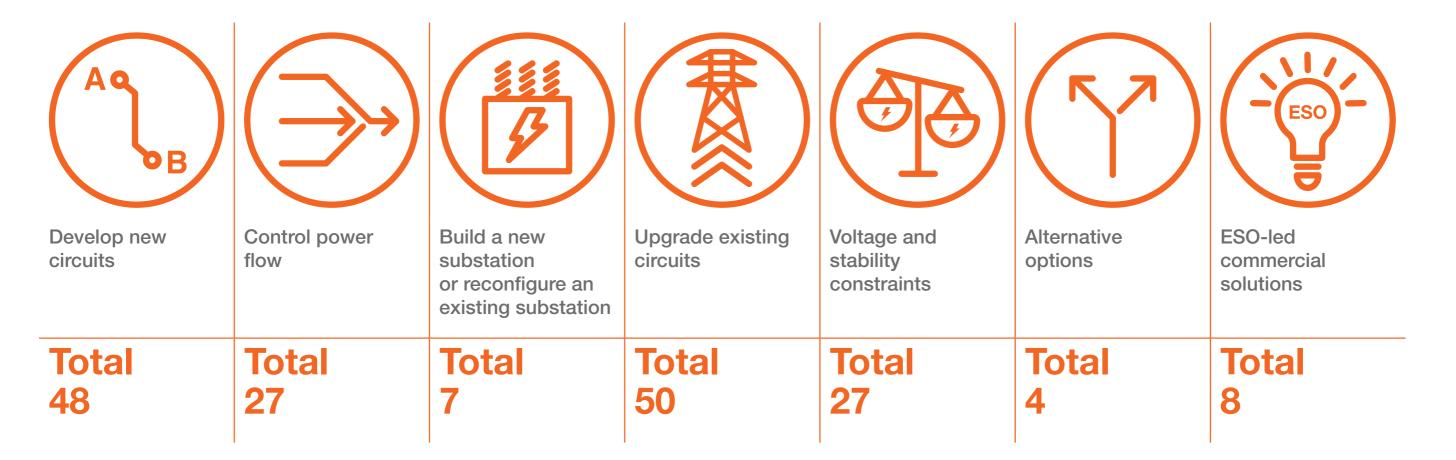
Commercial solutions formed an integral part of our *NOA* analysis. In this assessment, they are included in the same way as asset-based reinforcements and form part of the final 'optimal' paths, depending on where the analysis indicates they are needed.

Commercial solutions can be contracted flexibly and don't have a fixed 'asset life' or duration so we've assessed when to discontinue them. We factor the availability and arming fee into the operational costs based on our historical data.

Commercial solutions aren't free of capital costs, but only need a relatively small initial investment (mostly on communication and control systems). This, together with the flexibility of their contracts, makes commercial solutions a reasonable alternative option.

Figure 3.1 groups the options for this year's *NOA* and gives the total number for each category. Each option has an associated icon which will be used throughout the report.

Figure 3.1 The reinforcement options in their categories.



NOA / Proposed options / The options

171 options submitted for economic analysis.

Excluded options

While this report looks at options that could help meet major NETS reinforcement needs, it doesn't include:

- projects which do not increase the transfer of power across critical system boundaries.
- options that provide benefits, such as voltage control during low demand periods in the summer, but no boundary capability improvement. These will be published separately as part of our NOA Pathfinder projects.
- analysis of options where the costs would be prohibitive for the expected benefits.
- long-term conceptual options submitted by the TOs to support the analysis; this is explained in more detail next.

Long-term conceptual options

We recommend options for the upcoming investment year, and optimum delivery dates over the next few decades. This long-term strategy allows the TOs to evolve and develop their electricity transmission networks to deliver the best value for consumers.

We receive a wide range of options from the TOs for analysis and comparison, which we then assess for cost and benefit. However, development of reinforcement in the network will be a continuous process where the costs for some options in the distant future are unknown. To represent these long-term eventual reinforcements in our economic analysis, the TOs may also provide more conceptualised reinforcements to support the long-term future network.

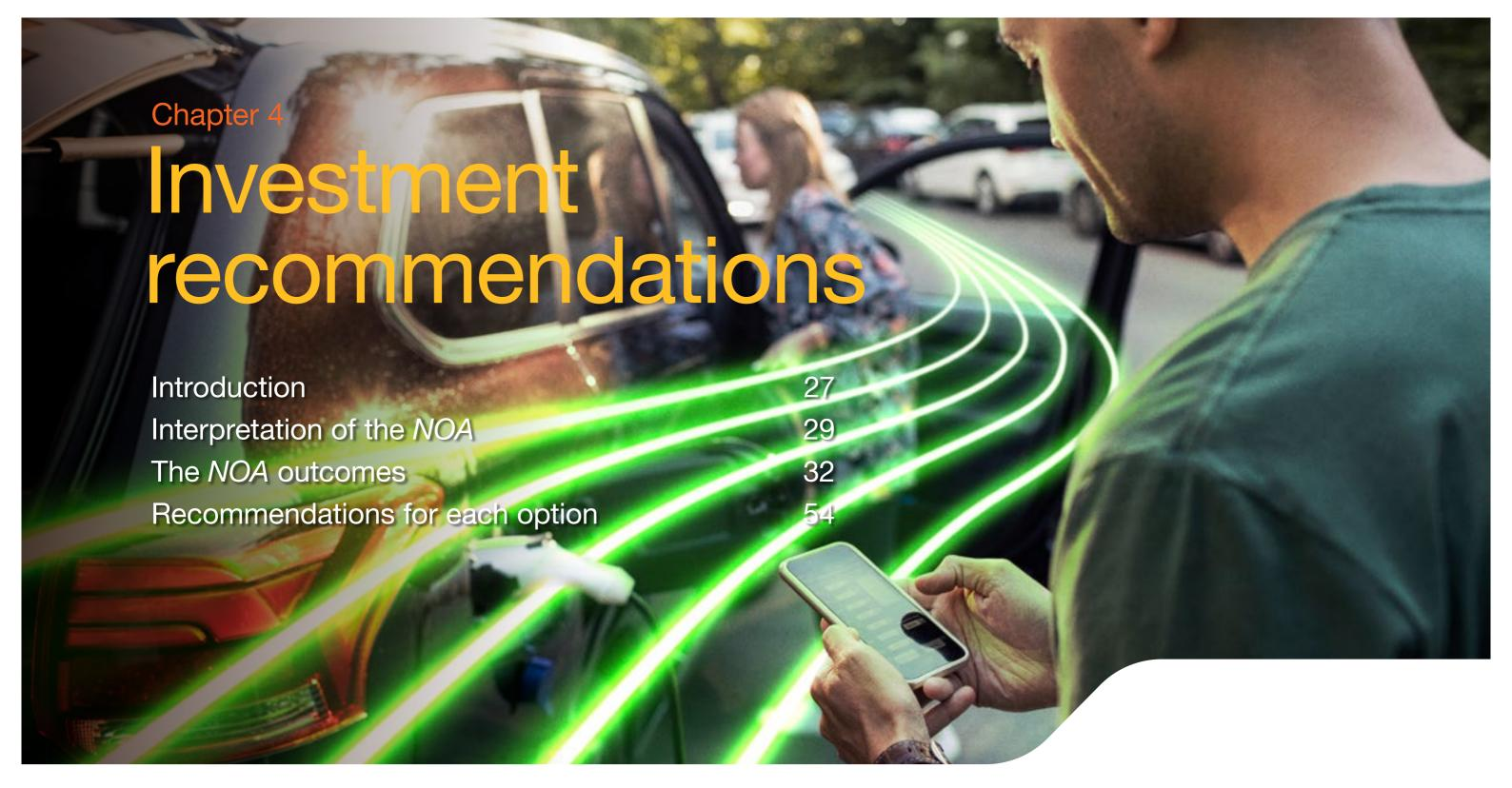
These options are in the very early stages of development and are included in the NOA process as an indicator for additional long-term reinforcement. Due to the conceptual nature of these reinforcements, it is highly likely that their costs are not reflective of the final design. Whilst the NOA will make recommendations on asset-based options, it does not include long-term conceptual options and so their costs are not counted in the overall total CAPEX of the NOA report has recommended reinforcement profile.

Offshore Wider Works

For NOA 2020/21, our approach has been to create conceptual OWW reinforcements that we can test to connect major offshore wind developments while taking account of the commissioning dates of those developments. We have developed a

dedicated chapter to discuss our progress and more information can be found in Chapter 5 - 'Offshore Wider Works'.

There is now a greater drive towards integration due to the expansion of offshore wind, such as round 4. There is also a need to avoid several parties trying to gain consents in the same land corridors to bring their connections to the onshore transmission system. We recently published our final Phase 1 report on the costs and benefits of a more coordinated approach to connecting offshore electricity infrastructure. It includes a report on holistic planning of the offshore transmission network and proposals for changes to the offshore connections regime.



Here we present our investment recommendations from our analysis, which gives the most economic investment strategy for each scenario and enables us to identify our preferred options and the recommended next steps for works in each region.

£183m

Investing £183m this year

Develop 4 ESO-led

commercial solutions

£2.1bn

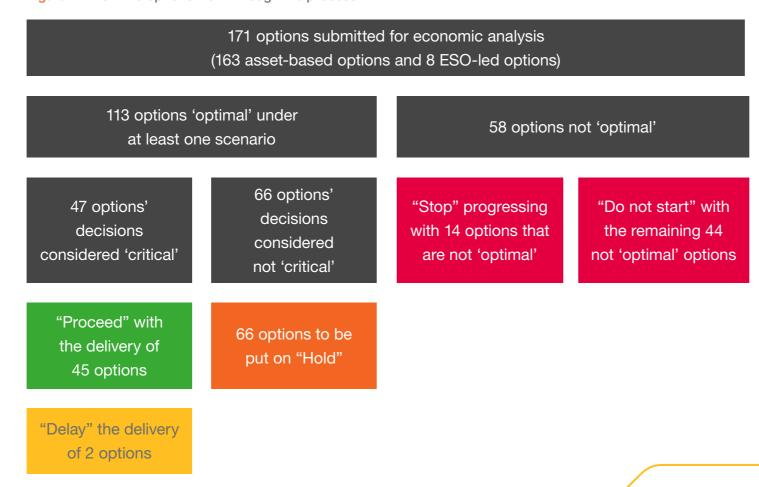
Additional consumer benefit of up to £2.1bn

Through 41 asset-based options £13.9bn

Total cost of £13.9bn

Figure 4.1 Shows an overview of how the options went through the *NOA* process and obtained their recommendations

Figure 4.1 How the options went through the process



Interpretation of the NOA

This section explains how to interpret the *NOA* outcomes, including the economic analysis results and our investment recommendations.

'Optimal' path and optimum delivery date

Our cost-benefit analysis investigates the economic benefits of different combinations of reinforcement options across four Future Energy Scenarios. We identify the single combination that provides the most value for the consumer, which we call the 'optimal' path. A reinforcement on this path is considered 'optimal' if it is in the 'optimal' path on any year in at least one scenario. An option is considered not 'optimal' if it does not appear in any of the 'optimal' paths. The 'optimal' path not only shows the most economic options but also their optimum completion years. If an option's optimum delivery date is its current earliest in service date (EISD) in at least one scenario, it is considered a 'critical' option, as an investment decision must be made by the TOs

and/or relevant parties this year to meet the optimum delivery date. If under all scenarios, the optimum delivery date(s) of an option are later than its EISD, the option is not 'critical' and a decision can be put on hold until there is greater certainty.

'Critical' options' single year least regret analysis

A decision on each 'critical' option must be made this year by the TOs and/or relevant parties, so it is further assessed in our single year least regret analysis. This measures and compares the regret of delivering each 'critical' option against the regret of not delivering it. If a region has multiple 'critical' options, we compare the regret of delivering different combinations.

We always recommend the option, or combination of options, that minimises the levels of regret across all scenarios. If an option is driven by a single scenario, we will further investigate the drivers to ensure we make the right recommendation.

Economic regret

In economic analysis, the regret of an investment strategy is the net benefit difference between that strategy and the best strategy for that scenario. So, under each scenario, the best strategy will have a regret of zero, and the other strategies will have different levels of regret depending on how they compare to the best strategy. We always choose the strategy with the least regret across all scenarios. For more information, see Chapter 2 - 'Methodology'.

Investment recommendations

Interpretation of the NOA

Following the cost-benefit analysis and single year least regret analysis, we present the results to the NOA Committee for additional scrutiny. It focuses on marginal options where recommendations are driven by a single scenario or factor, or are considered sensitive in terms of stakeholder engagement.

The NOA Committee brings expertise from across the ESO, including knowledge on operability challenges, network capability development, commercial operations and insight into future energy landscapes. All options will be allocated to one of the outcomes outlined in the diagram below:

energy landscapes. All options will be allocated to one of the outcomes outlined in the diagram below:

NOA outcome

Work should continue, or start

"Delay"
Delivery should be delayed by one year

"Hold"
Delivery of this option should

Yes

be delayed by at least one year

"Stop"

Delivery should not be continued

"Do not start"
Delivery should not begin

An option we don't recommend to "Proceed" can still be considered in any relevant LOTI assessment.

As our energy landscape is changing, our recommendations for an option may alter accordingly. This means an option we recommended to "Proceed" last year may be recommended for "Delay" this year, and vice versa. The benefit of the single year least regret analysis is that an ongoing project is revaluated each year to ensure its planned completion date remains best for the consumer.

Eligibility for onshore competition

We assess projects recommended for further development in the *NOA* for their eligibility for competition, and undertake the same assessments on future generator and demand connections to the transmission system.

Interpretation of the NOA

This includes options we recommend to "Proceed" this year, SWW or LOTI projects with a Needs Case, and contracted connections.

In the competition assessment, we use three criteria: 'new', 'separable' and 'high value', proposed by Ofgem in their latest guidance, as indicators that an option is eligible for onshore competition. The option must fulfil all criteria to be considered.

- To assess if the option meets the 'new' criterion, we test whether it involves completely new assets or the complete replacement of an existing transmission asset.
- To assess if the option meets the 'separable' criterion, we test whether

new assets can be clearly delineated from other (existing) assets.

 To assess if the option meets the 'high value' criterion, we assess whether the capital expenditure for the assets which meet the new and separable criteria is £100 million or more. We check costs provided by the TOs as part of our NOA process.

The ESO is currently developing the Early Competition Plan, which will set out how competitions could be run to design, build and own transmission assets. If Ofgem decides to introduce the early competition regime, it is proposed that NOA will identify projects that meet the early competition criteria alongside those that meet the late competition criteria. Projects that meet the early competition criteria would begin the competitive process prior to the preliminary works stage of project development. Further information on the early competition plan can be found on our website.



The NOA outcomes

This section presents the results of our economic analysis, investment recommendations, and eligibility for onshore competition.

For each region, we focus on the following aspects to identify our final investment recommendations:

- The 'optimal' paths by scenario, which highlight 'optimal' options and their delivery dates.
- 'Critical' options from the 'optimal' paths and single year least regret analysis, which produce the "Proceed" and "Delay" recommendations.
- Drivers such as system needs or changes to the energy landscape and network.

The main outputs of the economic analysis, including 'optimal' paths and initial investment recommendations, are shown in Table 4.1, Table 4.5 and Table 4.9 for the three regions. The 'optimal' options are listed in four-letter codes (as detailed in Appendix C – 'List of options') with the optimum delivery dates highlighted in different colours for different scenarios. If an option is not in the optimal path of a scenario, no optimum delivery year will be highlighted.

The initial recommendations are indicated by different shadings in Table 4.1, Table 4.5 and Table 4.9. 58 options were not currently 'optimal' under any of the scenarios and are not included. The initial recommendation for those is either "Do not start" or "Stop" if work is already in progress.

The economic analysis and initial recommendations were then further scrutinised by the NOA Committee and the final recommendation for each option is shown on the interactive map in the Recommendations for each option. There may be differences between initial and final recommendations for some options. In the interests of transparency, we publish the minutes from the NOA Committee meetings on our website. A full list of 'optimal' options for each region with descriptions and optimum delivery dates can be found in Recommendations for each option of the report. Some options are marked as 'N/A' as they are not optimal under that particular scenario.

/ Investment recommendations / Scotland and north of England region

Scotland and north of England region

Background setting and context

- Scotland and the north of England is typically an 'exporting' region where installed generation capacity is more than enough to supply the local demand. Larger demand areas lie in central and south of England and so the energy flows across the Scottish and northern English boundaries are predominantly north-to-south, which is the main driver for reinforcements.
- All four scenarios suggest different levels of growth in low-carbon and renewable generation, in addition to new storage and interconnector developments. The similarity is that wind energy is the main contributor. With Leading the Way, System Transformation and Consumer Transformation hitting the net-zero CO₂ target by 2050, these three scenarios will see a much faster build-up of wind and a much higher total installed capacity in Scotland and the north of England.
 As a result, we need more reinforcements

delivered on their EISDs to meet the transfer requirement in those three scenarios.

On the other hand, the Steady Progression scenario which fails to meet the 2050 target is less demanding on transfer capability and therefore fewer reinforcements are required. We include our recommendation and detailed narratives for each of the reinforcements in the 'optimal' path tables. Here are some highlights of our recommendations:

This year several new options were submitted for analysis. These include an additional 2GW eastern HVDC Subsea link from south east Scotland to south Humber region, and several new onshore reinforcements from the south east of Scotland to the north of England and into the midlands facilitating high north to south power flows. For more information about these new options, see TGDC, CMNC, and EDNC on the 'optimal' path tables.

This NOA included 10 eastern subsea HVDC link options between England and Scotland. These fall into four different categories based on their connection locations. From the analysis, we confirmed the need for four subsea links to accommodate the increasing north-to-south flows. These are from:

- South east Scotland to northern England (E2DC)
- North east Scotland to northern England (E4D3)
- North east Scotland to south Humber (E4L5)
- South east Scotland to south Humber (TGDC)

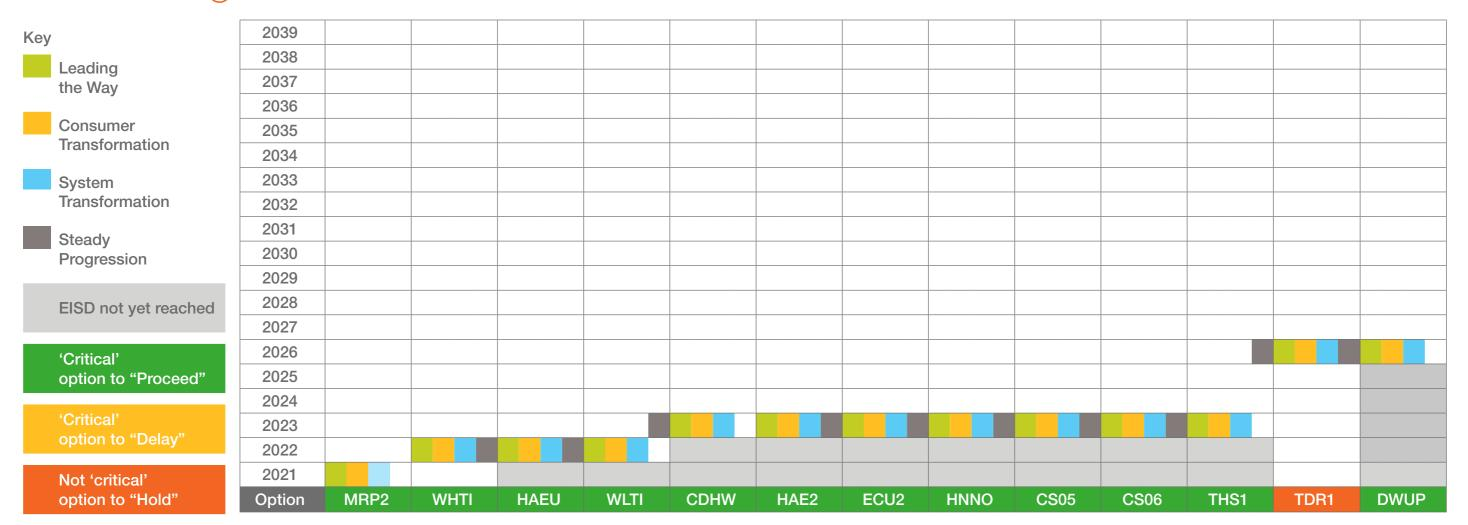
The analysis recommends proceeding with the Torness to Hawthorn Pit option as the first eastern link (E2DC), the Peterhead to Drax option as the second Eastern HVDC link (E4D3) and the north east Scotland to south Humber (E4L5) option as the third link. In addition, due to the high transfer requirement in the north region this year, we see a strong need for a fourth link from south east of Scotland to the South Humber area (TGDC) as well. These options are needed across all scenarios consistently.

We continued to explore how commercial solutions may help further reduce constraint costs. In this *NOA*, our improved methodology means commercial solutions can be decommissioned to reflect a flexible service life. For this year's analysis, the commercial solutions are also split into two stages to allow for a more granular investigation of the benefit required. We found two-stage commercial solutions are beneficial in this region and recommend developing them further.

For more information, see the hover over text for CS05 & CS06 on Table 4.1

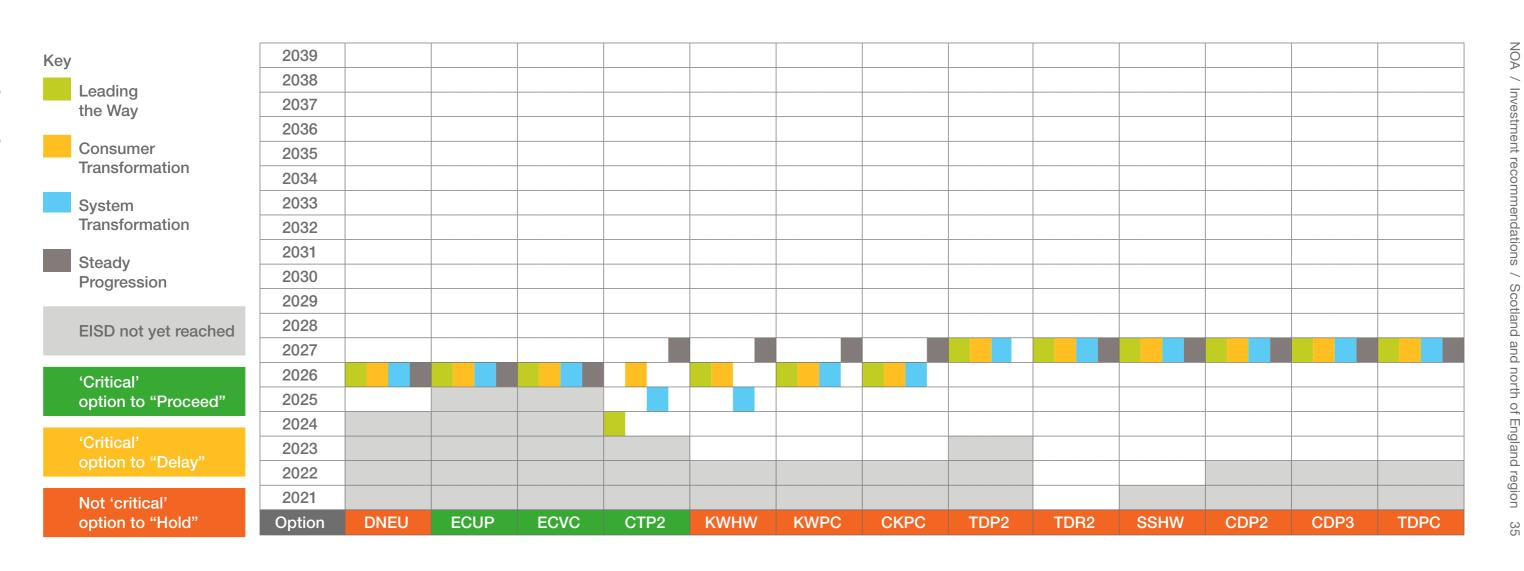
Scotland and north of England region (continued)

Table 4.1 Scotland and the north of England region



Scotland and north of England region

Scotland and north of England region (continued)



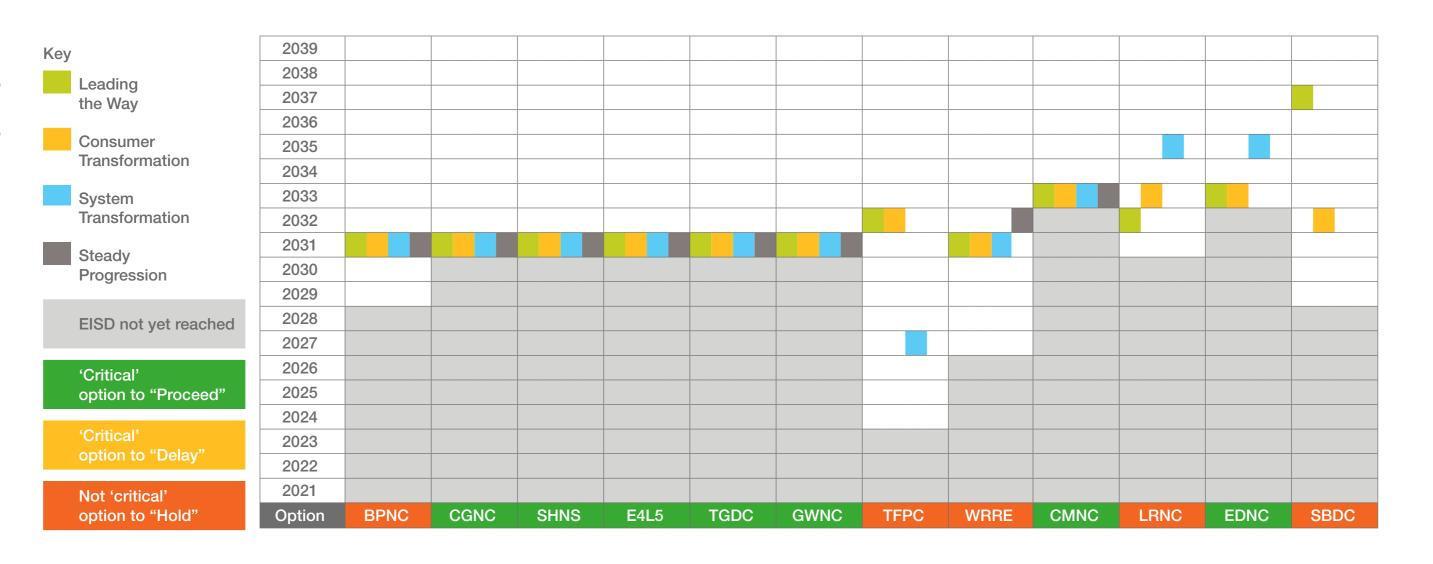
Scotland and north of England region (continued)



/ Scotland and north of England region



/ Scotland and north of England region



/ Scotland and north of England region

For Scotland and the north of England region, we identified 62 'optimal' options as shown in Table 4.1. Their optimum delivery dates are highlighted in different colours for different scenarios.

Of the 62 'optimal' options, 28 are 'critical' in at least one scenario, and can receive "Proceed" or "Delay" recommendations.

The optimum delivery years of the following options are the same as their EISDs across all four scenarios. These 17 options, as seen in Table 4.2, don't need to be assessed in the single year least regret analysis, as progressing them to maintain their EISDs is the optimum course of action under all scenarios.

Table 4.2 'Critical' options in all scenarios in Scotland and north England region						
Code	Option description					
CGNC	A new 400kV double circuit between Creyke Beck and south Humber					
CMNC	South east Scotland to north west England AC onshore reinforcement					
CS05	Commercial solution for Scotland and the north of England - stage 1					
CS06	Commercial solution for Scotland and the north of England - stage 2					
E2DC	Eastern subsea HVDC link from Torness to Hawthorn Pit					
E4D3	Eastern Scotland to England link: Peterhead to Drax offshore HVDC					
E4L5	Eastern Scotland to England 3rd link: Peterhead to south Humber offshore HVDC					
ECU2	East Coast onshore 275kV upgrade					
ECUP	East Coast onshore 400kV incremental reinforcement					
ECVC	Eccles hybrid synchronous compensators and real-time rating system					
GWNC	A new 400kV double circuit between south Humber and south Lincolnshire					
HAE2	Harker supergrid transformer 6 replacement					
HAEU	Harker supergrid transformer 5 and supergrid transformer 9A banking arrangement					
HNNO	Hunterston East-Neilston 400kV reinforcement					
OPN2	A new 400kV double circuit between the existing Norton to Osbaldwick circuit Poppleton and relevant 275kV upgrades					
SHNS	Upgrade substation in south Humber area					
TGDC	Eastern subsea HVDC link from south east Scotland to south Humber					

This leaves 11 options which are 'critical' in some, but not all, scenarios, as seen in Table 4.3, and just over 2048 different possible combinations of the following reinforcements on which we performed the single year least regret analysis. The least regret strategy is to "Proceed" with all critical options except DWN2 -Denny to Wishaw 400kV reinforcement.

Table 4.3 'Critica	' options in at least	one scenario in Scotland	and north England region
--------------------	-----------------------	--------------------------	--------------------------

Code	Option description
BBNC	Beauly to Blackhillock 400kV double circuit addition
BLN2	Beauly to Loch Buidhe 275kV reinforcement
CDHW	Cellarhead to Drakelow circuits thermal uprating
CTP2	Alternative power control device along Creyke Beck to Thornton
DWN2	Denny to Wishaw 400kV reinforcement
DWNO	Denny to Wishaw 400kV reinforcement
DWUP	Establish Denny North-Clydesmill-Wishaw single 400kV circuit from existing 275kV circuits
EDNC	Uprate Brinsworth and Chesterfield to double circuit to 400kV and a new 400kV double circuit between Ratcliffe and Chesterfield
MRP2	Additional power control devices at both Harker and Penwortham
THS1	Installation of a single series reactor at Thornton substation
WLTI	Windyhill-Lambhill-Longannet 275kV circuit turn-in to Denny North 275kV substation

In summary, we recommend progressing with the following reinforcements in Scotland and the north of England region:

Table 4.4 Options to progress in Scotland and north of England region

Code	Option description	To meet its EISD of:
MRP2	Additional power control devices at both Harker and Penwortham	2021
WHTI	Tee-in of the West Boldon to Hartlepool circuit at Hawthorn Pit	2021
CDHW	Cellarhead to Drakelow circuits thermal uprating	2023
HAEU	Harker supergrid transformer 5 and supergrid transformer 9A banking arrangement	2022
WLTI	Windyhill-Lambhill-Longannet 275kV circuit turn-in to Denny North 275kV substation	2022
CS05	Commercial solution for Scotland and the north of England - stage 1	2023
CS06	Commercial solution for Scotland and the north of England - stage 2	2023
ECU2	East Coast onshore 275kV upgrade	2023
HAE2	Harker supergrid transformer 6 replacement	2023
HNNO	Hunterston East-Neilston 400kV reinforcement	2023
THS1	Installation of a single series reactor at Thornton substation	2023
CTP2	Alternative power control device along Creyke Beck to Thornton	2024
DWUP	Establish Denny North-Clydesmill-Wishaw single 400kV circuit from existing 275kV circuits	2026
ECUP	East Coast onshore 400kV incremental reinforcement	2026

Code	Option description	To meet its EISD of:
ECVC	Eccles hybrid synchronous compensators and real-time rating system	2026
E2DC	Eastern subsea HVDC link from Torness to Hawthorn Pit	2027
OPN2	A new 400kV double circuit between the existing Norton to Osbaldwick circuit and Poppleton and relevant 275kV upgrades	2027
DWNO	Denny to Wishaw 400kV reinforcement	2028
E4D3	Eastern Scotland to England link: Peterhead to Drax offshore HVDC	2029
BBNC	Beauly to Blackhillock 400kV double circuit addition	2030
BLN2	Beauly to Loch Buidhe 275kV reinforcement	2030
CGNC	A new 400kV double circuit between Creyke Beck and south Humber	2031
E4L5	Eastern Scotland to England 3rd link: Peterhead to the south Humber offshore HVDC	2031
GWNC	A new 400kV double circuit between south Humber and south Lincolnshire	2031
SHNS	Upgrade substation in the south Humber area	2031
TGDC	Eastern subsea HVDC link from south East Scotland to south Humber	2031
CMNC	South east Scotland to north west England AC onshore reinforcement	2033
EDNC	Uprate Brinsworth and Chesterfield to double circuit to 400kV and a new 400kV double circuit between Ratcliffe and Chesterfield	2033

Eligibility assessment for onshore competition

Following this, we conducted eligibility assessments for onshore competition for all reinforcements recommended to proceed this year in Scotland and the north of England. The following options meet the competition criteria proposed by Ofgem:

- Beauly to Loch Buidhe 275kV reinforcement (BLN2)
- Beauly to Blackhillock 400kV double circuit addition (BBNC)
- Eastern Scotland to England link: Peterhead to Drax offshore HVDC (E4D3)
- Eastern Scotland to England 3rd link: Peterhead to the south Humber offshore HVDC (E4L5)
- Eastern subsea HVDC link from Torness to Hawthorn Pit (E2DC)
- Eastern subsea HVDC link from south east Scotland to south Humber area (TGDC)
- South east Scotland to north west England AC onshore reinforcement (CMNC)
- A new 400kV double circuit between the existing Norton to Osbaldwick circuit and Poppleton and relevant 275kV upgrades (OPN2)
- A new 400kV double circuit between Creyke Beck and the south Humber region (CGNC)
- A new 400kV double circuit between the south Humber area and South Lincolnshire (GWNC)
- Uprate Brinsworth and Chesterfield to double circuit to 400kV and a new 400kV double circuit between Ratcliffe and Chesterfield (EDNC)

The options OPN2 and EDNC would have to be split to meet the competition criterion for separability. We also assessed all new or modified contracted connection projects in this region. We identified the following projects which meet the competition criteria proposed by Ofgem:

- 2nd Shetland HVDC link Kergord Rothienorman
- Dounreay Orkney 220kV Subsea HVAC Cable link 1
- Dounreay Orkney 220kV Subsea HVAC Cable link 2
- Western Isles Beauly HVDC link
- Skye 2nd Circuit reinforcement
- North Argyll substation
- North Argyll Craig Murrail 275kV Operation
- Glenmuckloch to ZV Route reinforcements

The Orkney and Western Isles links are current SWW projects led by SHE Transmission. Please see Ofgem's website for more information and updates on these projects. The second Shetland link and second Orkney link are not at present live projects and have yet to progress to their LOTI stage. The Argyll and Skye projects are proposed for connections with the latter having non-load asset replacement aspects and each at varying stages of development.

The south and east England region

Background setting and context

The south and east region includes East Anglia and London, touches the Midlands and stretches along the south coast to Devon and Cornwall. The region has a high concentration of power demand and generation, with high demands in London and increased generation capacity in East Anglia and the Thames Estuary. The south coast has several interconnectors that influence power flows in the region through the import and export of power with Europe.

south and east England region

/ Investment recommendations

Offshore renewable generation is expected to grow in East Anglia and more interconnectors will be commissioned in the south coast and East Anglia. Combined with the increase in renewable generation in other parts of the country, we expect that the main driver of constraints in the long term will be the north-to-south flows through the region, as well as the flows through and across the East Anglia area.

We have included our recommendation and detailed narratives for each of the reinforcements in Table 4.5. Highlights of our recommendations include:

- BTNO, a new double circuit in East Anglia, supports the export of power out of the area and reinforces the south east area. BTNO continues to be 'critical' in all scenarios due to high exports from East Anglia.
- SCD1 that builds an offshore HVDC link between Suffolk and Kent and bypasses the most constrained areas. As the HVDC link can be configured to transfer power in both directions, it can benefit multiple areas in the south and east region. SCD1 continues to be 'critical' in two scenarios and 'optimal' in all.
- HWUP that upgrades one of the transmission routes that feeds power into London and onwards to the south coast interconnectors.

 A set of three new transmission routes (options AENC, ATNC and TENC) that facilitate power flows from East Anglia to the south coast.

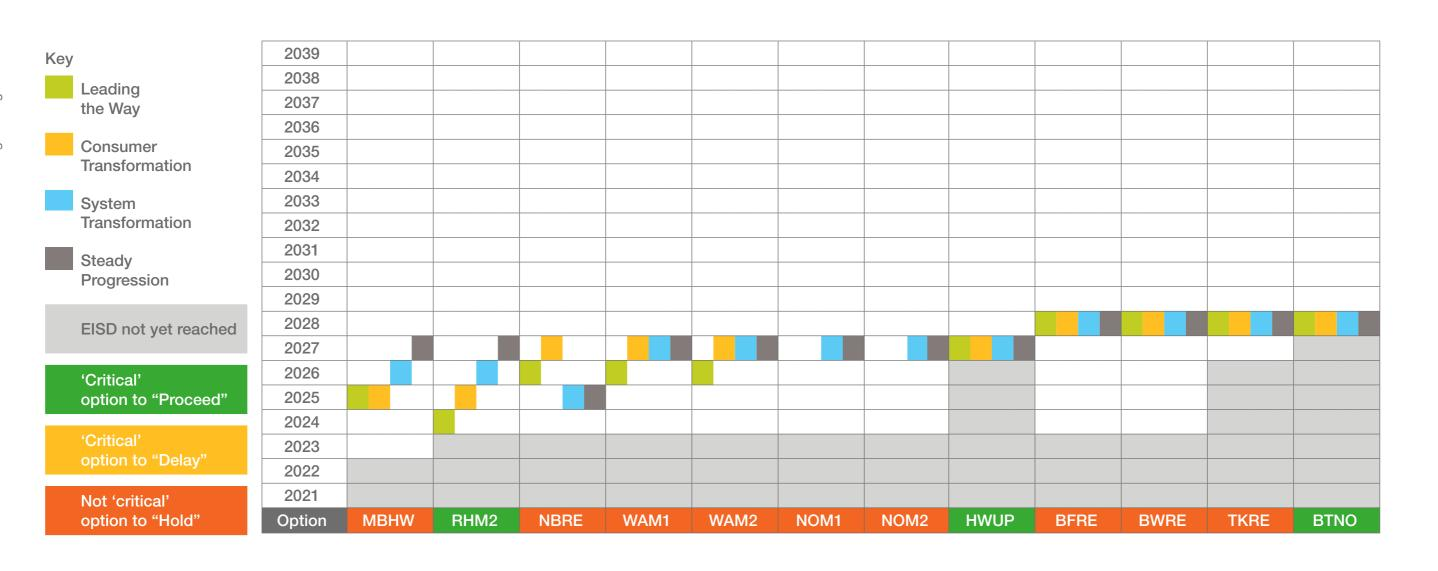
Furthermore, we found that CS07 and CS08, two ESO-led commercial solutions for the East Anglia area, provide economic benefit in our assessment. Commercial solutions use operational measures from commercial providers to increase the volume of power that can be securely transferred through an area. CS07 was required in the 'optimal' paths in three of the scenarios while the CS08 was required in only two of them. These options are at an early stage of development.

Due to the proximity of many options and the large number of new generation connection works in the region, the necessary access to the network in order to deliver our recommendations is expected to be challenging. Recognising this, we have identified several options whose delivery plans should be co-optimised to facilitate the recommendations and the 'optimal' years outlined by NOA 2020/21. A detailed delivery plan for these options should be developed and submitted for the NOA 2021/22 assessment for the recommendations to be upheld. This is a necessary step to ensure the efficient, economic and coordinated planning of the future electricity transmission system.

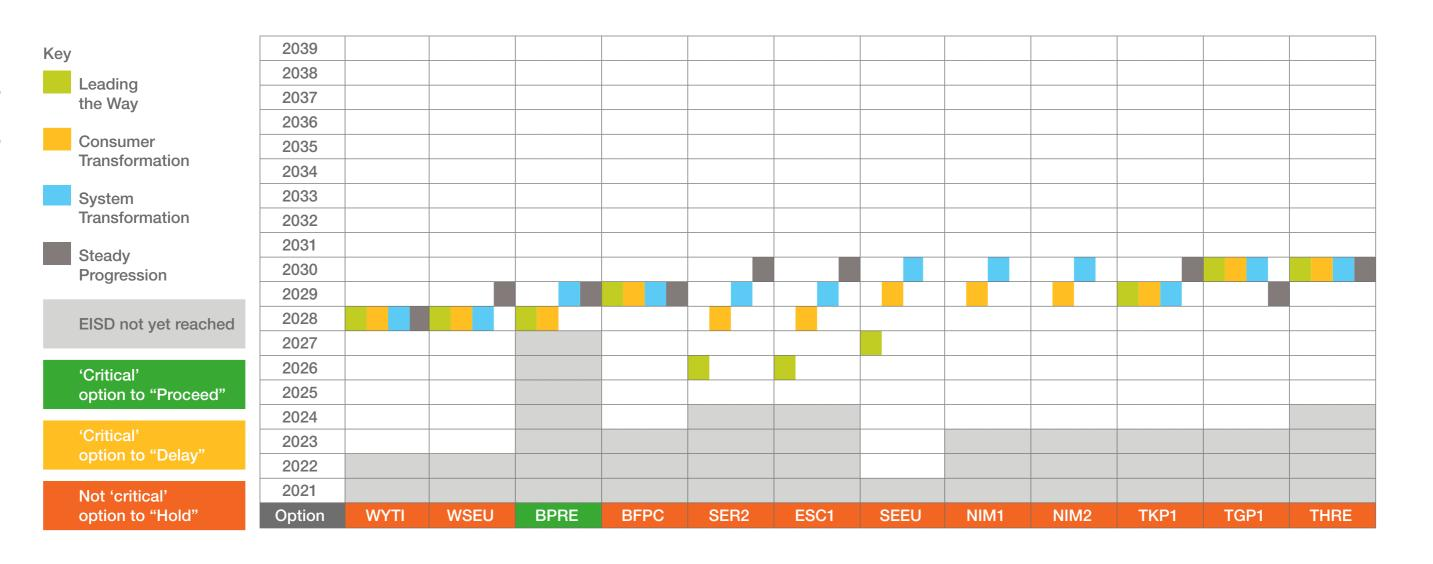
Table 4.5 The south and east England region



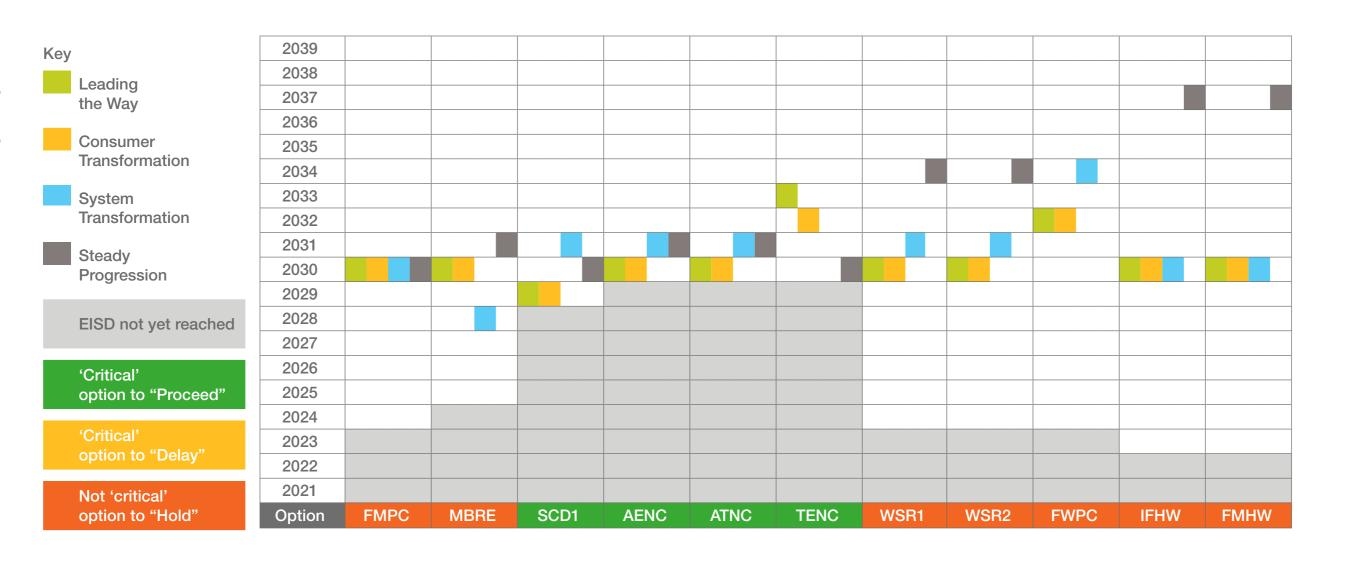
NOA



NOA



NOA



For the south and east England region, we identified 47 'optimal' options as shown in Table 4.5. Their optimum delivery dates are highlighted in different colours for different scenarios.

Of the 47 'optimal' options, 13 are 'critical' in at least one scenario but they have optimum delivery years later than their EISD in some of the scenarios. The 11 asset based options from these could offer 2048 different

combinations of "Proceed" or "Delay".

The optimum delivery years for 4
options are the same as their EISDs
across all four scenarios.

These 4 options, as seen in Table 4.6, don't need to be assessed in the single year least regret analysis, as progressing them to maintain their EISDs is the optimum course of action under all scenarios.

Table 4.6 'Critical' options in all scenarios in the south and east England region

Code	Option description
RTRE	Reconductor remainder of Rayleigh to Tilbury circuit
CTRE	Reconductor remainder of Coryton South to Tilbury circuit
HWUP	Uprate Hackney, Tottenham and Waltham Cross 275kV to 400kV
BTNO	A new 400kV double circuit between Bramford and Twinstead

This leaves 13 'critical' options, as seen in Table 4.7, where the least regret strategy is "Proceed" with all options.

Table 4.7 'Critical' options in at least one scenario in the south and east England region

Code	Option description			
BMM2	225MVAr MSCs at Burwell Main			
PEM1	225MVAr MSCs at Pelham			
PEM2	225MVAr MSCs at Pelham			
RHM1	225MVAr MSCs at Rye House			
RHM2	225MVAr MSCs at Rye House			
SER1	Elstree to Sundon reconductoring			
BPRE	Reconductor the newly formed second Bramford to Braintree to Rayleigh Main circuit			
SCD1	New offshore HVDC link between Suffolk and Kent option 1			
AENC	A new 400kV double circuit in north East Anglia			
ATNC	A new 400kV double circuit in south East Anglia			
TENC	Thames Estuary reinforcement			
CS07	Commercial solution for East Anglia - stage 1			
CS08	Commercial solution for East Anglia - stage 2			

In summary, we recommend progressing with the following reinforcements in the south and east England region:

Table 4.8 Options to progress in south and east England region

Code	Option description	To meet its EISD of:
RTRE	Reconductor remainder of Rayleigh to Tilbury circuit	2021
BMM2	225MVAr MSCs at Burwell Main	2022
CTRE	Reconductor remainder of Coryton South to Tilbury circuit	2022
CS07	Commercial solution for East Anglia - stage 1	2024
CS08	Commercial solution for East Anglia - stage 2	2024
PEM1	225MVAr MSCs at Pelham	2024
PEM2	225MVAr MSCs at Pelham	2024
RHM1	225MVAr MSCs at Rye House	2024
RHM2	225MVAr MSCs at Rye House	2024

Code	Option description	To meet its EISD of:
SER1	Elstree to Sundon reconductoring	2024
HWUP	Uprate Hackney, Tottenham and Waltham Cross 275kV to 400kV	2027
BPRE	Reconductor the newly formed second Bramford to Braintree to Rayleigh Main circuit	2028
BTNO	A new 400kV double circuit between Bramford and Twinstead	2028
SCD1	New offshore HVDC link between Suffolk and Kent option 1	2029
AENC	A new 400kV double circuit in north East Anglia	2030
ATNC	A new 400kV double circuit in south East Anglia	2030
TENC	Thames Estuary reinforcement	2030

Eligibility assessment for onshore competition

Following this, we conducted an eligibility assessment for onshore competition for all reinforcements recommended to "Proceed" this year in the south and east of England region. We identified the following options that meet the competition criteria proposed by Ofgem:

- A new 400kV double circuit between Bramford and Twinstead (BTNO)
- A new 400kV double circuit in north East Anglia (AENC)
- A new 400kV double circuit in south East Anglia (ATNC)
- Thames Estuary reinforcement (TENC)
- New offshore HVDC link between Suffolk and Kent option 1 (SCD1)

The west re

Background setting and context

The west region includes north Wales and south Wales. Both the volume and timing of the constraints in this region are heavily dependent on the local generation profile that is forecast across the four scenarios.

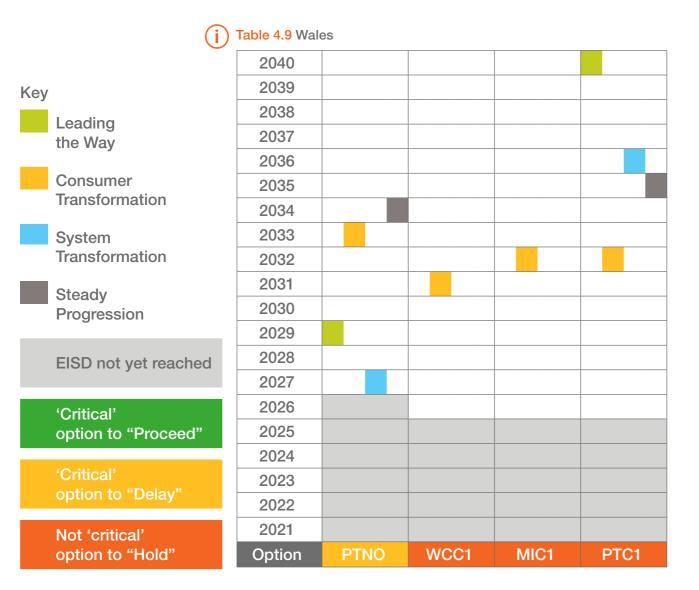
In early years, north Wales experiences similar levels of flow both into and out of the region. A large volume of offshore wind capacity is forecasted to connect in the region in all four scenarios throughout the late 2020s and early 2030s. A mixture of biomass, solar and nuclear capacity is also expected to connect into the region which results in predominantly high flows out of the north Wales region, towards demand centres in the Midlands. This rise in export flows results in the requirement for reinforcements on the North Wales boundary in all four scenarios.

South Wales is typically an exporting region although there are some larger demand centres, such as Cardiff, Swansea and surrounding industry. Generation types in south Wales include wind, solar and gas plant. Some plants are due to close in the region, but new generation capacity is expected to connect in the future. The Consumer Transformation scenario experiences the highest growth in capacity in the region, which mainly consists of tidal generation capacity.

Here are some highlights of our recommendations:

- There was a total of 4 options studied in Wales in NOA 2020/21, all of which are 'optimal' in at least one scenario.
- There is a requirement to reinforce the North Wales boundary in all four scenarios.
 This requirement is driven by the build-up in generation capacity behind the boundary.
- The South Wales boundary requires reinforcing in one scenario, Consumer Transformation, which has the highest generation - including the earlier connection of tidal generation.

Wales (continued)



In Wales, we identified 4 optimal options as shown in Table 4.9.

Their optimum delivery dates are highlighted in different colours for different scenarios.

Of the 4 'optimal' options, one option, PTNO, was identified as 'critical'. No options in Wales had optimum delivery years the same as their EISDs across all four scenarios.

Clean Energy Package

Regulation (EU) 2019/943 on the internal market for electricity (recast) as retained in UK law, also known as the Clean Energy Package, places requirements in Article 13 on planners and operators of networks.

The requirement, as part of the network planning process, is to limit the redispatch of generation from renewable sources to 5%, unless there is more than 50% of total energy being produced from renewable and high-efficiency cogeneration.

From the analysis as part of NOA 2020/21, in all scenarios we reach the 50% threshold in renewables and high-efficiency cogeneration this decade (Leading the Way 2024, Consumer Transformation and System Transformation 2025, and Steady Progression 2028). In terms of the quantity of redispatch, the figure is below or just above the threshold, but within the tolerance of the future energy scenarios and our modelling approach. The NOA itself provides recommendations for transmission

investment to reduce redispatch but is limited by the options brought forward by the TOs and when these options can be delivered on to the network. In addition, in this year's analysis only two options received a "Delay" recommendation and neither of these options have EISDs which would have affected the results of the Clean Energy Package analysis. The two options are:

- Denny to Wishaw 400kV reinforcement (DWN2)
- North Wales reinforcement (PTNO)

The "Proceed" options help to reduce the energy to be redispatched from renewable sources.



Recommendations for each option

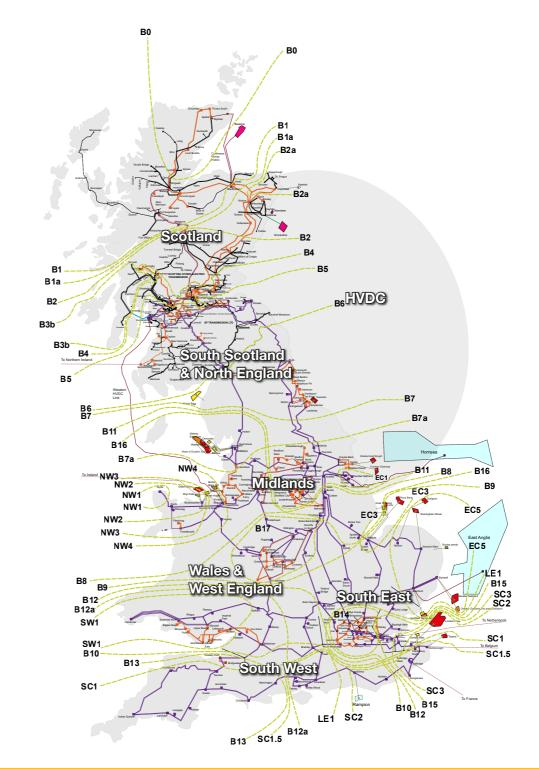
This section presents the recommendation for each option assessed in NOA 2020/21.

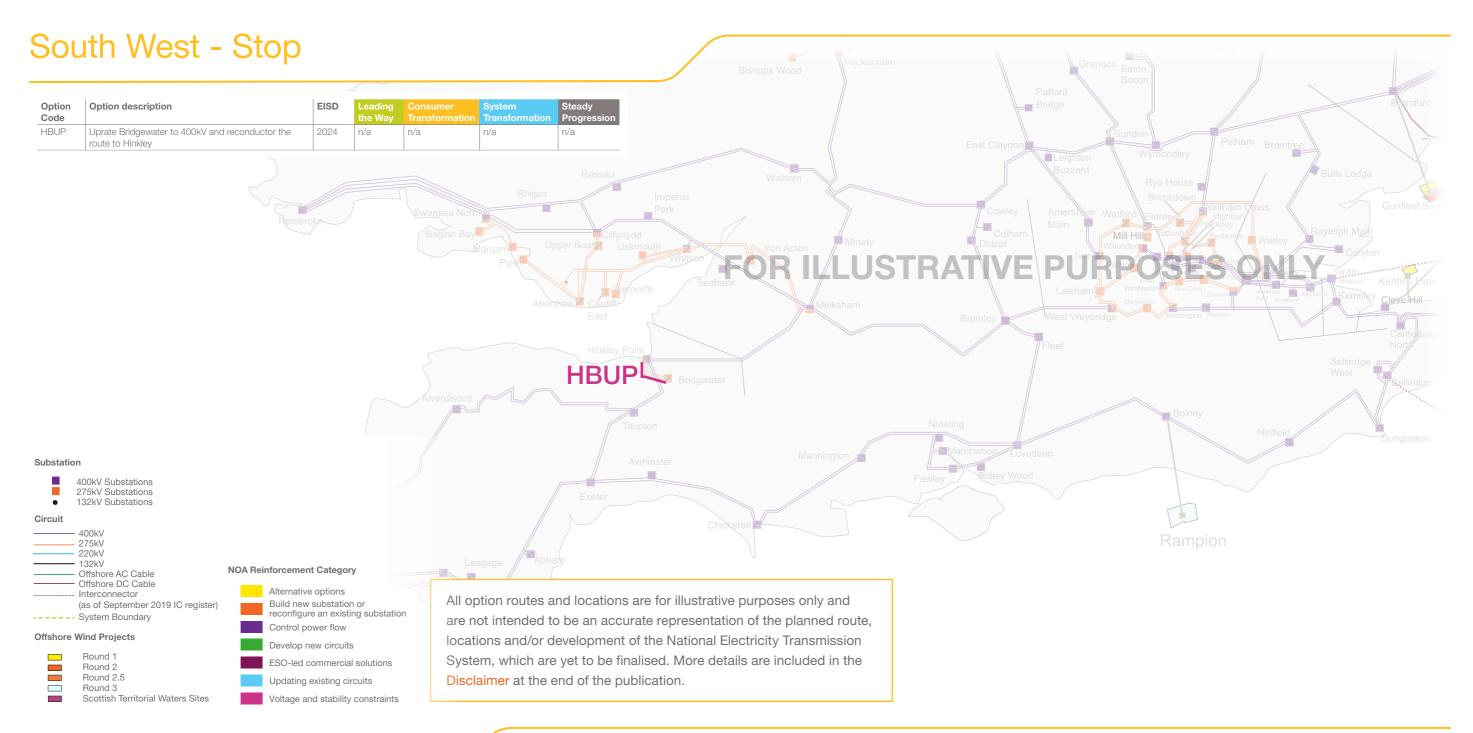
Here we highlight the options and their optimum delivery dates across the different scenarios. For a better understanding of how we make our NOA recommendations please refer to the flow diagram on page 30.

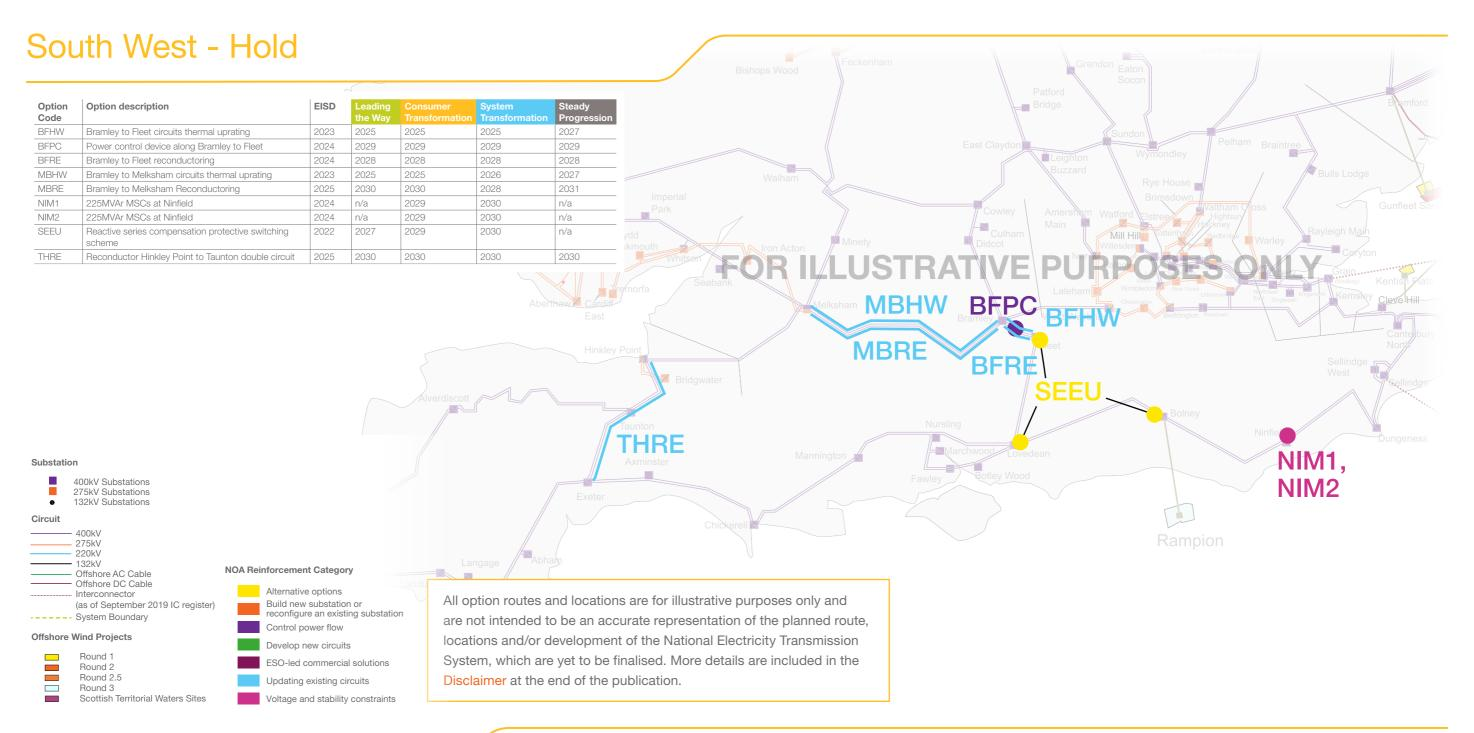
The following section provides a visual representation of the options and their recommendations. Options that have received a recommendation of "Do not start" are not shown in the visualisation as we currently do not see a future need for these reinforcements. To view these, and the full list of all the options and their recommendations, navigate to Table A.1, Table A.2 and Table A.3 in Appendix A – 'Economic analysis results'.

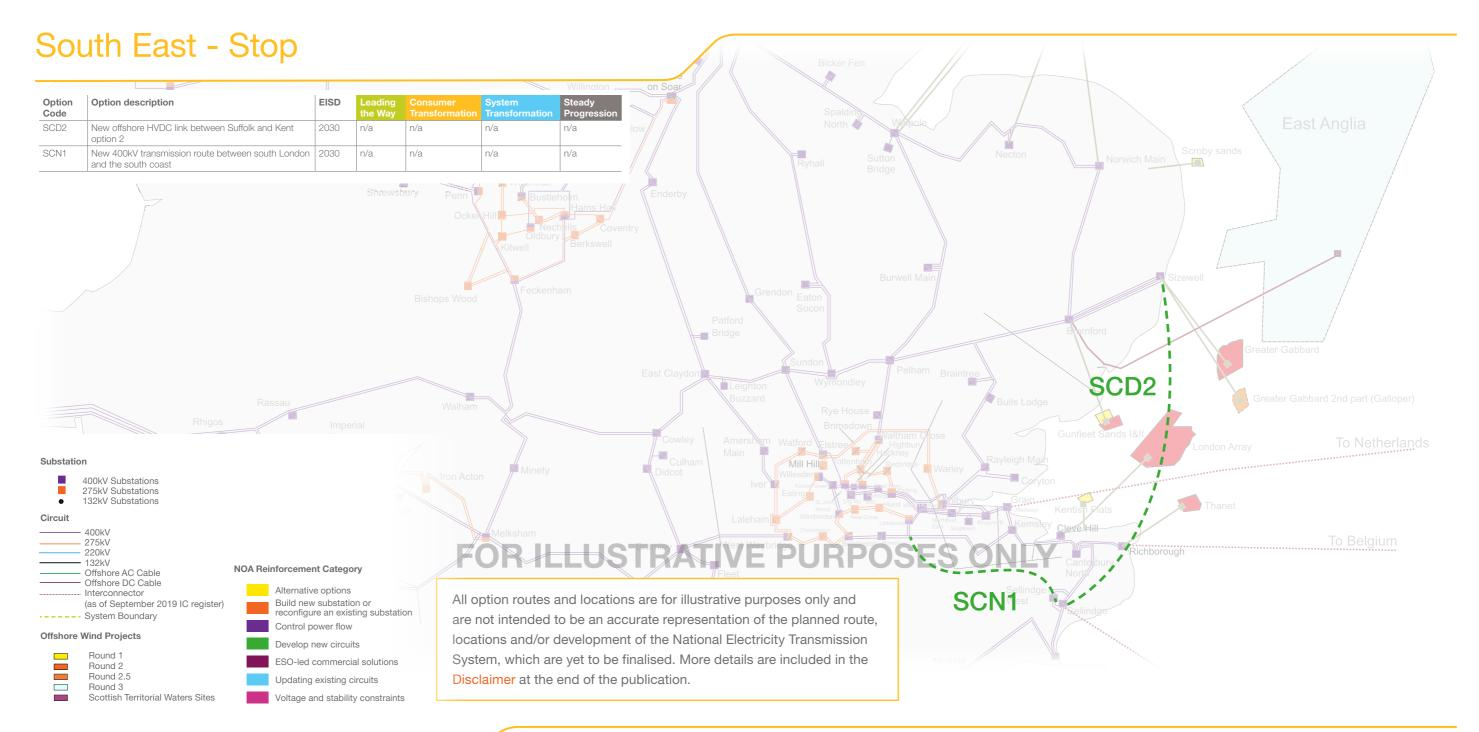
Disclaimer

All option routes and locations are for illustrative purposes only and are not intended to be an accurate representation of the planned route, locations and/or development of the National Electricity Transmission System, which are yet to be finalised. More details are included in the Disclaimer at the end of the publication.

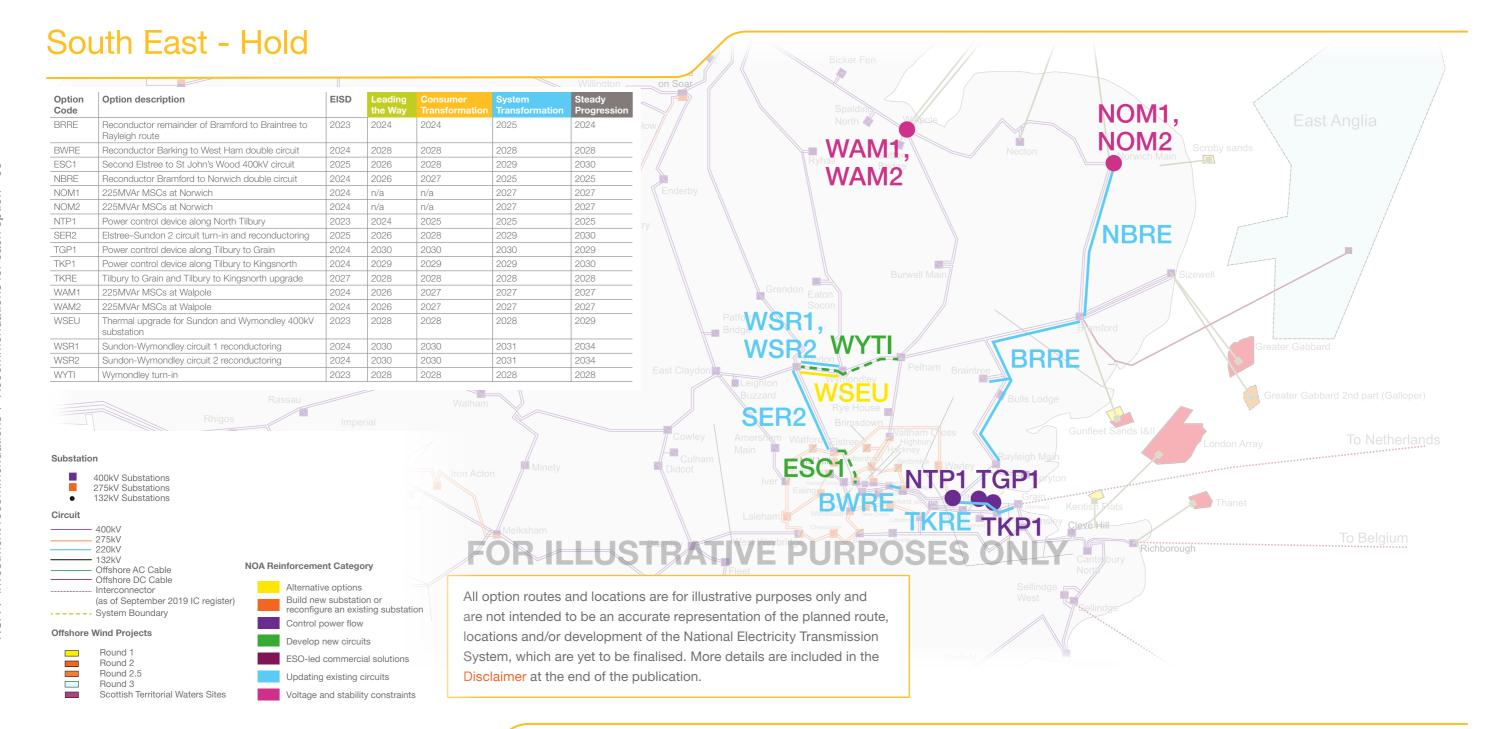








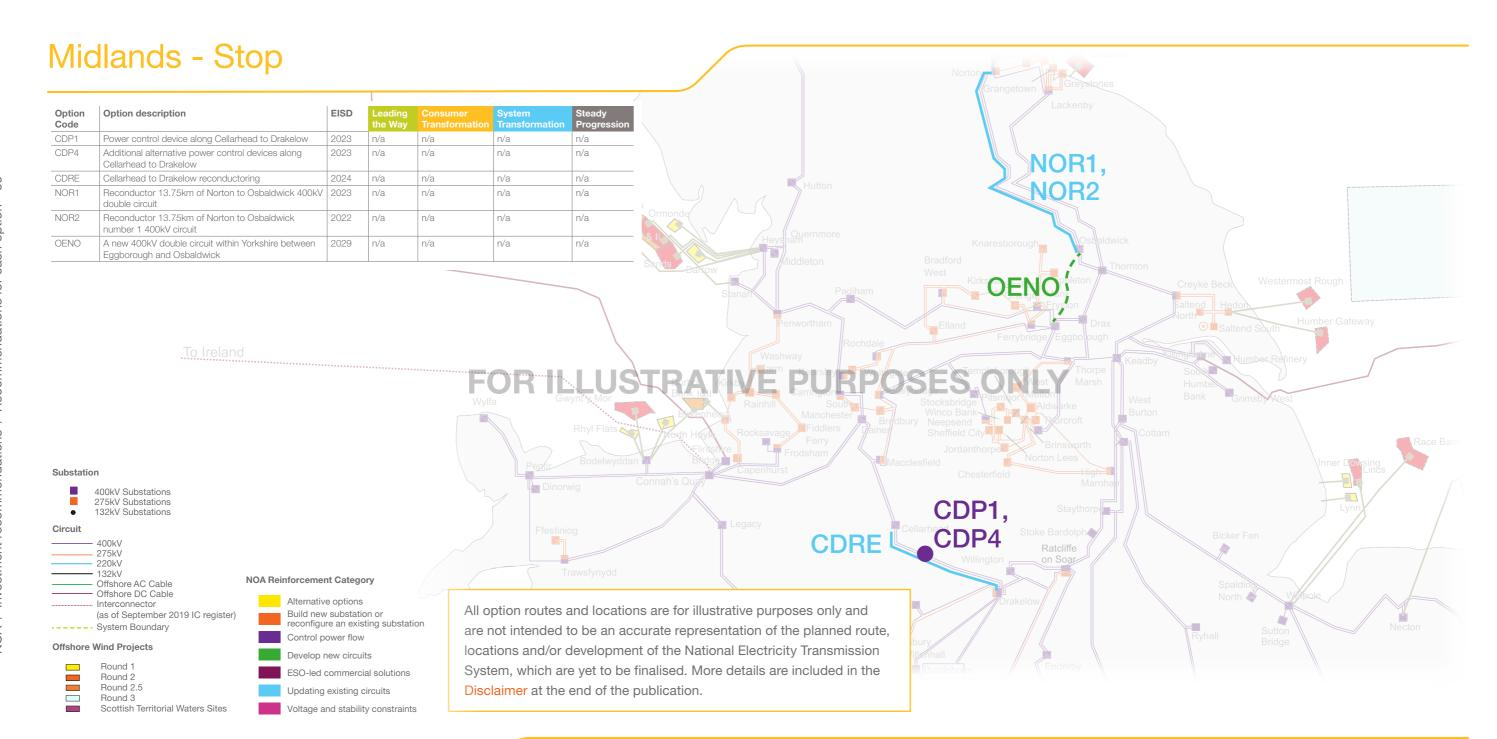
NOA



NOA

South East - Proceed Option Option description EISD Code **AENC** 2031 A new 400kV double circuit in north East Anglia 2030 2030 2030 2031 ATNC A new 400kV double circuit in south East Anglia 2030 2030 2030 2031 2031 BMM2 225MVAr MSCs at Burwell Main 2024 2022 2022 2022 2022 **BPRE** Reconductor the newly formed second Bramford to 2028 2028 2028 2029 2029 Braintree to Rayleigh Main circuit BTNO A new 400kV double circuit between Bramford 2028 2028 2028 2028 2028 and Twinstead **AENC** CS07 Commercial solution for East Anglia - stage 1 2024 2025 2024 2024 n/a CS08 Commercial solution for East Anglia - stage 2 2024 2024 2024 n/a n/a BMM2 CTRE Reconductor remainder of Corvton South to 2022 2022 2022 2022 2022 Tilbury circuit HWUP Uprate Hackney, Tottenham and Waltham Cross 2027 2027 2027 2027 2027 275kV to 400kV **BTNO** PEM1 225MVAr MSCs at Pelham 2024 2024 2024 2025 2025 PEM1, PEM2 225MVAr MSCs at Pelham 2024 2024 2024 2025 2025 RHM1 2024 2026 225MVAr MSCs at Rye House 2024 2025 2026 PEM2 RHM2 2024 2024 2025 2026 2027 225MVAr MSCs at Rye House BRRE RTRE Reconductor remainder of Rayleigh to Tilbury circuit 2021 2021 2021 2021 SCD1 New offshore HVDC link between Suffolk and Kent 2029 2029 2029 2031 2030 RHM1, RHM2 option 1 **HATNC** SER1 Elstree to Sundon reconductoring 2024 2024 2025 2025 2025 SER1 TENC Thames Estuary reinforcement 2030 2033 2032 n/a 2030 Substation 400kV Substations 275kV Substations 132kV Substations Circuit - 400kV __ 275kV FOR ILLUSTRATIVE PURPOSES 220kV - 132kV **NOA Reinforcement Category** Offshore AC Cable Offshore DC Cable Alternative options Interconnector All option routes and locations are for illustrative purposes only and (as of September 2019 IC register) Build new substation or reconfigure an existing substation ---- System Boundary are not intended to be an accurate representation of the planned route, Control power flow Offshore Wind Projects locations and/or development of the National Electricity Transmission Develop new circuits Round 1 System, which are yet to be finalised. More details are included in the ESO-led commercial solutions Round 2 Round 2.5 Updating existing circuits Disclaimer at the end of the publication. Round 3 Voltage and stability constraints Scottish Territorial Waters Sites





each option

Midlands - Hold Option description EISD Leading Consumer Option System Code CBEU 2027 Creyke Beck to Keadby advance rating 2023 2027 2027 2027 CDP2 Power control device along Cellarhead to Drakelow 2023 2027 2027 2027 2027 NOR4, NOPC • CDP3 2027 2027 Additional alternative power control devices along 2023 2027 2027 Cellarhead to Drakelow NOR5 CKPC Power control device along Creyke Beck to Keadby to 2023 2026 2026 2026 2027 CRPC Power control device along Cottam to West Burton 2030 2030 2029 CWPC Power control device along Cottam to West Burton 2023 2029 2029 2029 2027 TDPC, DEPC Power control device along Drax to Eggborough 2023 2027 2027 2027 2029 KWHW Keadby to West Burton circuits thermal uprating 2023 2026 2025 2027 TDR1, TDP2 **KWPC** 2026 2026 2027 Power control device along Keadby to West Burton 2023 2026 2033 2035 LRNC South Lincolnshire to Rutland reinforcement 2031 2032 n/a NOPC Power control device along Norton to Osbaldwick 2023 2031 2031 2031 2031 **PWMS** Reconductor 13.75km of Norton to Osbaldwick 2023 2031 2031 2031 2031 DEPC number 2 400kV circuit • CKPC NOR5 Reconductor 13.75km of Norton to Osbaldwick 2027 2027 2023 2027 2027 number 1 400kV circuit to a higher rated conductor PWMS Two 225MVAr MSCs at Penwortham 2024 2027 2027 2027 2027 TDP2 Additional power control device along Drax to 2024 2027 2027 2027 n/a **TDPC** Power control device along Drax to Eggborough 2023 2027 2027 2027 2027 TDR1 Reconductor Drax to Thornton circuit 2 2021 2026 2026 2026 2026 **CWPC** TDR2 Reconductor Drax to Thornton circuit 1 2021 2027 2027 2027 2027 2032 Reconductor West Burton to Ratcliffe-on-Soar circuit 2027 2031 WRRE Substation WRRE. 400kV Substations FOR ILLUSTRATIVE PURPOSES 275kV Substations 132kV Substations Circuit 400kV _ 275kV CRPC CDP2, 220kV - 132kV **NOA Reinforcement Category** Offshore AC Cable CDP3 Offshore DC Cable Alternative options Interconnector All option routes and locations are for illustrative purposes only and LRNC Build new substation or reconfigure an existing substation (as of September 2019 IC register) ---- System Boundary are not intended to be an accurate representation of the planned

route, locations and/or development of the National Electricity

are included in the Disclaimer at the end of the publication.

Transmission System, which are yet to be finalised. More details

NOA 2020/21 recommendations

Scottish Territorial Waters Sites

Offshore Wind Projects

Round 1

Round 2 Round 2.5

Round 3

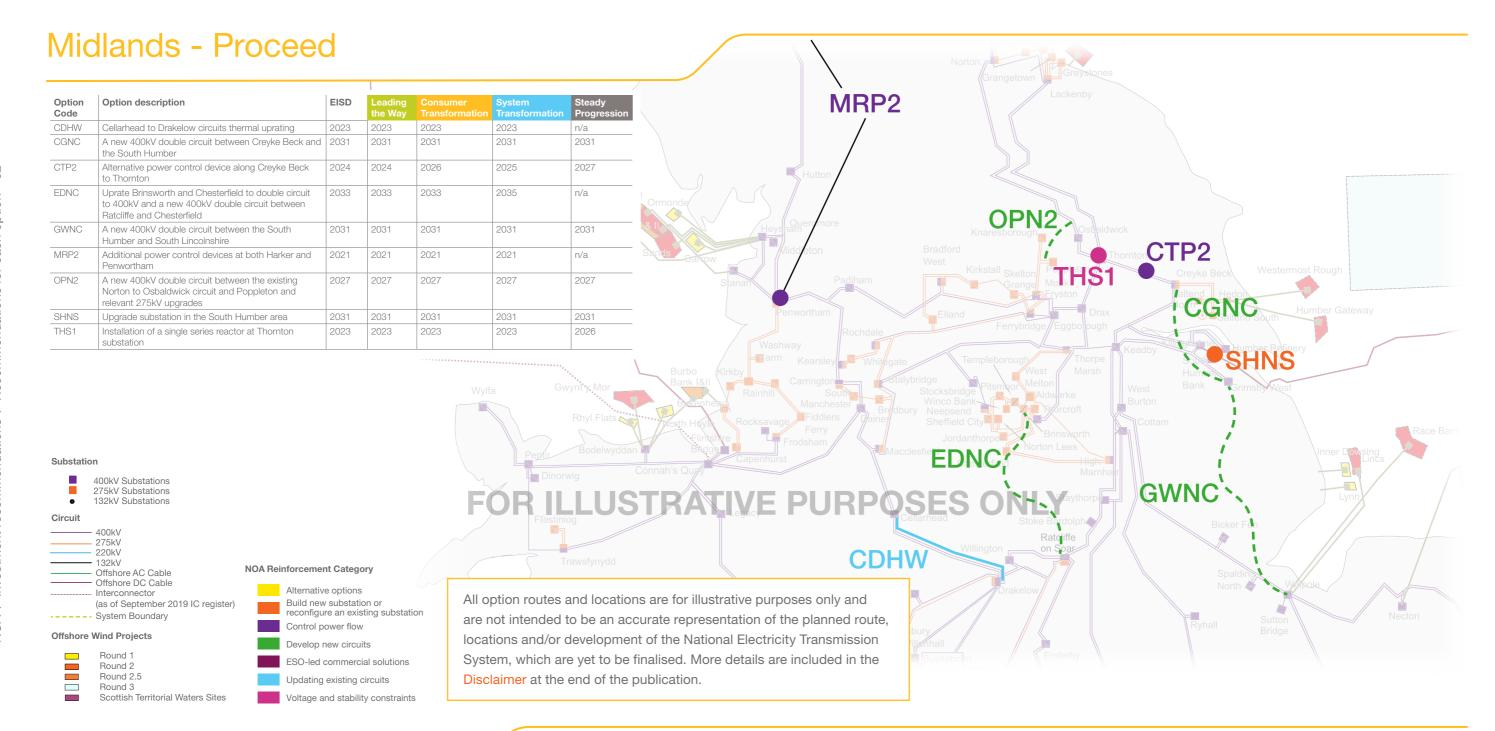
Control power flow

Develop new circuits

ESO-led commercial solutions

Voltage and stability constraints

Updating existing circuits



Substation

400kV Substations 275kV Substations

132kV Substations

Offshore AC CableOffshore DC Cable

Interconnector

275kV 220kV

- 132kV

----- System Boundary

Round 1

Round 2 Round 2.5

Round 3

Offshore Wind Projects

Wales & West England - Hold

Option Code	Option description	EISD	Leading the Way		System Transformation	Steady Progression
FMHW	Feckenham to Minety circuit thermal uprating	2023	2030	2030	2030	2037
FMPC	Power control device along Feckenham to Minety	2024	2030	2030	2030	2030
FWPC	Power control device along Feckenham to Walham	2024	2032	2032	2034	n/a
IFHW	Feckenham to Ironbridge circuit thermal uprating	2023	2030	2030	2030	2037
MIC1	Cable replacement at Severn Tunnel	2026	n/a	2032	n/a	n/a
PTC1	Pentir to Trawsfynydd cable replacement	2026	2040	2032	2036	2035
WCC1	Cable replacement at Hinksey	2026	n/a	2031	n/a	n/a

NOA Reinforcement Category

Alternative options

Control power flow

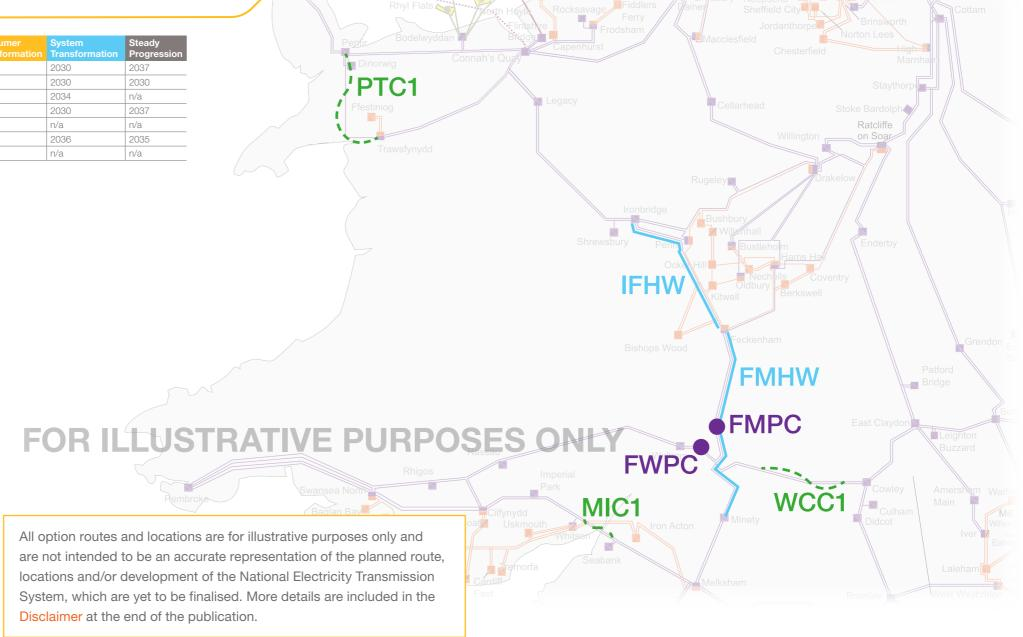
Develop new circuits

Build new substation or reconfigure an existing substation

ESO-led commercial solutions

Voltage and stability constraints

Updating existing circuits



NOA 2020/21 recommendations

Scottish Territorial Waters Sites

(as of September 2019 IC register)

Substation

400kV Substations 275kV Substations

132kV Substations

Offshore AC CableOffshore DC Cable

... Interconnector

275kV220kV132kV

---- System Boundary

Round 1

Round 2 Round 2.5

Round 3

Offshore Wind Projects

Wales & West England - Delay

Option Code	Option description				System Transformation	Steady Progression
PTNO	North Wales reinforcement	2027	2029	2033	2027	2034

NOA Reinforcement Category

Alternative options

Control power flow

Develop new circuits

Build new substation or reconfigure an existing substation

ESO-led commercial solutions

Voltage and stability constraints

Updating existing circuits

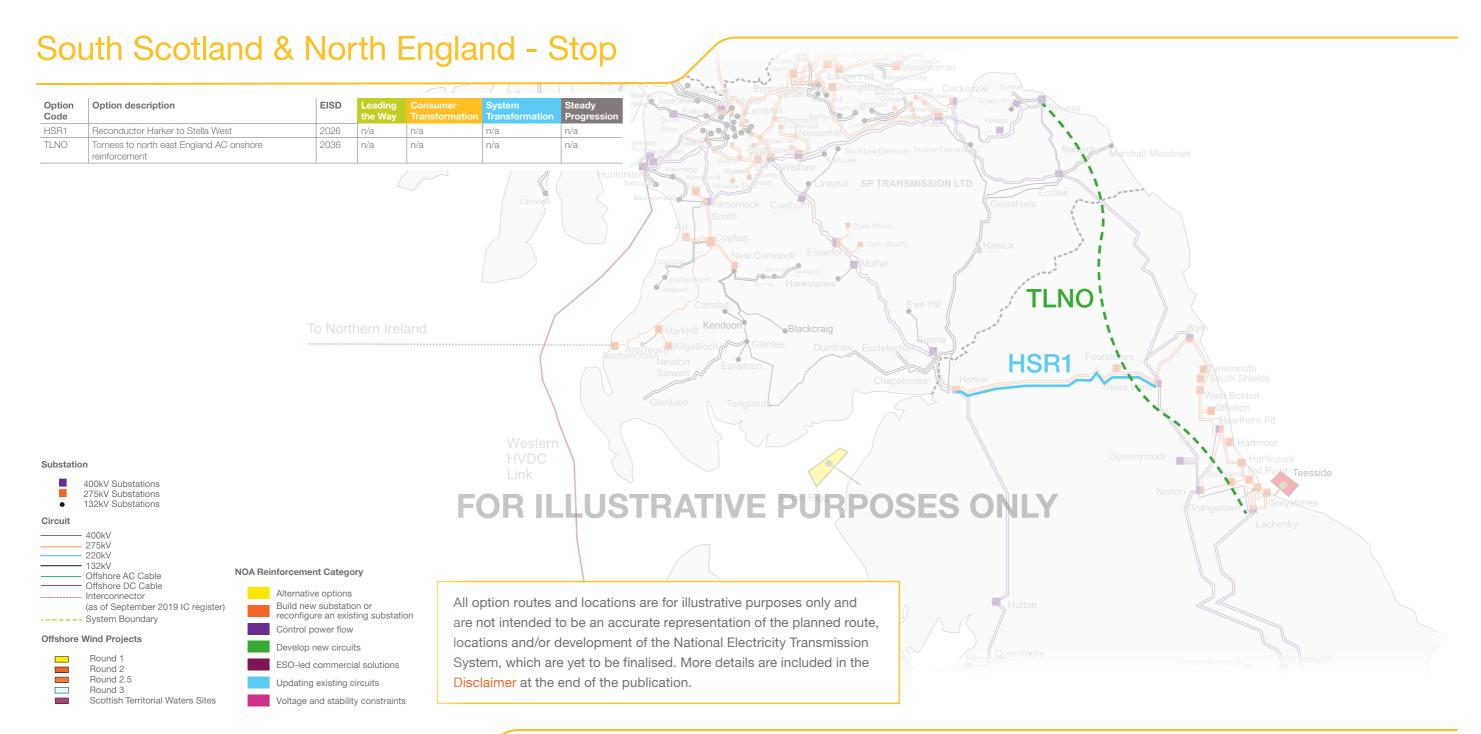


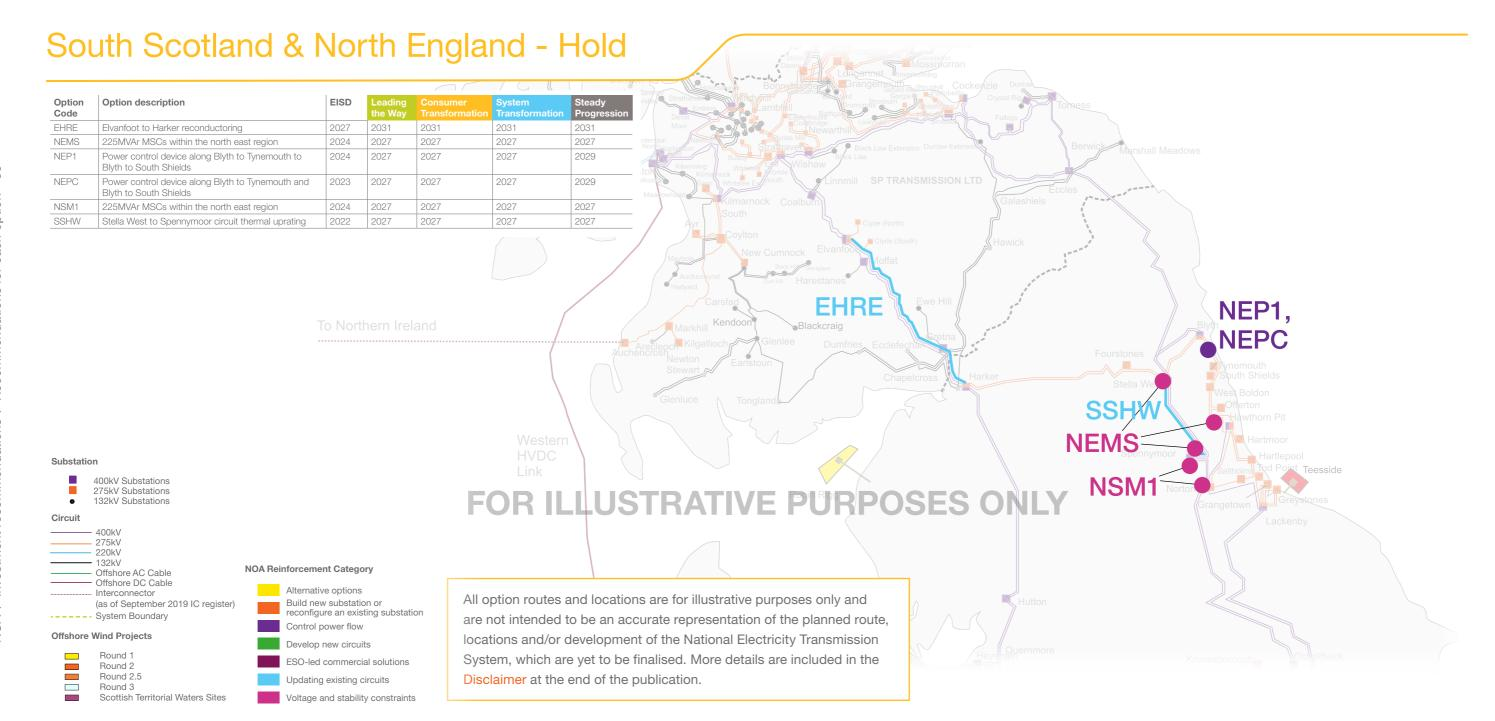
NOA 2020/21 recommendations

Scottish Territorial Waters Sites

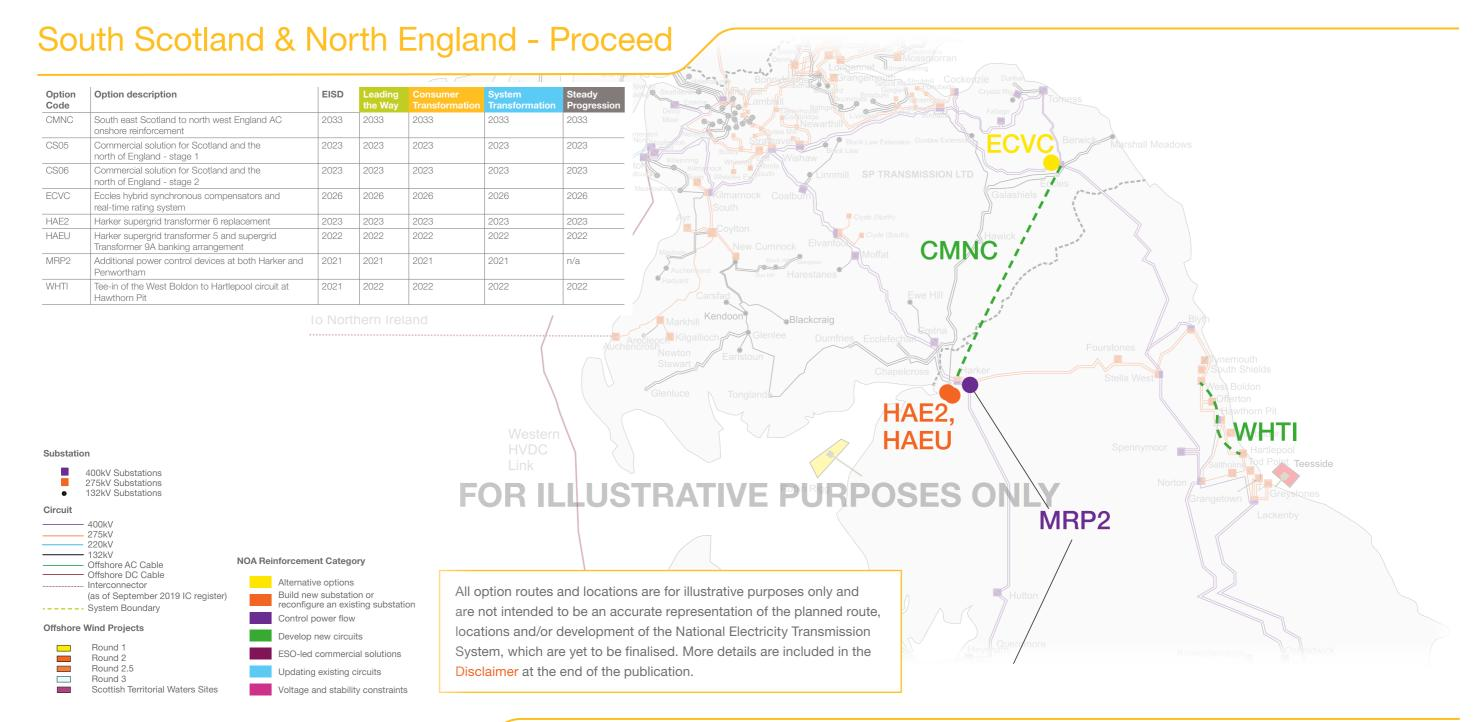
(as of September 2019 IC register)



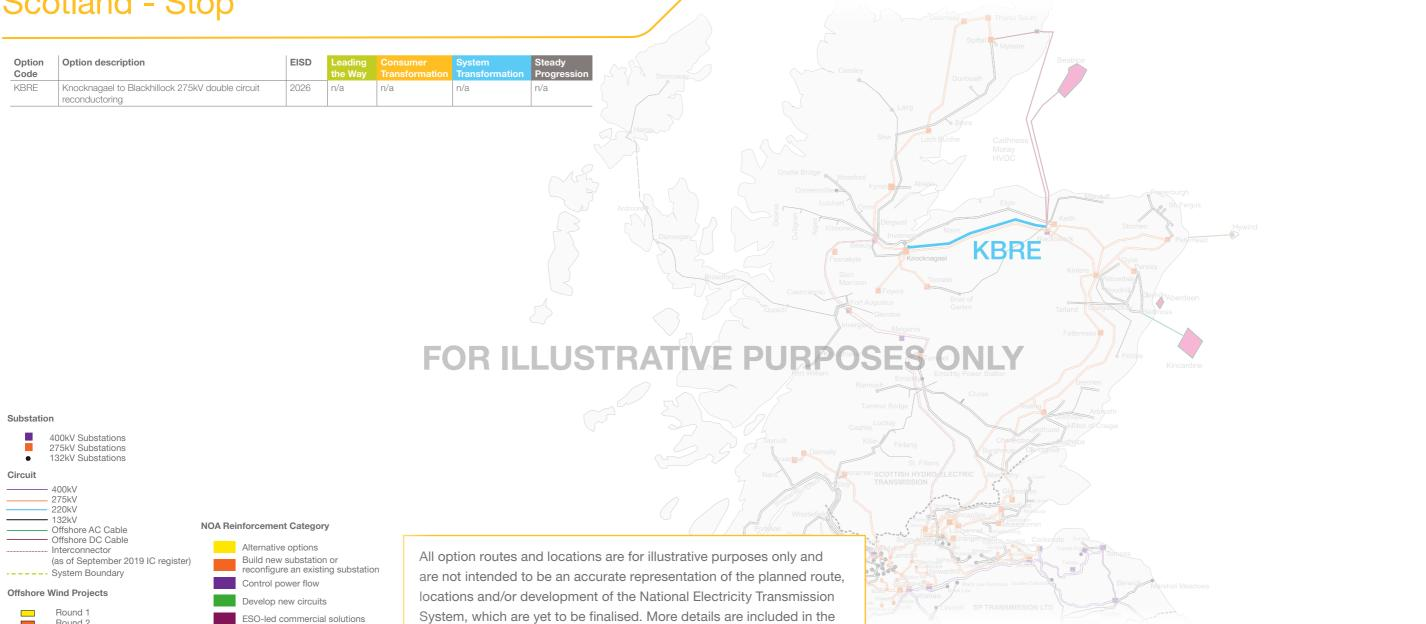








Scotland - Stop



Disclaimer at the end of the publication.

Scottish Territorial Waters Sites

Updating existing circuits

Voltage and stability constraints

Round 2 Round 2.5

Round 3

Scotland - Hold

Option Code	Option description	EISD	Leading the Way		System Transformation	Steady Progression
BDUP	Uprate the Beauly to Denny 275kV circuit to 400kV	2028	2031	2031	2031	n/a
BPNC	A new 400kV double circuit between Blackhillock and Peterhead	2029	2031	2031	2031	2031
DLRE	Loch Buidhe to Dounreay 275kV double circuit reconductoring	2027	2030	2030	2031	2031
DLUP	Uprate the Windyhill-Lambhill-Denny North 275kV circuit to 400kV	2028	2031	2031	2031	n/a
DNEU	Denny North 400/275kV second supergrid transformer	2025	2026	2026	2026	2026
LBRE	Beauly to Loch Buidhe 275kV double circuit OHL reconductoring	2027	n/a	n/a	n/a	2028
SBDC	Spittal to Blackhillock HVDC reinforcement	2029	2037	2032	n/a	n/a
TFPC	Power control device on Tealing to Westfield circuit	2024	2032	2032	2027	n/a

All option routes and locations are for illustrative purposes only and are not intended to be an accurate representation of the planned route, locations and/or development of the National Electricity Transmission System, which are yet to be finalised. More details are included in the Disclaimer at the end of the publication.

Substation 400kV Substations 275kV Substations 132kV Substations _ 275kV 220kV - 132kV **NOA Reinforcement Category** Offshore AC Cable Offshore DC Cable Alternative options ... Interconnector Build new substation or reconfigure an existing substation (as of September 2019 IC register) ---- System Boundary Control power flow Offshore Wind Projects Develop new circuits Round 1 ESO-led commercial solutions Round 2 Round 2.5 Updating existing circuits Round 3 Scottish Territorial Waters Sites Voltage and stability constraints

DLRE SBDC BRE FOR ILLUSTRATIVE PURPOSES ONLY **BDUP** DNEU

Substation

400kV Substations 275kV Substations 132kV Substations

Offshore AC CableOffshore DC Cable

Interconnector

275kV220kV132kV

---- System Boundary

Round 1

Round 2 Round 2.5

Round 3

Offshore Wind Projects

Scotland - Delay

Option Code	Option description				System Transformation	Steady Progression
DWN2	Denny to Wishaw 400kV reinforcement	2028	2028	2028	2028	n/a

All option routes and locations are for illustrative purposes only and are not intended to be an accurate representation of the planned route, locations and/or development of the National Electricity Transmission System, which are yet to be finalised. More details are included in the Disclaimer at the end of the publication.

NOA Reinforcement Category

Alternative options

Control power flow

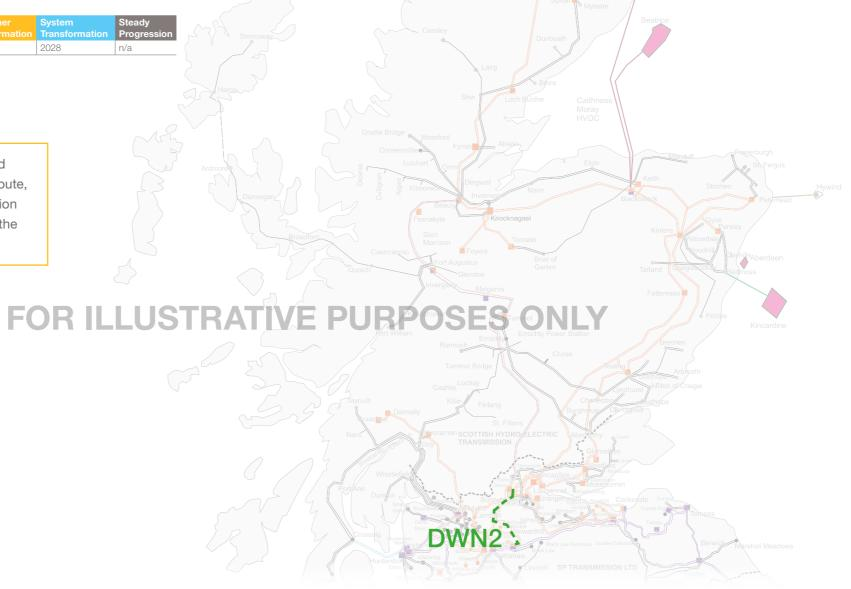
Develop new circuits

Build new substation or reconfigure an existing substation

ESO-led commercial solutions

Voltage and stability constraints

Updating existing circuits



NOA 2020/21 recommendations

Scottish Territorial Waters Sites

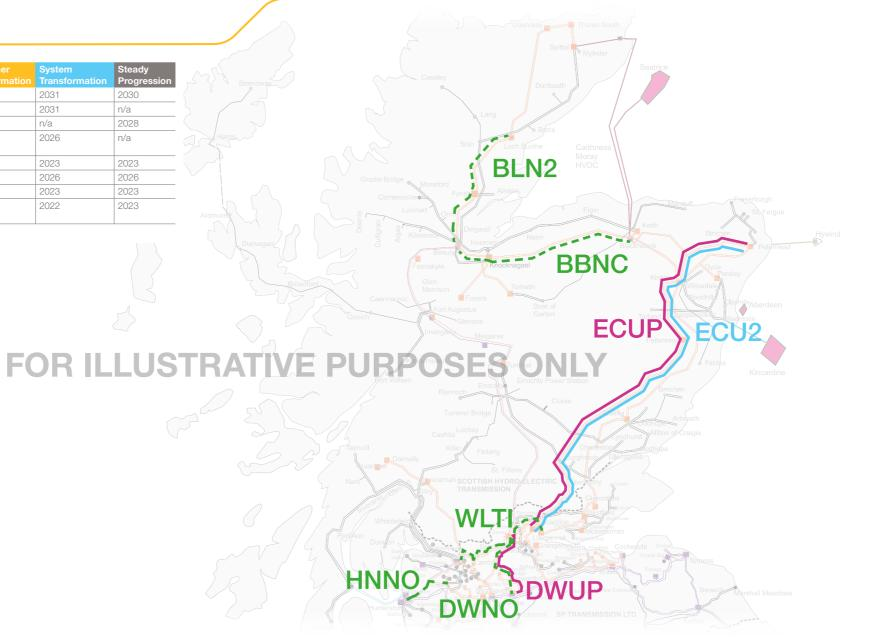
(as of September 2019 IC register)

Scotland - Proceed

Option Code	Option description	EISD	Leading the Way		System Transformation	Steady Progression
BBNC	Beauly to Blackhillock 400kV double circuit addition	2030	2030	2030	2031	2030
BLN2	Beauly to Loch Buidhe 275kV reinforcement	2030	2030	2030	2031	n/a
DWNO	Denny to Wishaw 400kV reinforcement	2028	n/a	n/a	n/a	2028
DWUP	Establish Denny North-Clydesmill-Wishaw single 400kV circuit from existing 275kV circuits	2026	2026	2026	2026	n/a
ECU2	East coast onshore 275kV upgrade	2023	2023	2023	2023	2023
ECUP	East coast onshore 400kV incremental reinforcement	2026	2026	2026	2026	2026
HNNO	Hunterston East-Neilston 400kV reinforcement	2023	2023	2023	2023	2023
WLTI	Windyhill-Lambhill-Longannet 275kV circuit turn-in to Denny North 275kV substation	2022	2022	2022	2022	2023

All option routes and locations are for illustrative purposes only and are not intended to be an accurate representation of the planned route, locations and/or development of the National Electricity Transmission System, which are yet to be finalised. More details are included in the Disclaimer at the end of the publication.

Substation 400kV Substations 275kV Substations 132kV Substations _ 275kV 220kV - 132kV **NOA Reinforcement Category** Offshore AC Cable - Offshore DC Cable Alternative options Interconnector Build new substation or reconfigure an existing substation (as of September 2019 IC register) ---- System Boundary Control power flow Offshore Wind Projects Develop new circuits Round 1 ESO-led commercial solutions Round 2 Round 2.5 Updating existing circuits Round 3 Voltage and stability constraints Scottish Territorial Waters Sites



Substation

400kV Substations 275kV Substations

132kV Substations

Offshore AC CableOffshore DC Cable

Interconnector

275kV220kV132kV

---- System Boundary

Round 1

Round 2 Round 2.5

Round 3

Offshore Wind Projects

HVDC - Stop

Option Code	Option description	EISD	Leading the Way		System Transformation	Steady Progression
E2D2	Eastern Scotland to England link: Torness to Cottam offshore HVDC	2030	n/a	n/a	n/a	n/a
E4DC	Eastern Scotland to England link: Peterhead to Hawthorn Pit offshore HVDC	2029	n/a	n/a	n/a	n/a



Develop new circuits

ESO-led commercial solutions

Updating existing circuits

Voltage and stability constraints

Build new substation or reconfigure an existing substation

NOA Reinforcement Category

Alternative options

Control power flow

NOA 2020/21 recommendations

Scottish Territorial Waters Sites

(as of September 2019 IC register)

Substation

400kV Substations 275kV Substations

132kV Substations

Offshore AC CableOffshore DC Cable

Interconnector

275kV220kV132kV

---- System Boundary

Round 1

Round 2 Round 2.5

Round 3

Offshore Wind Projects

HVDC - Proceed

Option Code	Option description	EISD	Leading the Way	Consumer Transformation	System Transformation	Steady Progression
E2DC	Eastern subsea HVDC link from Torness to Hawthorn Pit	2027	2027	2027	2027	2027
E4D3	Eastern Scotland to England link: Peterhead to Drax offshore HVDC	2029	2029	2029	2029	2029
E4L5	Eastern Scotland to England 3rd link: Peterhead to the South Humber offshore HVDC	2031	2031	2031	2031	2031
TGDC	Eastern subsea HVDC link from South East Scotland to South Humber area	2031	2031	2031	2031	2031

NOA Reinforcement Category

Alternative options

Control power flow

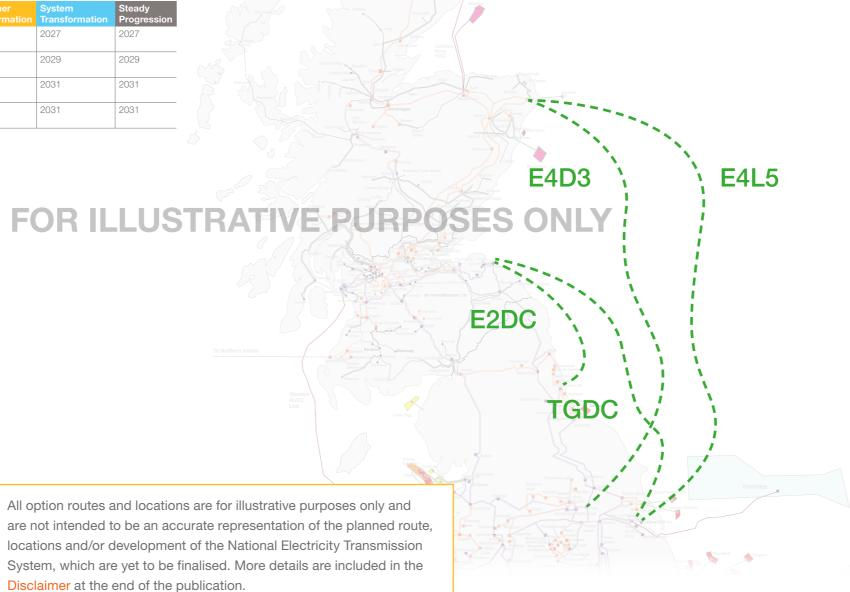
Develop new circuits

Build new substation or reconfigure an existing substation

ESO-led commercial solutions

Voltage and stability constraints

Updating existing circuits



NOA 2020/21 recommendations

Scottish Territorial Waters Sites

(as of September 2019 IC register)



Offshore Wider Works

For the first time, the ESO has demonstrated the economic benefits of offshore integration within our *NOA* analysis. We have proposed a number of conceptual offshore options and tested their benefit solely against constraint reductions, the analysis undertaken by the separate *Offshore Coordination Project* (*OCP*) has considered other factors beyond the remit of *NOA*.

Like the long-term conceptual options that we describe in Chapter 3 - 'Proposed options', the conceptual OWW reinforcements are used as an indicator of potential reinforcement needs. This meets our licence condition C27 as well as supporting competition for providing transmission assets and services to the national electricity transmission system (NETS). It should also facilitate economy of scale for integration with the rapidly growing offshore wind industry.

The reinforcements have been developed together with the *Offshore Coordination Project* (*OCP*). This project was set up by the ESO with support from Ofgem and the Department for Business, Energy & Industrial Strategy (BEIS) and forms part of the *Offshore Transmission Network Review*. The *OCP* Phase 1 report concluded that an integrated network in which assets are shared between connected parties offers consumer, environmental, and community benefits, including significant cost reductions.

The *OCP*'s work moves to its next phase in January 2021. This will consider how we can facilitate a coordinated network through changes to industry codes, standards and processes as well as further technical analysis and planning. The output of this is likely to shape our future *NOA* analysis.

Our approach for *NOA* 2020/21 has been to create conceptual OWW reinforcements that we can test to connect major offshore wind developments while taking account of their commissioning dates. We then used these reinforcements in the *NOA* economic assessment process by analysing their costs against benefits. We calculated some estimated costs, capability benefits and timings for the reinforcements. This chapter gives a summary of those OWW reinforcements and how they performed in our analysis, allowing us to understand the impact they may have on our onshore planning process and the *NOA*.

The analysis also showed what changes may be needed to work with *OCP* outcomes and engage with stakeholders about the next steps. We hope this will also give an idea of the opportunities for OWW development.

Our analysis has found that three conceptual options are economically viable in reducing constraints in at least one scenario and warrant further investigation.



In our NOA economic process, we analyse the change to constraint costs that an OWW NOA reinforcement causes and then assess that benefit against the cost.

We considered the OWW NOA reinforcements in the same way and our NOA methodology goes into greater detail about the core NOA process. To consider the OWW reinforcements in NOA we adapted our modelling tool to accommodate offshore nodes that would have no demand.

The system boundaries of interest for the conceptual OWW study were onshore boundaries B7a in northern England, B8 and B9 in the Midlands, and EC5 in East Anglia.

We analysed the OWW reinforcements after we found the optimal paths based on the standard TO-led and commercial solution options. This means we have a separate set of recommendations for the OWW reinforcements and can compare them against the optimal path. A positive outcome for an OWW reinforcement this year is viable which contrasts with "Proceed" for the standard NOA options.

We tested the conceptual OWW reinforcements by two stages

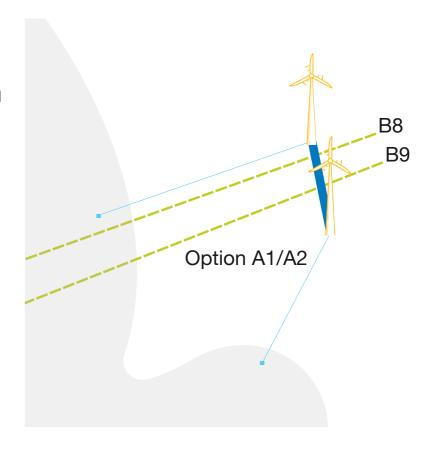
• adding them to the optimal paths from this year's NOA analysis for each of the four scenarios.

• putting the conceptual OWW reinforcements from the first approach in the background and re-running the optimal path to see what difference they made to the optimal path for Leading the Way. This scenario was chosen as it supported the highest number (three) of conceptual reinforcements and as the most demanding scenario for boundary requirements would show the greatest impact.



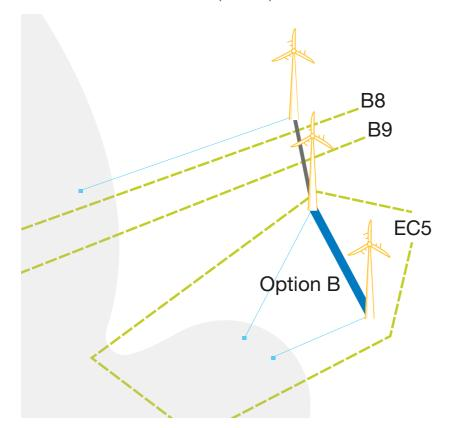
Option A1 1000 MW connection from Dogger Bank area to Hornsea area provides additional transmission capacity across onshore boundaries B8 and B9. As the link would be around 150km, we expect HVDC technology would have to be used and need a converter station at each end and AC connection to the offshore wind farm. The proposed rating of this link would be 1000 MW.

Option A2 1500 MW connection from Dogger Bank area to Hornsea area is the same as A1 but rated at 1500 MW. A2 would be an alternative to A1 so 'mutually exclusive'. The different ratings of options A1 and A2 allow us to test the performance of their reinforcement capacities and whether the benefit from higher capacity cables would justify the additional build costs.



The conceptual options

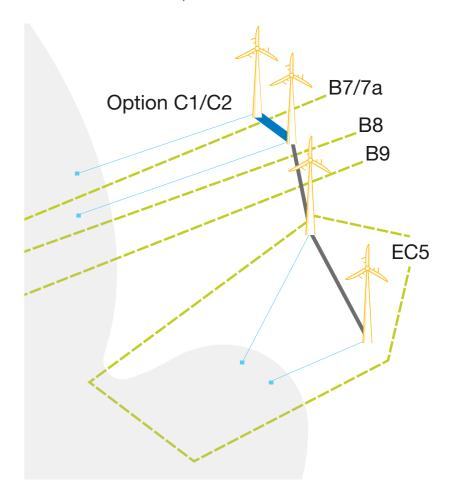
Option B 1000 MW connection from Hornsea area to East Anglia area would add to A1 or A2 with an HVDC converter platform at East Anglia to create a three ended HVDC link (Dogger Bank – Hornsea – East Anglia). This could provide additional transmission capacity out of East Anglia and to the B8 and B9 boundaries. The East Anglia leg would be about 90km rated at 1000 MW and join to the East Anglia wind farms. This also makes A1 or A2 a pre-requisite to B.



Bank area would connect between wind farms within the Dogger Bank seabed area. Its key assumption is that wind farms within Dogger Bank will connect to the onshore network at Lackenby and Creyke Beck so interconnecting offshore will provide a power flow path, bridging the onshore network across boundaries B7 and B7a. The offshore interconnection distance is assumed to be around 40km by good positioning of the wind farm collector platforms; this would allow AC cables to be used and at a voltage that matches the turbine cable connections, avoiding further transformers. The number of cables could be determined by the optimal capacity needed. For C1 the rating would be 400 MVA taking into account the capacity of the HVDC links to shore already mentioned and the generation load factor. So, C1 would cross and ease boundaries B7 and B7a

which are relatively highly constrained.

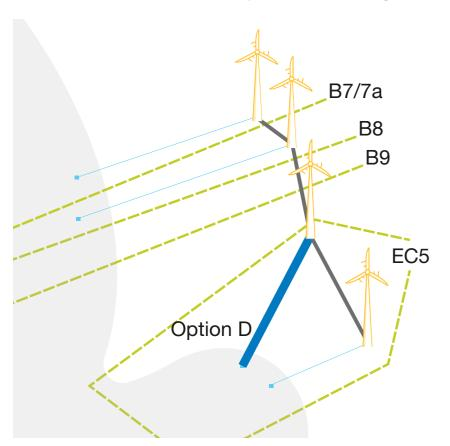
Option C2 700 MW internal connection within Dogger Bank area is the same as C1 but increases the number of connecting cables to provide a 700 MVA capability. This allows us to test its economic benefit compared to C1.



Offshore Wider Works

The conceptual options

Option D Increased rating to 2500 MW of proposed connection from Hornsea area to shore (Norfolk) would increase the capability of a proposed Hornsea wind farm connection to the onshore network from 1500 MW to 2500 MW. This would reduce potential conflict between local wind farm output and interconnection power flow. It would be an HVDC link of about 180km. It would work with reinforcement A1 or A2 and to some extent with B to bring ashore generation output and also cross boundaries B8 and B9. It would however sit behind congested boundary EC5 that we use for westward exports from East Anglia.



We have assumed all the reinforcements, apart from options C1 and C2, would use HVDC technology as they cover distances for which this tends to be more economic. Following conclusions in our *OCP* work, HVDC circuit breakers were not used in our conceptual OWW reinforcements as they did not extend to Scotland, which is where they were used in the *OCP* designs.

When devising the conceptual OWW reinforcements for the *NOA* analysis, the aim is to be able to test them giving boundary capability to the onshore network where it is needed. The designs must take account of the location and timing of offshore generation. The transmission distances between areas affect the choice of AC or HVDC technology. The anticipated offshore wind farm connections and their ratings are a factor in calculating the opportunities for joining up or 'integrating'. Those ratings and any headroom are determined by the wind farms' size. A fundamental point is where wind farms connect to the onshore network and their positions with respect to constraint boundaries. When we perform the economic modelling, we consider the capacity and within-year generation profiles for each targeted wind farm. This has an impact on the offshore reinforcements' loadings so we can compare how different reinforcement ratings perform.

Results

The six conceptual OWW reinforcement options were analysed using the methodology outlined above.

Table 5.1 shows how each option performed against each *future energy scenario*. A viable result indicated that the option provided greater economic benefit in terms of constraints savings compared to the indicative cost of the option. A viable result is not a signal to proceed and build infrastructure but an indication to the industry that from our analysis, the proposed options will help relieve onshore constraints.

Table 5.1 Conceptual OWW reinforcement performance for each scenario. We describe a reinforcement as viable where it has a positive net present value

Option code	Description	Assumed Delivery Year	Leading the Way	Consumer Transformation	System Transformation	Steady Progression
A1	1000 MW connection from Dogger Bank area to Hornsea area	2027	Viable but larger link (A2) performed better Not viable			
A2	1500 MW connection from Dogger Bank area to Hornsea area	2027	Viable Not viable			
В	1000 MW connection from Hornsea area to East Anglia area	2028	Not viable			
C1	400 MW internal connection within Dogger Bank area	2033	Viable but larger link (C2) performed better Not vi			Not viable
C2	700 MW internal connection within Dogger Bank area	2033	Viable		Not viable	
D	Increased rating to 2500 MW of proposed connection from Hornsea area to shore (Norfolk)	2029	Viable		Not viable	

Results

Our analysis concludes that three conceptual options form a viable set of options that may provide economic benefit under the Leading the Way scenario. The options deemed viable are A2, C2 and D.

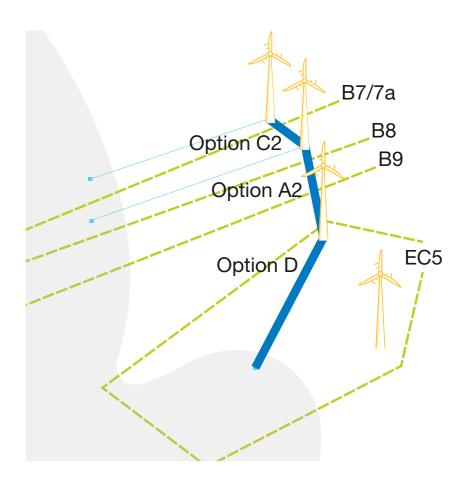
This would create a 700 MW AC link between the Dogger Bank platforms, then a 1500 MW HVDC link to Hornsea, and an increased capacity connection of 2500 MW to shore from Hornsea.

The offshore link between the Dogger Bank platforms (C2) is shown to be viable in all three net zero scenarios as it provides additional boundary capability on B7 and B7a. The other viable options (A2 and D) also provide benefit in the other net zero scenarios (Consumer Transformation and System Transformation), but not enough on their own to make the investment worthwhile.

The link from Hornsea to East Anglia was found to be not viable in our analysis, as it does not provide additional boundary capacity on its own and does not provide enough boundary capacity in conjunction with other options to justify the investment.

In all cases where both a smaller and larger capacity link were tested, when a small link (A1 and C1) was found to be viable, the large link provided additional economic benefit and is preferred.

Our analysis has also found that the viable offshore options under the Leading the Way scenario do not displace any existing onshore *NOA* recommendations. There were slight changes to optimal delivery dates for some reinforcements, but these did not impact any recommendations.




We have found that three conceptual OWW reinforcements give economic boundary benefits in at least one scenario while one reinforcement is also considered viable all three net zero scenarios.

However, these studies do not consider all of the benefits of integration that the *OCP* has focused on, namely fewer cable landings, less environmental impact, asset expenditure savings that are likely to strengthen the case for reinforcements in an integrated network.

We recognise that the high-level design assumptions of the conceptual OWW NOA reinforcements at this stage could affect cost outcomes. The Offshore Transmission Network Review (OTNR) is currently considering the approach to offshore connections, which may change network planning beyond this development but we'd still like your input on what may be possible and the likely costs.

In the future, using the *NOA* to assess OWW reinforcements on an equal footing with other options could be one approach but there may be better ways to do it. If you have other views, we would like to hear about them. We want to improve how we devise and develop OWW reinforcements, particularly the technical design and costing, and also inform the approach taken to planning with an integrated offshore network. These are areas where we are also keen to have your involvement.

We will continue in conjunction with the *OCP* to engage with the industry in 2021 to seek your views on the *NOA*'s OWW results. Please keep up to date using our *NOA* webpage where you can also subscribe to updates.





NOA for Interconnectors (NOA IC) assesses how much interconnection would provide the most benefit to consumers and other interested parties. It also highlights the potential benefits of efficient levels of interconnection capacity between GB and other markets. For this analysis we have assumed that following the signing of the EU-UK Trade and Cooperation Agreement on 30 December 2020, longer term energy trading arrangements will be agreed so that markets are not affected.

The purpose of this analysis

This analysis outlines the socio-economic benefits of interconnection for consumers, generators and interconnector developers under a range of scenarios.

What NOA IC can do:

Provide a market and network assessment of the optimal level of interconnection capacity to GB.

Evaluate the social economic welfare, that is the overall benefit to society of a particular option, as well as constraint costs and capital expenditure costs of both the interconnection capacity and network reinforcements.

What NOA IC can't do:

Assess the viability of current or future projects: the final insights are largely independent of specific projects.

Provide any project-specific information.

Introduction

NOA and NOA IC

The NOA's purpose is to recommend to Britain's Transmission Owners which projects to proceed with to meet the future network requirements as defined within the *Electricity Ten Year Statement*. NOA IC uses the output from NOA as the baseline network reinforcement assumptions: this maximises consistency between the NOA and NOA IC.

Value

There are many opportunities for additional GB interconnection to provide economic and environmental benefit for GB and Europe. They are essential to achieving net zero by 2050.

Benefits

Increased levels of interconnection bring benefits to GB and European consumers, both in terms of lower wholesale prices and increased use of renewable power. They are a key source of additional electricity system flexibility, reducing renewable energy supply curtailment, exporting excess intermittent renewable electricity and reducing the need for electricity storage by importing electricity when intermittent renewable electricity levels are too low to meet demand.

16.9 to 27.7 GW

Our analysis shows that interconnection capacity in the range of 16.9 GW to 27.7 GW between GB and European markets by 2040 would provide the maximum benefit to GB and European consumers.

Renewable energy

All four *FES* 2020 scenarios see an increase in renewable generation. Consumer Transformation and Leading the Way see higher levels of renewable generation than previous years, driven by increased government support for some renewable technologies which will be necessary to meet net zero greenhouse gas emissions by 2050. The more established technologies of solar and wind which dominate the mix are intermittent sources, meaning there could be times where there is not enough supply and times where there is an excess.

GB consumer

Analysis shows that the GB consumer can benefit from more interconnection projects than those included within Cap and Floor Window 2. For three of the scenarios, the levels of interconnection are significantly above these levels.

Interconnector options

While the analysis results in four optimal interconnector paths based on *FES* 2020, there may be other combinations of interconnectors that will also add value.



Introduction



This year, we have continued to develop the methodology approved by Ofgem.

- We have continued to use the output from this year's NOA as the baseline network reinforcement assumptions for the NOA IC analysis: this provides greater consistency between the NOA and NOA IC analysis.
- We have focused on identifying the optimum level of interconnection by examining social economic welfare, capital costs and reinforcement costs.
- Based on stakeholder feedback, we have not analysed the impact interconnectors may have on other operational costs, specifically ancillary services.

- We have used broadly the same method as last year. This involves a step-by-step process, where the market is modelled with a base level of interconnection.
- We do not include a least worst regret calculation to assign one single additional interconnection option across all four scenarios. This results in four optimal solutions, one for each FES. Our stakeholders told us a range of results is more useful than a single optimal solution.



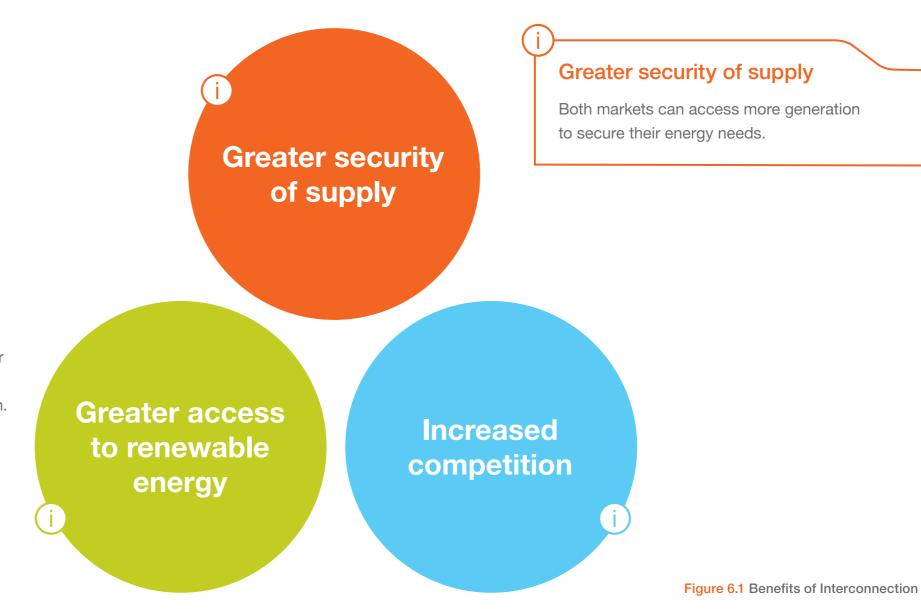
Interconnection theory

Electricity interconnectors allow the transfer of energy between countries.

With the commissioning of the IFA2 interconnector to France at the end of 2020, GB has roughly 6GW of interconnection with other European markets. However, our 2020 *future energy scenarios* (*FES*) see an increase to between 16 GW in Steady Progression and 22 GW in Leading the Way by 2030.

Increases in interconnection can deliver benefits to both industry and consumers.

Social Economic Welfare (SEW) is a common cost-benefit indicator when analysing projects of public interest. It captures the overall benefit, in monetary terms, to society from a given course of action. It is an aggregate of multiple parties' benefits – so some groups in society may lose money because of the option taken. In this analysis, SEW captures the financial benefits and detriments to market participants due to increased interconnection. Figure 6.2 shows how SEW is reached.



Interconnection theory

The increase in SEW must also be balanced against the capital costs of delivering the increased interconnection capacity and any associated reinforcement costs. As capacity is increased between two markets and SEW delivered, prices begin to converge until further interconnection brings no benefit. The interconnection capacity is optimised, having delivered maximum benefits.

(i

Consumer welfare

Increased consumer welfare due to reduced prices in the higher priced market, as suppliers have increased access to cheap renewable generation.

Reduced consumer welfare due to increased prices in the cheaper market, as access to cheaper generation is shared with more consumers.



This section provides an overview of the methodology used for the NOA IC analysis, updated using feedback from stakeholders.

Developments to methodology

This year we have continued to focus our analysis on the optimal level of interconnection capacity for GB. The key highlights are:

- The process continues to quantify SEW, capital costs and reinforcement costs of additional interconnection.
- The optimal paths are based on SEW for Europe, not just GB and connecting country. This was necessary to achieve credible results.
- For consistency, we use recommendations from this year's NOA as the baseline network reinforcement assumptions for the analysis.
- We have identified four optimal interconnection development paths: one for each future energy scenario. Stakeholders continue to tell us that a range of results was more beneficial, due to the high levels of uncertainty in the European energy market.



Current and potential interconnection

As stated within the FES 2020, interconnection capacity increases beyond current levels in all four scenarios. Table 6.1 shows the current and planned interconnection levels which form the basis for this study's base interconnection capacity.

The first step is setting an initial baseline level of interconnection. In previous versions of NOA IC this has been set lower than within the FES to allow us to investigate different combinations of interconnection to those within FES. This year we cannot do this because the levels of FES interconnection are required to achieve a supply demand balance within the NOA IC modelling.

This year's scenarios explore three pathways that meet the UK's legally binding net zero target. Two meet the net zero target at a similar speed of decarbonising, but with varying levels of societal change, and one exceeds these. The levels of interconnection with FES 2020 are significantly higher than in previous FES, and two of the scenarios have interconnection capacity higher than the levels seen in last year's NOA IC. Capacities are higher in the scenarios with greater levels of societal change, as high levels of intermittent generation favour more flexible sources such as interconnectors, which play an increasingly important role in providing flexibility.

In the net zero scenarios flows become more variable due to the high levels of renewable generation capacity, with increased interconnector capacities transporting large volumes of electricity in both directions. As renewable generation capacities increase across GB and Europe, interconnectors help balance supply and demand with flows responding to price differences between countries increasingly driven by variable renewable generation output.

The levels of interconnection in the FES are essential to achieving an hourly supply demand balance; it is not possible to run the FES 2020 scenarios with a lower level of interconnection than that originally set within the scenarios. So this year's baseline has been set at the FES 2020 level.

Using the original FES levels of interconnection does have the benefit of keeping the scenarios 'whole', as the NOA IC process does not alter a key element of the underlying scenario framework.

For this year's analysis, we have continued to treat any Icelandic interconnection in the FES as a generator. The unique properties of the Icelandic market, specifically the levels of renewable generation, result in a very low wholesale electricity price. Further Icelandic interconnection was excluded from the process.

Table 6.1 shows the current and planned interconnection levels of base interconnection capacity. 2028 represents the first year modelled. The baseline levels of interconnection continue to rise in the FES as additional interconnectors are added; for example Leading the Way has 27.2 GW of interconnection by 2040.

Interconnection capacity (GW)

2020 capacity	6
2028 Consumer Transformation	17.9
2028 Leading the Way	18.7
2028 Steady Progression	14.5
2028 System Transformation	15.9

Table 6.1 Interconnection capacity and 2028 base case

Recommendation for capacity development is an optimisation for each future energy scenario to maximise the present value, equal to SEW less CAPEX less constraint costs. Figure 6.3 provides a high-level overview of the process. Further details are available in the NOA methodology report.



1. Set base level interconnection

The base level of interconnection is the total capacity GB has with each of the seven studied markets at the start of the iteration. This year, the original level of *FES* interconnection within each scenario formed the baseline.



Update base level of interconnection in each FES

Figure 6.3 Iterative process for interconnection optimisation

Connecting country	Connection Zone	Reinforcement on boundary
Base	Base	None
Belgium	5	EC5
Belgium	5	None
Belgium	7	None
Denmark	2	B7a
Denmark	2	None
Denmark	5	EC5
Denmark	5	None
Denmark	8	None
France	6	None
France	6	SC1
France	7	None
France	7	SC1
Germany	5	EC5
Germany	5	None
Germany	7	LE1
Germany	7	None
Germany	8	None
Ireland	1	None
Ireland	2	None
Ireland	3	None
Ireland	4	None
Netherlands	5	EC5
Netherlands	5	None
Netherlands	7	LE1
Netherlands	7	None
Norway	1	B6
Norway	1	None
Norway	2	В7а
Norway	2	None

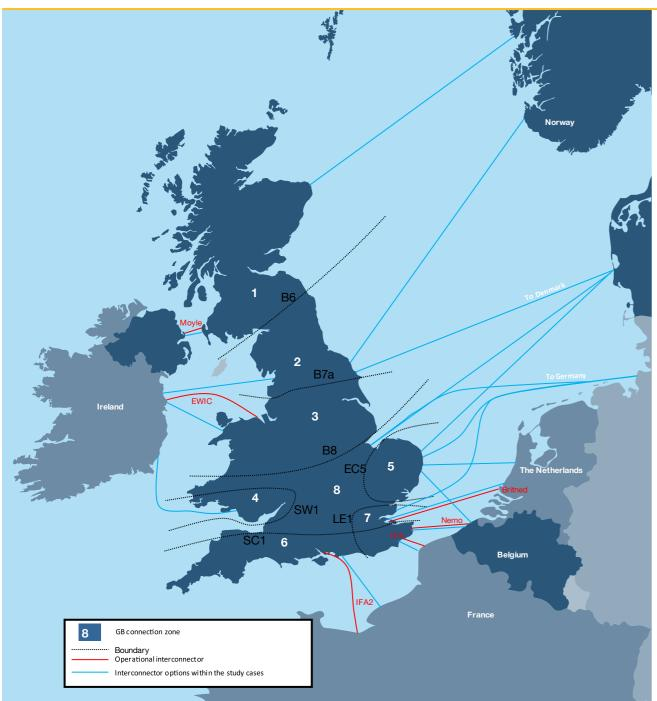
Table 6.2 Study cases, showing interconnector connecting country, GB zone and reinforcement options. The connection zones and reinforcements are shown on the map in Figure 6.4

Estimation of interconnection construction costs

The cost of building interconnection capacity varies significantly between different projects, with key drivers including converter technology, cable length and capacity. The capital costs were derived from a publiclyavailable ACER (Agency for the Cooperation of Energy Regulators) document, based on surveys carried out on European projects, and approximations of median possible cable lengths. Costs were converted to 2020 prices and benchmarked against a range of interconnector cost data in the public domain.

Whilst there was considerable variation across projects, the ACER costs provide a reasonable average.

We also considered including interconnector operational costs (OPEX) but initial investigations showed this is a complex area and operating costs are project-specific. As NOA IC is not project specific, we have not attempted to model OPEX but will continue to review this topic with stakeholders.



Estimation of network reinforcement costs

Based on the output from this year's NOA, we have updated the boundaries to divide the network into high-level zones. The eight zones represent areas of significant constraints on the network or areas of high interconnection.

Figure 6.4 highlights the GB connection zones, boundaries and interconnectors currently operational and the study cases.

Figure 6.4 GB network high level zones, boundaries and interconnector options

The market studies identified the interconnector options that resulted in the highest Net Present Value. These options provide the most benefit to GB and Europe.

The output is presented in four parts:

- 1. Optimal interconnection range.
- 2. GB consumer benefit.
- 3. Interaction of interconnectors and constraints.
- 4. Environmental implications.

Optimal interconnection range

For each Future Energy Scenario (FES), the results show the markets to connect to, whether reinforcement of the GB network was necessary and in which years to connect to maximise Social Economic Welfare (SEW). The results should be considered in the context of the methodology:

- Interconnector projects which connect to markets not in the optimal paths may well be beneficial, but not the most beneficial based on the assumptions in this study.
- The attractiveness of different markets varies across the scenarios. There is uncertainty as to where the best opportunities lie, due to the uncertainty of future market conditions.
- The results are not a forecast: many other factors will influence the outcome for interconnection over the next decade and beyond.
- Variations in network constraint and construction costs will have a major impact on the attractiveness of projects.

The results of the modelling are very different from previous years. The optimal paths, i.e. the additional interconnection added to the baseline level of interconnection are much lower than in last year's analysis because of the higher baseline level used. For System Transformation, there was no additional interconnection, i.e. the optimal level of interconnection is the baseline level in the original *FES* scenario.

As the baselines are much higher than last year's, and as the interconnectors that form the base case diminish the level of additional SEW further interconnection can bring, the SEW generated by additional interconnection is reduced.

The number of iterations varied across the scenarios. The optimal level of interconnection between GB and European markets for each *FES* in 2040, including the baseline levels of interconnection, is shown in Figure 6.5.

Consumer Transformation

27.1 GW

Leading the way

27.7 GW

Steady Progression

16.9 GW

21.5 GW

The four optimal levels of interconnection shown in Figure 6.5 give a range of between 16.9 GW and 27.7 GW of interconnection capacity across the four FES. All four are very similar to the interconnection capacity in the FES 2020 scenarios, which have a range of between 15.9 GW and 27.2 GW in 2040. They have up to 2 GW additional capacity over the FES 2020 scenarios, driven by the potential for creating additional value.

The optimal interconnection range is between roughly 3 to 5 times the current interconnector capacity of 6 GW.

A direct comparison to last year's results is not possible as the *FES* scenario framework is different. For *FES* 2020, the levels of interconnection are nearly optimal. This is partly explained by the levels of interconnection in *FES* 2020 being partially driven by the results of *NOA* IC 2019/20, which showed substantially higher levels of interconnection than that within *FES* 2019. This results in short paths for *NOA* IC 2020/21, i.e. there is little additional value in adding interconnection over and above the levels in *FES* 2020.

Our attempts at modelling NOA IC 2020/21 with a baseline level of interconnection lower than that set within FES 2020 were unsuccessful. This highlights how important the levels of interconnection set within FES 2020 are to achieving a supply and demand match for every hour for each year from 2028 to 2040.

Additional interconnection is essential to achieving net zero. As levels of intermittent renewable generation increase in the scenarios, interconnectors play an increasingly important role providing flexibility in the net zero scenarios.

Figure 6.5 Optimal interconnection for each FES including the base case level

Outcome

analysis

/ Interconnector

The optimal level of interconnection varies considerably across the different FES. Consumer Transformation, Leading the Way and System Transformation, which achieve the net zero target by 2050, have the highest levels of societal change, with high levels of intermittent generation requiring greater system flexibility. This may be provided by increased electricity storage, demand side response, electrolysis or interconnection. Interconnection not only provides additional system flexibility but also opportunities for creating additional value driven by the significant differences in wholesale prices between markets. In these scenarios the new sources of flexibility beyond generation become more important to meet peak demand. When renewable generation exceeds demand such as on windy, sunny summer days, the excess supply is balanced by flexible demand side response (DSR) or electrolysis to produce hydrogen, used to charge electricity storage, or for exporting via interconnectors.

As levels of intermittent renewable generation increase, interconnectors play an increasingly important role providing flexibility in the net zero scenarios.

In System Transformation the levels of interconnection are slightly lower as there is less need for demand side flexibility. This is due to higher levels of dispatchable thermal generation powered by hydrogen providing additional system flexibility and lower levels of electrification.

Steady Progression has the lowest levels of interconnection capacity. It still has over 40 GW of natural gas fired thermal generation throughout the modelling period of 2028 to 2040, providing high levels of supply side flexibility.

Levels of electricity flexibility increase slowly up to 2030 in all scenarios, as increases in interconnection, electricity storage and demand side response are offset by reduced dispatchable thermal generation capacity. As renewable generation dominates between 2030 and 2040, further flexibility is needed to balance a net-negative carbon emission electricity system in the net zero scenarios.

Interconnection is just one of a range of technologies that will be essential to achieving the levels of electricity system flexibility necessary to achieve the net zero target by 2050. Other technologies such as dispatchable thermal generation, large scale energy storage and demand side response will be needed too.

Last year's NOA IC gave a range of between 18.1 GW and 23.1 GW. The higher levels of interconnection in this year's analysis for the Consumer Transformation and Leading the Way scenarios are the result of higher levels of welfare due to more intermittent renewable generation and the requirement for increased system flexibility. Consumer Transformation, Leading the Way and System Transformation all achieve net zero greenhouse gas emissions by 2050 and a key element in achieving this is significant investment in low carbon electricity generation, with increased levels of low carbon and renewable generation compared to the FES 2019 scenarios. Consumer Transformation, Leading the Way and System Transformation also include greater volumes of intermittent renewable generation across Europe, providing additional welfare opportunities for balancing renewable generation volumes.

The results show there is value for additional interconnection capacity over and above that included in Ofgem's Cap and Floor Window 2, especially for the three scenarios that meet the net zero target.

Figure 6.6 shows the results in graphical format for each option, including the number of iterations, the cumulative level of interconnection capacity, the connecting country, whether any additional reinforcement was needed, the connecting zone and the connecting year.

Interconnector analysis

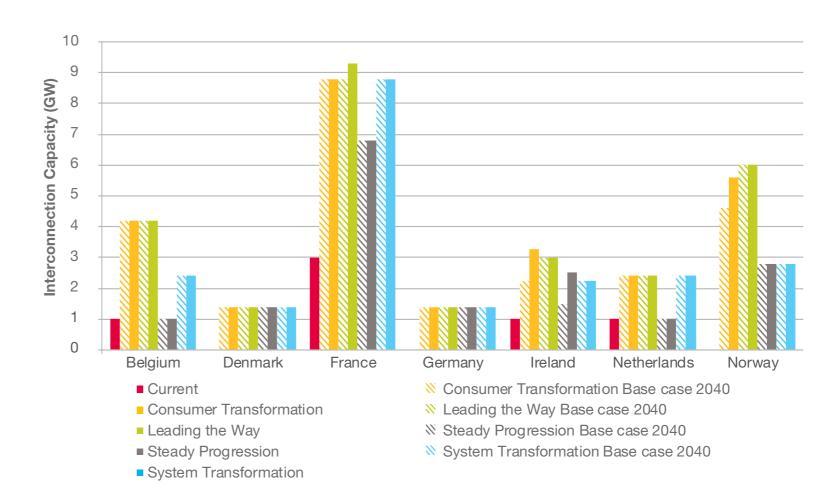
Figure 6.6 Optimal interconnection paths for each FES



EC5 reinforcement

Figure 6.6 shows how the optimal paths are between 0 and 2 GW higher than the original levels within the FES 2020 scenarios.

Figure 6.7 shows the level of interconnection to each European market for the four optimal paths. Two of the optimal paths result in additional interconnection to Ireland. The average Irish wholesale price is modelled as generally higher than GB, resulting in welfare generation opportunities. Also generating welfare is Ireland's synchronous generation constraint which imposes a limit on the level of demand that can be met by wind. These two factors mean British exports to Ireland exploit arbitrage and Irish exports to Britain avoid wind curtailment.



NOA

Figure 6.7 Optimal level of interconnection to each European market in 2040, for each scenario

Figure 6.8 shows the variation in length of optimal paths across the four scenarios and the variations in net present value (NPV) relative to the base case for each iteration. It also shows the composition of each NPV broken down by welfare, CAPEX and constraints. Not surprisingly, CAPEX is always negative relative to the base case. Constraints can result in both savings and additional costs, although in Figure 6.8 all constraints are savings.

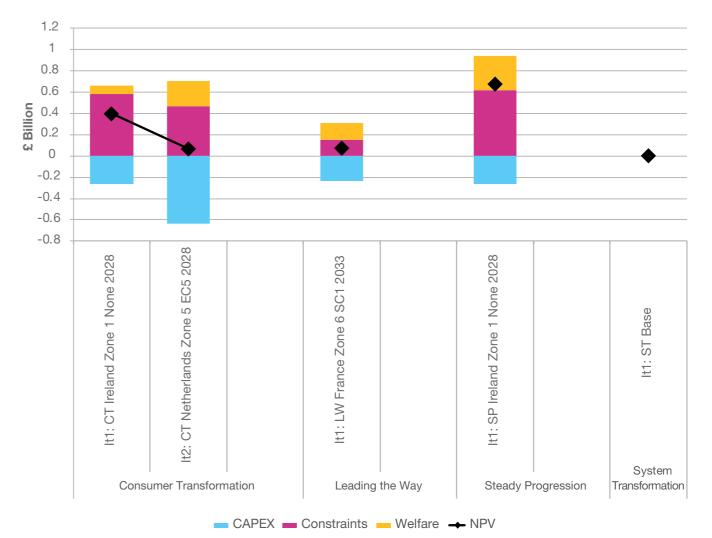
Only Consumer Transformation had an optimal path of more than one iteration, and for System Transformation, the winning study case from the first iteration was the base case, implying that no additional interconnection provided incremental value.

Figure 6.8 shows the low levels of additional welfare relative to the base case. This is because the baseline level of interconnection for each scenario was set at levels in the *FES* 2020 scenarios and as these have much higher levels than previous additions, there was very little additional SEW value created by adding more interconnection.

The additional interconnection to Ireland for Consumer Transformation iteration 1 and Steady Progression is primarily driven by the constraint savings from the interconnector and not by any additional SEW relative to the base case. Such constraint savings may well reduce in subsequent iterations of the *NOA* process as new network options are developed. Similarly, Consumer Transformation iteration 2 includes additional boundary capability for EC5 (East Anglia region) and Leading the Way includes additional boundary capability for SC1 (south coast region): the value obtained from these reinforcements may be negated in the next *NOA*.

Unlike previous years' *NOA* IC, where there were often many beneficial projects not in the optimal paths, that is they provided additional benefit relative to the base case, this year's study showed very few other projects producing positive net present value. This was again a result of using the *FES* 2020 levels of interconnection as the baseline level.

Figure 6.8 Net Present Value of each winning study case for the optimal path for each FES



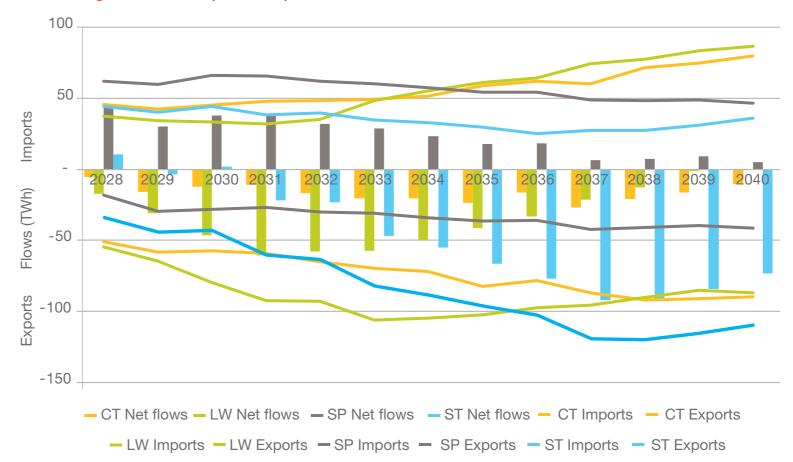
Outcome

GB consumer benefit

The GB consumer gains from interconnection to cheaper wholesale electricity markets. Figure 6.9 shows annual imports and exports for each of the optimal interconnection paths.

Steady Progression maintains net annual import flows across the study period, whereas Consumer Transformation shows marginal net annual export flows, and Leading the Way and System Transformation show significant annual net export flows, but with different profiles across the years.

Figure 6.9 Annual import and export flows

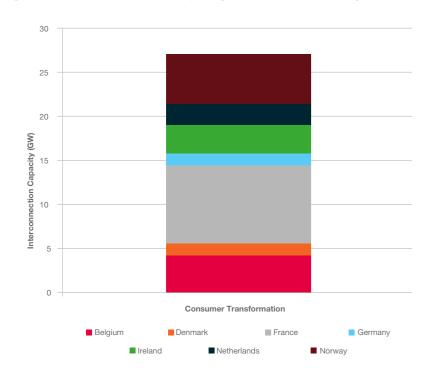


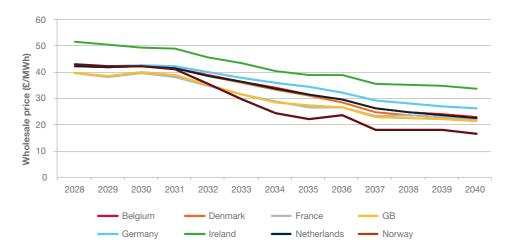
Figures 6.10 to 6.13 explore average annual wholesale prices for GB and the seven European markets for the four FES. The prices are not demand weighted. They also show the level of interconnection capacity as well as the annual import and export flows broken down by country.

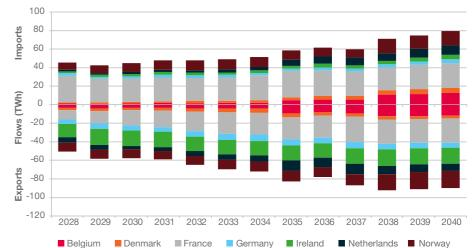
Consumer Transformation shows a marked decrease in wholesale electricity prices across Europe, with only Norway showing lower prices than GB. This drives high export flows across the interconnectors, particularly to France, Ireland and Norway. The wholesale price differences allow arbitrage

opportunities for imports to GB. Consumer Transformation shows lower levels of interconnection export than Leading the Way or System Transformation, although exports still reach over 80 TWh by 2037.

Figure 6.10 Interconnection capacity, wholesale electricity prices and import and export flows for the optimal path for Consumer Transformation



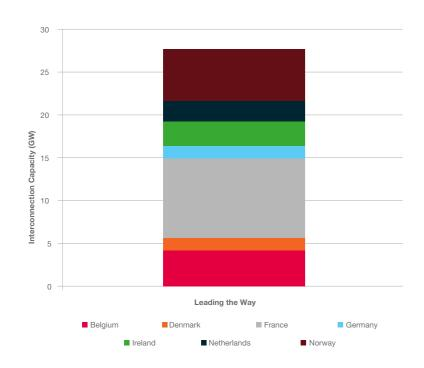


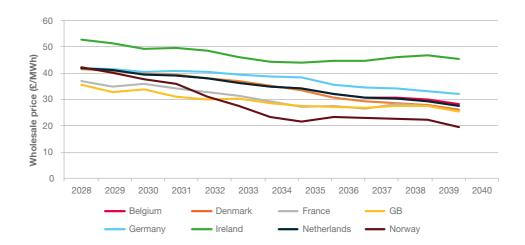


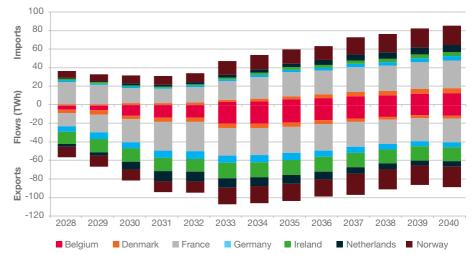
Leading the Way shows a decline in GB and other European wholesale prices, driven by increasing levels of renewable generation. At an annual average price level, GB has some of the lowest prices in Europe, only beaten by Norway. From 2028 to the early 2030s there is a sustained ramping up of exports to the continent as increasing volumes of intermittent renewable generation are commissioned in GB, driving down prices and allowing arbitrage opportunities for renewable energy export. Exports peak in 2033 at over 100 TWh. Leading the Way shows the highest levels of exports of all the scenarios for the first half of the 2030s, but these decline slightly in the second half of the decade.

There are significant imports from both France and Norway, when prices in these two countries are lower than in GB. Throughout the 2030s there is a sustained growth in imports to GB, with Leading the Way seeing the highest levels in 2040.

Figure 6.11 Interconnection capacity, wholesale electricity prices and import and export flows for the optimal path for Leading the Way



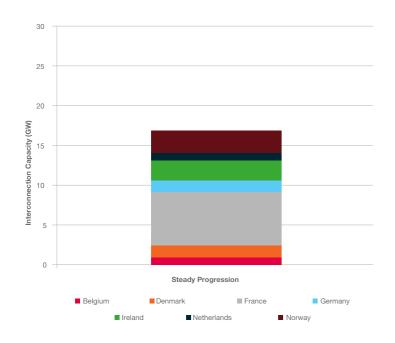


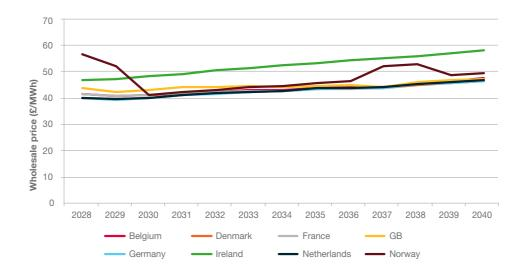


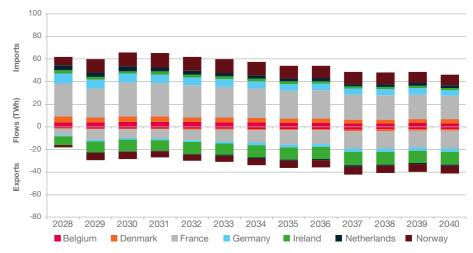
In general, Steady Progression shows GB wholesale prices to be higher than other countries, apart from Ireland. It has the highest levels of electricity prices of the four scenarios, as they are not reduced by the significant levels of renewable generation in the other three scenarios.

This leads to high import flows across the interconnectors, particularly from France, Norway and Germany. Steady Progression shows by far the lowest levels of exports of the four scenarios, as it has the lowest levels of intermittent renewable generation to drive down prices. The relatively high wholesale prices in Ireland lead to GB export arbitrage opportunities.

Figure 6.12 Interconnection capacity, wholesale electricity prices and import and export flows for the optimal path for Steady Progression







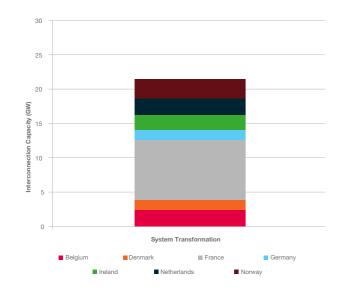
System Transformation has some of the lowest GB and other European wholesale prices driven by increasing levels of renewable generation. Of the three scenarios that achieve net zero by 2050, System Transformation sees the lowest level of imports, as it has the highest levels of dispatchable thermal generation using hydrogen as a fuel, transported through the repurposed gas transmission and distribution networks. Throughout the 2030s exports steadily increase, and peak

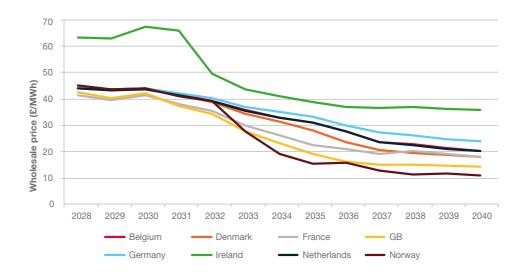
at roughly 120 TWh in 2038, the highest level seen across the four scenarios.

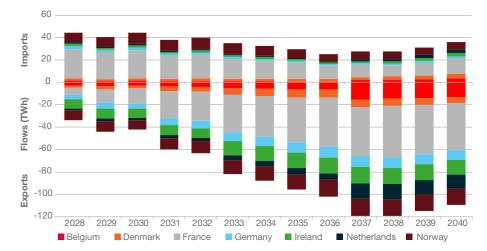
Electricity exports are highest in System Transformation because interconnectors are a source of flexibility to help balance the high levels of variable renewable generation and it has lower levels of electricity demand for electrolysis than the other net zero scenarios.

Also, the ambition to decarbonise with more centralised technologies leads to a focus on large-scale nuclear generation.

Figure 6.13 Interconnection capacity, wholesale electricity prices and import and export flows for the optimal path for System Transformation







Interaction of interconnectors and constraints

The impact of interconnectors on GB constraints costs is dependent on the location of the interconnector and the level of onshore reinforcement built to accommodate it.

Constraint costs are incurred when power in the merit order is limited by network restrictions. In this event, the System Operator will incur balancing mechanism costs from generation not able to output and offer generation elsewhere on the system to alleviate the constraint. Interconnection to different markets provides the System Operator with another balancing option. Additional interconnection to GB may either help or hinder system balancing, as balancing mechanism costs increase or decrease as network boundaries are further strained or relieved.

Flows across the GB network are from high levels of generation in the north to high levels of demand in the south. Interconnectors in the north may help alleviate constraints when exporting from GB and increase constraints when importing. Conversely, interconnectors in the south of England may reduce network constraints when importing and vice-versa.

This year, the optimal interconnection paths are short, indicating there is little opportunity for SEW value creation or constraint savings from additional interconnection. The former is due to the high level of interconnection already in the baseline for each scenario, and the latter indicates that further interconnection options do not provide significant additional constraint savings beyond that already seen in this year's *NOA*.



Environmental implications

Increased levels of interconnection bring significant benefits to GB and European consumers, through lower wholesale energy prices, greater use of renewable power and increased environmental benefits.

Reduction in CO₂ emissions

Interconnectors can increase access to renewable power, leading to reductions in CO₂. Interconnection allows surplus power from renewable generation to be exported, rather than curtailed. Figure 6.14 shows the annual CO₂ emissions from generation for each scenario for the final iteration optimal path.

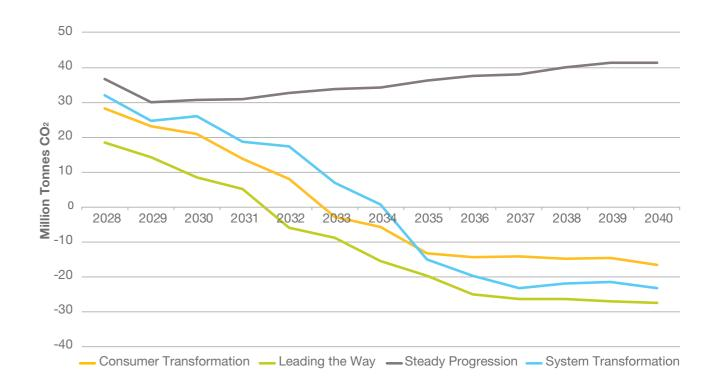
In last year's NOA IC we compared the levels of CO₂ emissions for each scenario between the base case and the optimal path. This year, the optimal paths are so short that is of little value, so we have compared the levels of CO₂ emissions across the scenarios. The three scenarios that achieve net zero energy system emissions by 2050 all show significant decreases in CO₂ emissions in the power sector from 2028,

achieving net negative emissions in the power sector by the early 2030s. Leading the Way achieves this first. Steady Progression never achieves net negative emissions in the power sector due to the significant levels of fossil fuel generation and lack of Carbon, Capture, Usage and Storage (CCUS). For Leading the Way to achieve the goal of energy system net zero by 2048, power sector emissions need to be negative by 2032.

The difference in emissions between Steady Progression and Leading the Way is roughly 70 million tonnes of CO₂ by 2040.

There is considerable uncertainty in quantifying the cost of greenhouse gas emissions, but using BEIS valuation of greenhouse gas emissions which sets a central price of carbon at £156/tonneCO₂ by 2040, this equates to over £10 bn (undiscounted) for that year.

Figure 6.14 Annual CO₂ emissions from generation for each scenario for the optimal paths



Reduction in Renewable Energy Supply (RES) curtailment

Interconnection allows surplus power from renewable generation to be exported, rather than curtailed. This may also replace more expensive fossil fuel generation, resulting in a reduction in prices and reduced curtailment of RES.

Figure 6.15 shows the annual levels of RES curtailment for Consumer Transformation and Steady Progression for the iteration one base case and for the final iteration optimal path.

Figure 6.15 shows that for Consumer Transformation, which has 106 GW of low carbon and renewable capacity by 2030, levels of RES curtailment are considerably higher than in Steady Progression, which has 82 GW of low carbon and renewable capacity by 2030. For both scenarios, in the paths with the optimal levels of additional GB interconnection, the levels of RES curtailment are lower, with Consumer Transformation roughly 24 TWh less and Steady Progression 14 TWh from 2028 to 2040. This equates to approximately 210 MW and 120 MW less RES curtailment for every hour over the thirteen-year period for Consumer Transformation and Steady Progression, respectively.

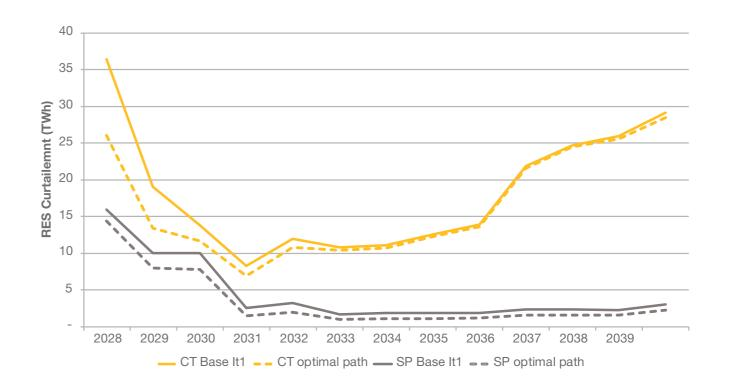


Figure 6.15 Annual levels of RES curtailment for Consumer Transformation for the base case and optimal paths

System Operability Analysis

We have not included in this year's NOA IC analysis a detailed exploration of the impact of interconnectors on the ESO's requirements for system operability. Interconnector system operability analysis will feature within our National Trends and Insights report to be published in February 2021, which forms part of our System Operability Framework.

Stakeholder feedback

Have your say

We continue to rely on stakeholder feedback to develop the NOA for Interconnectors methodology. We want to hear your views on this year's analysis and how we can improve next year's.

This year we used the FES 2020 levels of interconnection as our baseline to successfully complete the modelling. This has resulted in the baseline levels and optimal paths being similar. Over time the levels of interconnection within the FES scenarios and the optimal paths have tended to converge. We are keen to hear your views on the impact of this on the value of the analysis.

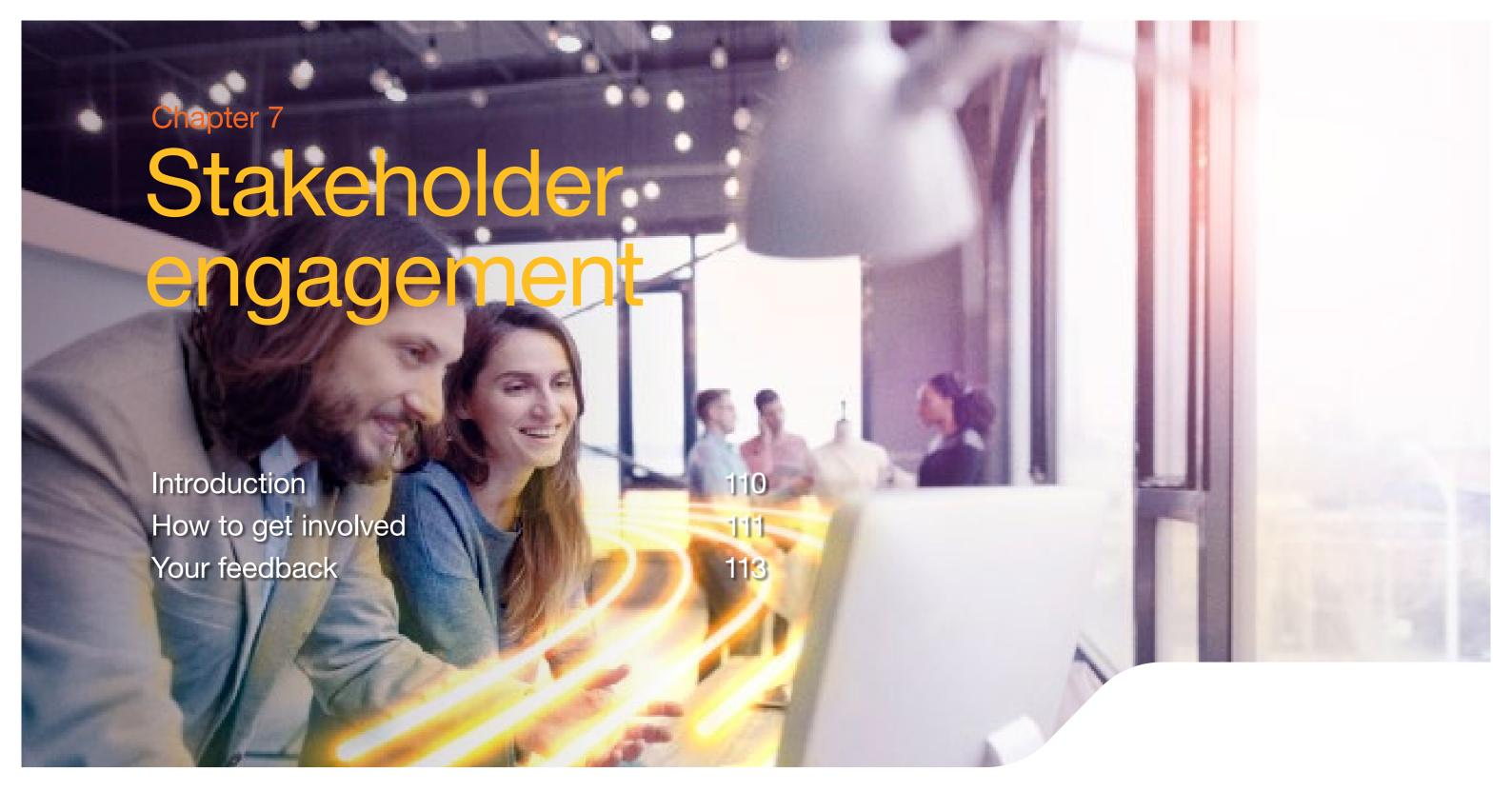
Next year we will begin to explore the potential impacts and benefits of hybrid interconnectors. We would value your views on how we should take this work forward.

We are keen to continue to develop our NOA IC analysis to provide more value to our stakeholders in next year's report. What additional improvements would you like to see?

We need your help to shape next year's methodology and look forward to your involvement in 2021.

You can send us your thoughts at noa@nationalgrideso.com





Stakeholder

Your feedback on the *NOA* publication helps us improve year-on-year. Our 2021 stakeholder engagement programme, which runs from when the *NOA* is published until May, is a great opportunity for you to give your views.

Your feedback is important for us to continue developing and improving the *NOA* and the *ETYS*. And because the two documents are closely related, we'll make sure the way we communicate and consult with you reflects this. We'll make sure that the *NOA* publication continues to add value by:

- collating and understanding your views and opinions
- providing opportunities for constructive debate throughout the process
- creating open and two-way communication to discuss assumptions, drivers and outputs; and
- telling you how your views have been used and reporting back on the engagement process.

The annual *NOA* review process will help us develop the publication and we encourage all parties to get involved to help us improve the publication every year.

We've redesigned our

NOA website to provide a

more intuitive and interactive
experience, helping you access
the results quicker and easier
than before.



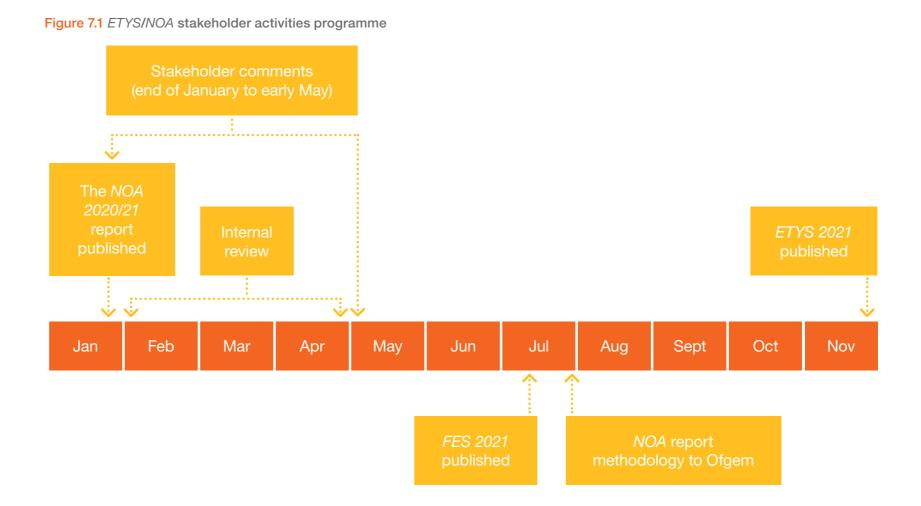
How to get involved

NOA methodology

Now the NOA is published, we'll start the review process and we look forward to having conversations with you between now and June 2021. This consultation will cover the NOA methodology and the look of the publication, as well as its contents. Because some parts of the NOA process start in May, we have already started on some of the methodology's higher-level aspirations.

Figure 7.1 shows our stakeholder activities programme and outlines our licence obligation dates.

Your feedback is important to us, and we urge you to get involved. With your early engagement, we can make sure your views are captured even before the formal consultation process begins.



How to get involved

How to get involved

Help shape the NOA Pathfinder projects

NOA Pathfinder projects look to resolve additional challenges on the electricity network including thermal, high voltage and stability constraints. There are three NOA pathfinder projects. They are:

Voltage Pathfinder	Stability Pathfinder	Constraint Management Pathfinder
Aims to find solutions to resolve regional high voltage issues.	Aims to address our immediate needs of national inertia and deliver local short circuit level needs in Scotland.	Aims to resolve network constraint issues and lower balancing costs.

- Help shape the direction of the pathfinder projects. You can do this by emailing: box.networkdevelopment.roadmap@nationalgrideso.com
- You can sign up to our mailing list to receive regular updates on progress of the NOA pathfinders.




Your feedback

We are always happy to listen to your views:

- at consultation events, such as our customer seminars
- through responses to noa@nationalgrideso.com
- at bilateral stakeholder meetings; and
- through any other means convenient for you
- you can also connect with us through social media.

We're continuing to ask readers to let us know what parts of the *NOA* are useful for them to help meet their business goals so we can continue to streamline the document. Please take the time to complete this short survey to help us understand how you use the *NOA*.



Appendix A

Economic analysis results

Table A.1 Scotland and the north of England region

Code	Option description	Potential	NOA 2019/20	NOA 2020/21	Commentary
		LOTI?	recommendation	recommendation	
BBNC	Beauly to Blackhillock 400kV double circuit addition	Υ	Do not start	Proceed	This reinforcement becomes 'critical' under three scenarios
	(cost band: £100 million - £500 million)				
BDUP	Uprate the Beauly to Denny 275kV circuit to 400kV		Not featured	Hold	
BLN2	Beauly to Loch Buidhe 275kV reinforcement (cost band: £100 million - £500 million)	Υ	Do not start	Proceed	This reinforcement becomes 'critical' under two scenarios
BPNC ¹	A new 400kV double circuit between Blackhillock and Peterhead		Not featured	Hold	
BYRE	Reconductor Blyth to Tynemouth 275kV circuit		Not featured	Do not start	
CBEU	Creyke Beck to Keadby advance rating		Hold	Hold	
CDHW	Cellarhead to Drakelow circuits thermal uprating		Hold	Proceed	This reinforcement becomes 'critical' under three scenarios
CDP1	Power control device along Cellarhead to Drakelow		Delay	Stop	This reinforcement is no longer 'critical' under any scenario
CDP2	Power control device along Cellarhead to Drakelow		Hold	Hold	
CDP3	Additional alternative power control devices along Cellarhead to Drakelow		Do not start	Hold	
CDP4	Additional alternative power control devices along Cellarhead to Drakelow		Hold	Stop	This reinforcement is no longer 'critical' under any scenario
CDRE	Cellarhead to Drakelow reconductoring		Stop	Stop	
CENC	South east Scotland to north east England AC onshore reinforcement		Not featured	Do not start	
CGNC	A new 400kV double circuit between Creyke Beck and the south Humber region	Υ	Proceed	Proceed	No change
	(cost band: £100 million - £500 million)				
CKPC	Power control device along Creyke Beck to Keadby to Killingholme		Hold	Hold	
CLNC	New north west England to Lancashire reinforcement		Not featured	Do not start	
CMNC	South east Scotland to north west England AC onshore reinforcement	Υ	Not featured	Proceed	This reinforcement is new for NOA 2020/21
	(cost band: £100 million - £500 million)				
CRPC	Power control device along Cottam to West Burton		Hold	Hold	
CS03	Commercial solution for the north of Scotland - stage 1		Not featured	Do not start	
CS04	Commercial solution for the north of Scotland - stage 2		Not featured	Do not start	
CS05	Commercial solution for Scotland and the north of England - stage 1		Not featured	Proceed	This reinforcement is new for NOA 2020/21
CS06	Commercial solution for Scotland and the north of England - stage 2		Not featured	Proceed	This reinforcement is new for NOA 2020/21
					•

Table A.1 Scotland and the north of England region (continued)

Code	Option description	Potential	NOA 2019/20	NOA 2020/21	Commentary
		LOTI?	recommendation	recommendation	
CTP2	Alternative power control device along Creyke Beck to Thornton		Proceed	Proceed	No change
СТР3	Additional power control devices along the Creyke Beck - Thornton 1 400kV circuit		Not featured	Do not start	
CVUP	Uprating the Clydesmill to Strathaven 275kV circuits to 400kV single circuit		Not featured	Do not start	
CWPC	Power control device along Cottam to West Burton		Hold	Hold	
DEP1	Additional power control devices along the Drax - Eggborough 1 400kV circuit		Not featured	Do not start	
DEPC	Power control device along Drax to Eggborough		Hold	Hold	
DLRE	Loch Buidhe to Dounreay 275kV double circuit reconductoring		Not featured	Hold	
DLUP	Uprate the Windyhill-Lambhill-Denny North 275kV circuit to 400kV		Do not start	Hold	
DNEU	Denny North 400/275kV second supergrid transformer		Hold	Hold	
DREU	Generator circuit breaker replacement to allow Thornton to run a two-way split		Do not start	Do not start	
DWN2	Denny to Wishaw 400kV reinforcement		Do not start	Delay	A decision to invest was not deemed economical this year
DWNO	Denny to Wishaw 400kV reinforcement		Proceed	Proceed	No change
DWUP	Establish Denny North-Clydesmill-Wishaw single 400kV circuit from		Do not start	Proceed	This reinforcement becomes 'critical' under three scenarios
	existing 275kV circuits				
E2D2	Eastern Scotland to England link: Torness to Cottam offshore HVDC		Proceed	Stop	This reinforcement is no longer 'critical' in any scenario
E2D3	Eastern Scotland to England link: Torness to Drax offshore HVDC		Do not start	Do not start	
E2DC	Eastern subsea HVDC link from Torness to Hawthorn Pit	Υ	Proceed	Proceed	No change
	(cost band: £1000 million - £1500 million)				
E4D2	Eastern Scotland to England link: Peterhead to Cottam offshore HVDC		Do not start	Do not start	
E4D3	Eastern Scotland to England link: Peterhead to Drax offshore HVDC	Υ	Proceed	Proceed	No change
	(cost band: £2000 million - £2500 million)				
E4DC	Eastern Scotland to England link: Peterhead to Hawthorn Pit offshore HVDC		Stop	Stop	
E4L5	Eastern Scotland to England 3rd link: Peterhead to the south Humber offshore HVDC	Υ	Proceed	Proceed	No change
	(cost band: £2000 million - £2500 million)				

Table A.1 Scotland and the north of England region (continued)

Code	Option description	Potential LOTI?	NOA 2019/20 recommendation	NOA 2020/21 recommendation	Commentary
E5L5	Eastern Scotland to England 3rd link: Blackhillock to the south Humber offshore HVDC		Do not start	Do not start	
ECU2	East coast onshore 275kV upgrade		Proceed	Proceed	No change
ECUP	East coast onshore 400kV incremental reinforcement		Proceed	Proceed	No change
ECVC	Eccles hybrid synchronous compensators and real-time rating system		Proceed	Proceed	No change
EDNC	Uprate Brinsworth and Chesterfield double circuit to 400kV and a new 400kV double	Υ	Not featured	Proceed	This reinforcement is new for NOA 2020/21
	circuit between Ratcliffe and Chesterfield (cost band: £100 million - £500 million)				
EHRE	Elvanfoot to Harker reconductoring		Stop	Hold	
FBRE	Beauly to Fyrish 275kV double circuit reconductoring		Do not start	Do not start	
FINS	East coast 132kV upgrade		Do not start	Do not start	
GWNC	A new 400kV double circuit between the south Humber area and south Lincolnshire	Υ	Proceed	Proceed	No change
	(cost band: £500 million - £1000 million)				
HAE2	Harker supergrid transformer 6 replacement		Proceed	Proceed	No change
HAEU	Harker supergrid transformer 5 and supergrid transformer 9A banking arrangement		Proceed	Proceed	No change
HFRE	Reconductor Harker to Fourstones double circuit		Do not start	Do not start	
HNNO	Hunterston East-Neilston 400kV reinforcement		Proceed	Proceed	No change
HSP3	Additional power control device along Harker to Stella West		Not featured	Do not start	
HSR1	Reconductor Harker to Stella West		Hold	Stop	
KBRE	Knocknagael to Blackhillock 275kV double circuit reconductoring		Stop	Stop	
KWHW	Keadby to West Burton circuits thermal uprating		Hold	Hold	
KWPC	Power control device along Keadby to West Burton		Hold	Hold	
LBRE	Beauly to Loch Buidhe 275kV double circuit OHL reconductoring		Hold	Hold	
LCU2	Eastern 400kV reinforcement		Not featured	Do not start	
LRNC	South Lincolnshire to Rutland reinforcement	Υ	Not featured	Hold	
LWUP	Longannet 400kV reinforcement		Not featured	Do not start	

Table A.1 Scotland and the north of England region (continued)

Code	Option description	Potential LOTI?	NOA 2019/20 recommendation	NOA 2020/21 recommendation	Commentary
MRP1	Power control device along Penwortham to Washway Farm to Kirkby		Do not start	Do not start	
MRP2	Additional power control devices at both Harker and Penwortham		Not featured	Proceed	This reinforcement is new for NOA 2020/21
NEMS	225MVAr MSCs within the north east region		Hold	Hold	
NEP1	Power control device along Blyth to Tynemouth and Blyth to South Shields		Proceed	Hold	This reinforcement is no longer 'critical' in any scenario
NEPC	Power control device along Blyth to Tynemouth and Blyth to South Shields		Hold	Hold	
NOPC	Power control device along Norton to Osbaldwick		Hold	Hold	
NOR1	Reconductor 13.75km of Norton to Osbaldwick 400kV double circuit		Stop	Stop	
NOR2	Reconductor 13.75km of Norton to Osbaldwick number 1 400kV circuit		Proceed	Stop	This reinforcement has been superceded by new reinforcement NOR5
NOR4	Reconductor 13.75km of Norton to Osbaldwick number 2 400kV circuit		Hold	Hold	
NOR5	Reconductor 13.75km of Norton to Osbaldwick number 1 400kV circuit to a higher rated conductor		Not featured	Hold	
NSM1	225MVAr MSCs within the north east region		Not featured	Hold	
NSM2	225MVAr MSCs within the north east region		Not featured	Do not start	
NSM3	225MVAr MSCs within the north east region		Not featured	Do not start	
OENO	A new 400kV double circuit within Yorkshire between Eggborough and Osbaldwick		Stop	Stop	
OPN1	A new 400kV double circuit between the existing Norton to Osbaldwick circuit and Poppleton and relevant 400kV upgrades		Do not start	Do not start	
OPN2	A new 400kV double circuit between the existing Norton to Osbaldwick circuit and Poppleton and relevant 275kV upgrades (cost band: £100 million - £500 million)	Y	Proceed	Proceed	No change
OPN4	A new alternative 400kV double circuit between the existing Norton to Osbaldwick and Poppleton and relevant 275kV upgrades		Do not start	Do not start	
OPN5	A new 400kV double circuit between the existing Norton to Osbaldwick and Poppleton and relevant 275kV and 400kV upgrades		Not featured	Do not start	
PFRE	Reconductor Penwortham to Washway Farm 275kV double circuit		Not featured	Do not start	

Table A.1 Scotland and the north of England region (continued)

Code	Option description	Potential	NOA 2019/20	NOA 2020/21	Commentary
		LOTI?	recommendation	recommendation	
PMU1	Yorkshire reinforcement upgrade 1		Not featured	Do not start	
PMU2	Yorkshire reinforcement upgrade 2		Not featured	Do not start	
PSDC	Spittal to Peterhead HVDC reinforcement		Not featured	Do not start	
PWMS	Two 225MVAr MSCs at Penwortham		Hold	Hold	
SBDC	Spittal to Blackhillock HVDC reinforcement		Not featured	Hold	
SBRE	Reconductor South Shields to West Boldon 275kV circuit		Not featured	Do not start	
SHNS	Upgrade substation in the south Humber area		Proceed	Proceed	No change
SLU2	Loch Buidhe to Spittal 275kV reinforcement		Not featured	Do not start	
SNHW	Spennymoor to Norton circuit thermal uprating		Not featured	Do not start	
SSHW	Stella West to Spennymoor circuit thermal uprating		Not featured	Hold	
TBRE	Reconductor Tynemouth to West Boldon 275kV circuit		Not featured	Do not start	
TDP2	Additional power control device along Drax to Thornton		Hold	Hold	
TDPC	Power control device along Drax to Eggborough		Hold	Hold	
TDR1	Reconductor Drax to Thornton 2 circuit		Not featured	Hold	
TDR2	Reconductor Drax to Thornton 1 circuit		Not featured	Hold	
TFPC	Power control device on Tealing to Westfield circuit		Not featured	Hold	
TGDC	Eastern subsea HVDC Link from south east Scotland to south Humber area	Υ	Not featured	Proceed	This reinforcement is new for NOA 2020/21
	(cost band: £1500 million - £2000 million)				
THDC	Alternative staged eastern subsea HVDC link from Torness to Hawthorn Pit		Not featured	Do not start	
THS1	Installation of a single series reactor at Thornton substation		Proceed	Proceed	No change
TKU2	Alternative east coast onshore phase 2 reinforcement		Not featured	Do not start	
TKUP	East coast onshore 400kV phase 2 reinforcement		Do not start	Do not start	
TLNO	Torness to north east England AC onshore reinforcement		Proceed	Stop	This reinforcement has been superceded by new reinforcement CMNC

Table A.1 Scotland and the north of England region (continued)

Code	Option description	Potential LOTI?	NOA 2019/20 recommendation	NOA 2020/21 recommendation	Commentary
TTNC	New north east England to north Yorkshire reinforcement		Not featured	Do not start	
TUEU	Tummel reconfiguration		Do not start	Do not start	
WHTI	Tee-in of the West Boldon to Hartlepool circuit at Hawthorn Pit		Proceed	Proceed	No change
WLTI	Windyhill-Lambhill-Longannet 275kV circuit turn-in to Denny North 275kV substation		Delay	Proceed	This reinforcement becomes 'critical' under three scenarios
WORE	Reconductor West Boldon to Offerton 275kV circuit		Not featured	Do not start	
WRRE	Reconductor West Burton to Ratcliffe-on-Soar circuit		Do not start	Hold	

121

Economic analysis results

Table A.2 South and east of England region

Code	Option description	Potential LOTI?	NOA 2019/20 recommendation	NOA 2020/21 recommendation	Commentary
AENC	A new 400kV double circuit in north East Anglia (Cost band: £100 million - £500 million)	Υ	Not featured	Proceed	This reinforcement is new for NOA 2020/21
ATNC	A new 400kV double circuit in south East Anglia (Cost band: £100 million - £500 million)	Υ	Not featured	Proceed	This reinforcement is new for NOA 2020/21
BFHW	Bramley to Fleet circuits thermal uprating		Hold	Hold	
BFPC	Power control device along Bramley to Fleet		Not featured	Hold	
BFRE	Bramley to Fleet reconductoring		Hold	Hold	
BMM2	225MVAr MSCs at Burwell Main		Proceed	Proceed	No change
BPRE	Reconductor the newly formed second Bramford to Braintree to Rayleigh main circuit		Proceed	Proceed	EISD submitted for NOA 2020/21 is one year earlier
BRRE	Reconductor remainder of Bramford to Braintree to Rayleigh route		Proceed	Hold	This reinforcement is no longer 'critical' under any scenario
BTNO	A new 400kV double circuit between Bramford and Twinstead		Proceed	Proceed	No change
	(Cost band: £100 million - £500 million)				
BWRE	Reconductor Barking to West Ham double circuit		Do not start	Hold	
CS07	Commercial solution for East Anglia - stage 1		Not featured	Proceed	This reinforcement is new for NOA 2020/21
CS08	Commercial solution for East Anglia - stage 2		Not featured	Proceed	This reinforcement is new for NOA 2020/21
CS09	Commercial solution for the south coast - stage 1		Not featured	Do not start	
CS10	Commercial solution for the south coast - stage 2		Not featured	Do not start	
CTRE	Reconductor remainder of Coryton South to Tilbury circuit		Hold	Proceed	This reinforcement becomes 'critical' under all scenarios
ESC1	Second Elstree to St John's Wood 400kV circuit		Hold	Hold	
FMHW	Feckenham to Minety circuit thermal uprating		Not featured	Hold	
FMPC	Power control device along Feckenham to Minety		Not featured	Hold	
FMRE	Feckenham to Minety circuit reconductoring		Not featured	Do not start	
FWPC	Power control device along Feckenham to Walham		Not featured	Hold	

122

Economic analysis results

Table A.2 South and east of England region (continued)

Code	Option description	Potential LOTI?	NOA 2019/20 recommendation	NOA 2020/21 recommendation	Commentary
HBUP	Uprate Bridgewater to 400kV and reconductor the route to Hinkley		Hold	Stop	
HENC	Hertfordshire reinforcement		Not featured	Do not start	
HWUP	Uprate Hackney, Tottenham and Waltham Cross 275kV to 400kV	Υ	Stop	Proceed	This reinforcement becomes 'critical' under all scenarios. Change is due to updated technical data provided for NOA 2020/21
IFHW	Feckenham to Ironbridge circuit thermal uprating		Not featured	Hold	
IFR1	Feckenham to Ironbridge circuit reconductoring		Not featured	Do not start	
MBHW	Bramley to Melksham circuits thermal uprating		Proceed	Hold	This reinforcement is no longer 'critical' under any scenario
MBRE	Bramley to Melksham reconductoring		Hold	Hold	
NBRE	Reconductor Bramford to Norwich double circuit		Hold	Hold	
NIM1	225MVAr MSCs at Ninfield		Not featured	Hold	
NIM2	225MVAr MSCs at Ninfield		Not featured	Hold	
NOM1	225MVAr MSCs at Norwich		Hold	Hold	
NOM2	225MVAr MSCs at Norwich		Hold	Hold	
NTP1	Power control device along North Tilbury		Proceed	Hold	This reinforcement is no longer 'critical' under any scenario
PEM1	225MVAr MSCs at Pelham		Hold	Proceed	This reinforcement becomes 'critical' under two scenarios
PEM2	225MVAr MSCs at Pelham		Hold	Proceed	This reinforcement becomes 'critical' under two scenarios
RHM1	225MVAr MSCs at Rye House		Hold	Proceed	This reinforcement becomes 'critical' under one scenario
RHM2	225MVAr MSCs at Rye House		Hold	Proceed	This reinforcement becomes 'critical' under one scenario
RTRE	Reconductor remainder of Rayleigh to Tilbury circuit		Proceed	Proceed	No change
SCD1	New offshore HVDC link between Suffolk and Kent option 1	Υ	Proceed	Proceed	No change
	(Cost band: £1000 million - £1500 million)				
SCD2	New offshore HVDC link between Suffolk and Kent option 2		Hold	Stop	
SCN1	New 400kV transmission route between south London and the south coast		Stop	Stop	

Table A.2 South and east of England region (continued)

Code	Option description	Potential	NOA 2019/20	NOA 2020/21	Commentary
		LOTI?	recommendation	recommendation	
SEEU	Reactive series compensation protective switching scheme		Proceed	Hold	This reinforcement is no longer 'critical' under any scenario
SER1	Elstree to Sundon reconductoring		Proceed	Proceed	No change
SER2	Elstree–Sundon 2 circuit turn-in and reconductoring		Hold	Hold	
TENC	Thames Estuary reinforcement (Cost band: £100 million - £500 million)	Υ	Not featured	Proceed	This reinforcement is new for NOA 2020/21
TGP1	Power control device along Tilbury to Grain		Not featured	Hold	
THRE	Reconductor Hinkley Point to Taunton double circuit		Hold	Hold	
TKP1	Power control device along Tilbury to Kingsnorth		Not featured	Hold	
TKRE	Tilbury to Grain and Tilbury to Kingsnorth upgrade	Υ	Proceed	Hold	This reinforcement is no longer 'critical' under any scenario
WAM1	225MVAr MSCs at Walpole		Hold	Hold	
WAM2	225MVAr MSCs at Walpole		Hold	Hold	
WSEU	Thermal upgrade for Sundon and Wymondley 400kV substation		Not featured	Hold	
WSR1	Sundon-Wymondley circuit 1 reconductoring		Not featured	Hold	
WSR2	Sundon-Wymondley circuit 2 reconductoring		Not featured	Hold	
WTUP	Uprate Tilbury to Waltham Cross route from 275kV to 400kV		Not featured	Do not start	
WYTI	Wymondley turn-in		Hold	Hold	

Tables A.1–3 present the results from our cost-benefit analysis. The results present the recommendations from last year's NOA for comparison and indicate whether an option meets the criteria as a LOTI project. We also include cost bands for options with a "Proceed" recommendation that satisfy the competition criteria. These options and their cost bands have been highlighted.

Table A.3 Wales

Code	Option description	Potential	NOA 2019/20	NOA 2020/21	Commentary
		LOTI?	recommendation	recommendation	
MIC1	Cable replacement at Severn Tunnel	Υ	Not featured	Hold	
PTC1	Pentir to Trawsfynydd cable replacement	Υ	Not featured	Hold	
PTNO	North Wales reinforcement	Υ	Not featured	Delay	A decision to invest was not deemed economical this year
WCC1	Cable replacement at Hinksey		Not featured	Hold	

Appendix B

LOTI projects



OA / Appendix B / LOTI projects 126

B.1 Eastern network reinforcement

We have assessed six permutations of the early subsea HVDC link options for potential landing points within the north of England:

- E4DC Eastern Scotland to England link:
 Peterhead to Hawthorn Pit offshore HVDC
- E4D2 Eastern Scotland to England link:
 Peterhead to Cottam offshore HVDC
- E4D3 Eastern Scotland to England link:
 Peterhead to Drax offshore HVDC
- E2DC Eastern subsea HVDC link from Torness to Hawthorn Pit
- E2D2 Eastern Scotland to England link:
 Torness to Cottam offshore HVDC
- E2D3 Eastern Scotland to England link:
 Torness to Drax offshore HVDC

We also added a further option this year to test optimal capacity of the E2DC link, where a staged approach to delivering a 2.8GW link as an alternative to the assumed 2GW of the above, in the form of THDC option. This is due in part to

the increasing levels of generation expected local to the Torness area in SPT's area.

The links from Peterhead along with associated onshore works, can increase transfer capability on boundaries B1a down to B8². The links from Torness increase transfer capability on boundaries B6 down to B8³.

The scope of the eastern onshore reinforcements involves increasing the capacity of the existing eastern onshore circuits between Blackhillock and Kincardine that cross B1a, B2 and B4, by initially augmenting their capability at 275kV. Further uplift in capacity will be delivered by uprating these circuits to operate at 400kV. Both projects have consistently been identified as 'critical' and are included within the RIIO-T2 base allowance. Additionally, onshore network reinforcement is included to develop the network in the central belt of Scotland and increase the capability of the B5 boundary by establishing a new 400kV corridor between Denny and Wishaw in the SPT network.

To reflect the significant increase in system transfer requirements driven by the new Net Zero Future Energy Scenarios, several additional options were included. These include additional onshore reinforcements, as well as further offshore HVDC links between the north east of Scotland (Peterhead) and England and between the south east of Scotland (in the Torness area) and England:

- E4L5 Eastern Scotland to England 3rd link: Peterhead to the south Humber offshore HVDC
- E5L5 Eastern Scotland to England 3rd link: Blackhillock to the south Humber offshore HVDC
- TGDC Eastern subsea HVDC link from south east Scotland to south Humber area
- TLNO Torness to north east England AC onshore reinforcement

¹ The NETS SQSS is the National Electricity Transmission System Security and Quality of Supply Standard. GB Transmission Owners have licence obligations to develop their transmission systems in accordance with the NETS SQSS.

² Depending on onshore location in the north of England.

³ Depending on onshore location in the north of England.

- CMNC South east Scotland to north west England AC onshore reinforcement
- CENC South east Scotland to north east England AC onshore reinforcement
- CLNC New north west England to Lancashire reinforcement

/ LOTI projects

Appendix B

 TTNC – New north east England to north Yorkshire reinforcement

The additional HVDC links from Peterhead and Blackhillock can increase transfer capability on boundaries B1a down to B8⁴. The additional HVDC link from Torness increases transfer capability on boundaries B6 down to B8⁵.

The recommendation from the 2020/21 NOA process is to progress the following reinforcements for the eastern network in the northern region this year to maintain the earliest in-service date (EISD):

- ECU2 East coast onshore 275kV upgrade
- ECUP East coast onshore 400kV incremental reinforcement

- E2DC Eastern subsea HVDC link: Torness to Hawthorn Pit
- E4D3 Eastern Scotland to England link:
 Peterhead to Drax offshore HVDC
- DWNO Denny to Wishaw 400kV reinforcement
- E4L5 Eastern Scotland to England 3rd link: Peterhead to the south Humber Offshore HVDC
- TGDC Eastern subsea HVDC link from south east Scotland to south Humber area
- CMNC South east Scotland to north west England AC onshore reinforcement

The need to reinforce the transmission network is driven by the growth of mainly renewable generation and interconnectors in the SHE Transmission, SPT and NGET (north England) areas, including offshore windfarms and interconnectors situated in the Moray Firth, in the Firth of Forth and off the north east coast of England. Required transfers for boundaries

B4, B6, B7, B7a and B8 for the four 2020 Future Energy Scenarios can be found in sections 3.1 and 3.2 (in chapter 3) of the ETYS 2020. The figures also show current network capabilities across the boundaries, as well as the annual power flow for each scenario. Expected future power flows are greatly above current network capability. Further information on how to interpret these boundary graphs is included in this year's ETYS. The difference between the required transfers and the network capability shows a need for further network reinforcement, which is assessed economically against cost of constraints via the NOA process.

2. Option development

Reinforcement options have been developed in the eastern network in the northern region to improve boundary capability across boundaries B1a to B8. These consider onshore and offshore solutions and are at varying levels of development. To reflect the significant increase in system transfer requirements for this year, we have proposed additional options which include additional onshore reinforcements and further

offshore HVDC links between the North of Scotland and England and between the South East of Scotland and England.

Appendix B

2.1 Notable Options

(a) East coast onshore 275kV upgrade (ECU2)

Establish a new 275kV substation at Alyth, including shunt reactive compensation, extend Tealing 275kV substation and install two phase shifting transformers; re-profile the 275kV circuits between Kintore, Alyth and Kincardine, and Tealing, Westfield and Longannet, and uprate the cable sections at Kincardine and Longannet. This option provides additional transmission capacity across boundaries B1a, B2 and B4 and is included within the RIIO-T2 base allowance.

(b) East coast onshore 400kV incremental reinforcement (ECUP)

Following ECU2, establish a new 400kV substation at Kintore, uprate Alyth substation for 400kV operation, re-insulate the 275kV circuits between Blackhillock, Peterhead,

⁴ Depending on onshore location in the north of England

⁵ Depending on onshore location in the north of England

Appendix B

LOTI projects

LOTI projects

Rothienorman, Kintore, Fetteresso, Alyth and Kincardine for 400kV operation and install phase shifting transformers at Blackhillock. This provides additional transmission capacity across boundaries B1a, B2 and B4 and is included within the RIIO-T2 base allowance.

(c) Denny to Wishaw 400kV reinforcement (DWNO)

Construct a new 400kV double circuit from Bonnybridge to Newarthill and reconfigure associated sites to establish a fourth north-to-south double circuit supergrid route through the Scottish central belt.

One side of the new overhead line will be operated at 400kV, the other at 275kV. This will establish Denny-Bonnybridge, Bonnybridge-Wishaw, Wishaw-Strathaven No.2 and Wishaw-Torness 400kV circuits, and a Denny-Newarthill-Easterhouse 275kV circuit. This provides additional transmission capacity across boundary B5.

Ahead of the completion of DWNO, there may be benefit in completing option DWUP, using

existing 275kV overhead line circuits ahead of the construction of a new double circuit, reconfigured to establish a 400kV single circuit between Denny North, Clydesmill and Wishaw. If completed in combination with DWNO the result is two new additional 400kV circuits over B5, establishing a total of three 400kV circuits over B5.

(d) Eastern Scotland to England link: Peterhead to Hawthorn Pit offshore **HVDC (E4DC)**

Construct a new offshore 2GW HVDC subsea link from Peterhead to Hawthorn Pit (north of England), including AC/DC converter stations and associated AC onshore works at both ends of the link. At Hawthorn Pit, works include a new 400kV Hawthorn Pit substation, uprating of the Hawthorn Pit-Norton circuit and associated circuit reconfiguration works in the area. This provides additional transmission capacity across boundaries, B1a, B2, B4, B5, B6, B7, and B7a.

(e) Eastern Scotland to England link: Peterhead to Cottam offshore HVDC (E4D2)

Construct a new offshore 2GW HVDC subsea link from Peterhead to Cottam (north Nottinghamshire), including AC/DC converter stations and associated AC onshore works at both ends of the link. The works at Cottam connect into a spare bay at Cottam 400kV substation. This provides additional transmission capacity across boundaries B1a, B2, B4, B5, B6, B7, B7a and B8.

(f) Eastern Scotland to England link: Peterhead to Drax offshore HVDC (E4D3)

Construct a new offshore 2GW HVDC subsea link from Peterhead to Drax (Yorkshire), including AC/DC converter stations and associated AC onshore works at both ends of the link. At Peterhead, work includes the upgrade of the 275kV circuits along the Blackhillock-Rothienorman-Peterhead route to 400kV operation. Work at Drax involves connecting into a new bay at the 400kV substation and may also include associated

fault level mitigation. This gives additional transmission capacity across boundaries B1a, B2, B4, B5, B6, B7, B7a and B8.

(g) Eastern subsea HVDC link from Torness to Hawthorn Pit

Construct a new offshore 2GW HVDC subsea link from the Torness area to Hawthorn Pit. including AC/DC converter stations and associated AC works. The AC onshore works in the Torness area include extension of the pre-existing 'Branxton 400kV substation' by two 400kV GIS bays to provide connection to the 'Branxton Converter Station'. At Hawthorn Pit a new 400kV Hawthorn Pit substation will be needed, along with uprating the Hawthorn Pit-Norton circuit and associated circuit reconfiguration works. This provides additional transmission capacity across boundaries B6, B7 and B7a.

(h) Eastern Scotland to England link: Torness to Cottam offshore HVDC (E2D2)

Construct a new offshore 2GW HVDC subsea link from the Torness area to Cottam, including

LOTI projects

AC/DC converter stations and associated AC works at Torness and Cottam. The AC onshore works around Torness include extension of the pre-existing 'Branxton 400kV substation' by two 400kV GIS bays to connect to the 'Branxton Converter Station'. The AC onshore works at Cottam connect into a spare bay at the 400kV substation. This provides additional transmission capacity across boundaries B6, B7, B7a and B8.

(i) Eastern Scotland to England link: Torness to Drax offshore HVDC (E2D3)

Construct a new offshore 2GW HVDC subsea link from the Torness area to Drax, including AC/DC converter stations and associated AC works at Torness and Drax. AC onshore works around Torness include extension of the preexisting 'Branxton 400kV substation' by two 400kV GIS bays connecting to the 'Branxton Converter Station'. Work at Drax includes connecting into a new bay at the 400kV substation and may also include associated fault level mitigation. This provides additional transmission capacity across boundaries B6, B7, B7a and B8.

(j) Alternative staged eastern subsea HVDC link from Torness to Hawthorn Pit (THDC)

Construct a two-stage 2.8GW HVDC subsea link from Torness to Hawthorn Pit, in two 1.4GW stages. The AC onshore works around Torness include extension of the pre-existing 'Branxton 400kV substation' by two 400kV GIS bays to connect to the 'Branxton Converter Station'. At Hawthorn Pit work includes a new 400kV substation, uprating of the Hawthorn Pit-Norton circuit and associated circuit reconfiguration works. This provides additional transmission capacity across boundaries B6, B7 and B7a.

(k) Eastern Scotland to England 3rd link: Peterhead to the south Humber offshore HVDC (E4L5)

Following completion of both the first (E2DC) and second (E4D3) eastern HVDC links from Scotland to the north east of England construct a second offshore 2GW HVDC subsea link from Peterhead terminating at a substation in the south Humber area. Works to include AC/DC converter stations and associated AC onshore works at both ends of the link. The

required works at the Peterhead end include a new 400kV double circuit between Blackhillock and Peterhead via New Deer (BPNC). In south Humber works include substation equipment and circuit upgrades once the best location has been identified. This provides additional transmission capacity across boundaries B1a, B2, B4, B5, B6, B7, B7a and B8.

(I) Eastern Scotland to England 3rd link: Blackhillock to the south Humber offshore HVDC (E5L5)

Following completion of both the first (E2DC) and second (E4D3) Eastern HVDC Links from Scotland to the north east of England construct a 2GW HVDC subsea link from Blackhillock terminating at a substation in the south Humber area. Works to include AC/DC converter stations and associated AC onshore works at both ends of the link. Work in south Humber includes substation equipment and circuit upgrades once the best location has been identified. This provides additional transmission capacity across boundaries B1a, B2, B4, B5, B6, B7, B7a and B8.

(m) Eastern subsea HVDC link from south east Scotland to south Humber area (TGDC)

Following completion of both the first (E2DC) and second (E4D3) Eastern HVDC Links from Scotland to the north east of England construct a 2GW HVDC subsea link from the Torness area terminating at a substation in the south Humber area. Works to include AC/DC converter stations and AC onshore works at both ends of the link. This provides additional transmission capacity across boundaries B6, B7, B7a and B8.

(n) South east Scotland to north west England AC onshore reinforcement (CMNC)

Install a new 400kV double circuit from a substation in the south-east of the SPT area to a substation in NGET's north west area, and install new substation equipment. This forms a new east-west circuit crossing the B6 boundary and is also required to facilitate large renewable connection applications in the Scottish borders, which cannot be supported without major new built transmission assets.

LOTI projects

(o) South east Scotland to north east England AC onshore reinforcement (CENC)

Install a new 400kV double circuit from a substation in the south-east of the SPT area to a substation in NGET's north east area, and new substation equipment. This forms a new circuit crossing the B6 boundary and is also required to facilitate large renewable connection applications in the Scottish borders, which cannot be supported without major new built transmission assets.

(p) Torness to north east England AC onshore reinforcement (TLNO)

Install a new double circuit from a new 400kV substation in the Torness area to the transmission system in north east England. Construct a new 400kV double circuit from the Torness area to a suitable connection point in north east England, including additional substation equipment. This provides additional thermal capacity across boundaries B6, B7 and B7a.

2.2 Lead options

In the 2020/21 NOA, ECU2, ECUP, E2DC, DWNO (or the alternative staged approach). E4D3, E4L5, TGDC and CMNC have been identified as the most efficient and beneficial reinforcements.

(a) East coast onshore 275kV upgrade (ECU2)

ECU2 has a "Proceed" recommendation in NOA 2020/21. It is justified in all four 2020 FES and has been identified as 'critical' for four consecutive years. It reinforces boundary B1a to B4 and is the earliest reinforcement option to release B4 boundary constraints with its EISD of 2023. ECU2 is included in the RIIO-T2 base allowance.

(b) East coast onshore 400kV incremental reinforcement (ECUP)

ECUP is in the 'optimal' path and 'critical' in all four scenarios. As a further onshore network upgrade to ECU2 on the east coast, it unlocks system constraints from B2 to B4,

especially boundary B4. It has a "Proceed" recommendation and is also included in the RIIO-T2 base allowance.

(c) Eastern subsea HVDC link from Torness to Hawthorn Pit (E2DC)

E2DC is in the 'optimal' path and 'critical' in all four FES 2020. It unlocks transmission constraints across boundary B5 to B7a from 2027 onwards. With help of B7a and B8 reinforcements transporting Scottish energy further south, E2DC is required as early as possible to maximise its value.

(d) Eastern Scotland to England link: Peterhead to Cottam offshore HVDC (E4D3)

E4D3 is identified in the 'optimal' path and 'critical' in all four 2020 FES. An eastern Link from Peterhead has been 'critical' for five years, with E4D3 being the recommended option for the last three years. It provides additional boundary capability between B1a and B8.

(e) Eastern Scotland to England 3rd link: Peterhead to the south Humber offshore HVDC (E4L5)

E4L5 is identified in the 'optimal' reinforcement path and 'critical' across all four of the 2020 FES. It has been Identified as 'critical' for the last two years. Following completion of both the first (E2DC) and second (E4D3) eastern HVDC Links E4L5 together with associated onshore reinforcement works satisfies the additional system transfer requirements, providing further boundary capability between B1a and B8.

(f) Eastern subsea HVDC link from south east Scotland to south Humber area (TGDC)

TGDC was included for the first time this year and is identified in the 'optimal' reinforcement path and 'critical' across all four of the 2020 FES. Following completion of both the first (E2DC) and second (E4D3) eastern HVDC Links, it provides further boundary capability between B6 and B8, as well as facilitating new generation connections in the local area at the north end of the link.

LOTI projects

(g) South east Scotland to north west England AC onshore reinforcement (CMNC)

CMNC has been developed this year for the first time as NOA5 indicated the need for further onshore options over the B6 boundary. It has been identified as 'optimal' and 'critical' in all four FES, replacing TLNO from NOA5, and provides capability over B6.

3. Status

3.1 Initial Onshore reinforcement

The East coast onshore projects in the SHE Transmission and SPT areas are scheduled for delivery in 2023 for the 275kV works and 2026 for the 400kV uprate. These projects are both included within the RIIO-T2 base allowance, and are being developed on that basis.

3.2 First and Second Eastern HVDC Links from Scotland to north east of England

A joint team from the three onshore TOs has continued to assess the NOA options in more detail as part of an SWW initial needs case submitted to the regulator in October 2020. This team is working towards submission of the final SWW needs case in late 2021. This will consider system requirements, project development and delivery, and technologies. The TOs are working with the ESO who provide a detailed cost benefit analysis of the reinforcement options to help identify optimum delivery dates.

Subsea survey work has started for the link from Torness. A similar survey for the link from Peterhead is scheduled to start in Q1/early Q2 2021. Planning permission for the 400kV substation at Peterhead has been granted and a preferred location identified. The connection point at Torness in SPT's area has been assessed and a preferred convertor station site selected for further development. The southern landing points of the links and associated AC onshore works continue to be progressed with the Torness link connecting into Hawthorn Pit via a converter station. The Peterhead route will terminate in the Drax area with the converter located nearby. It is expected that the construction of the HVDC projects will take place between 2024 and 2029.

3.3 Further Eastern HVDC Links and associated Onshore reinforcement

For a second year the NOA has indicated that a second link from the north east of Scotland (Peterhead) and a new onshore circuit over B6 is needed. A further HVDC link from the Torness area has also been recommended. This provides the TOs and the ESO with a clear indication of significant reinforcement requirements following the delivery of the first two eastern HVDC links. The development of all links will continue to be coordinated with the development of the offshore network, to ensure the overall best solution for the consumer.

B.2 Beauly to Blackhillock reinforcement

1. Background

Significant volumes of new, mainly renewable generation are expected to connect to the SHE Transmission network, resulting in much greater bulk power transfer requirements on all major SHE Transmission boundaries.

Generation volumes are forecast to increase across most fuel types, but particularly offshore wind towards the end of this decade and into the 2030s. Much of this offshore wind is likely to connect to the far north of the SHE Transmission network and contributes to the increased transfer requirement of the B1a boundary which separates the north and north west of Scotland from the southern and eastern regions.

In addition, under periods of high north-to-south power transfer a double circuit loss of the main western corridor of the SHE Transmission network, specifically the Beauly to Denny 400/275kV OHL, significantly stresses the circuits between Beauly and Blackhillock.

Under this contingency, power must flow through these circuits and across the B1a boundary to reach the eastern corridor of the network. Under these network conditions a Beauly to Blackhillock reinforcement works well with the future reinforced eastern network.

2. Options development

We assessed two options to increase transmission capacity between Beauly and Blackhillock and across B1a. They considered new build 400kV infrastructure and reconductoring the existing 275kV circuit with a High Temperature Low Sag conductor.

2.1 Leading option

The NOA 2020/21 recommends BBNC as the leading option for reinforcing the transmission network that connects the Eastern and Western corridors. It establishes a new 400kV double circuit between Beauly and Blackhillock substations and extension of the 400kV busbar arrangement at both sites to allow additional circuit breaker bays.

3. Economic assessment

In NOA 2019/20 BBNC was given a "Stop" recommendation. It was not 'optimal' in any scenario due to lower constraints across Scottish boundaries. The energy flow across Scottish boundaries under FES 2020 has been increased significantly. BBNC provides additional boundary B1 to B4 capability from 2030s, which makes it 'optimal' in all scenarios and 'critical' in all four FES scenarios except System Transformation. It has received a "Proceed" recommendation following least worst regret analysis.

4. Status

The option ultimately taken forward to a LOTI Initial Needs Case submission will be subject to further optioneering and stakeholder consultation as well as being informed by the LOTI cost-benefit analysis to ensure the solution is 'optimal'.

B.3 North of Beauly reinforcement

1. Background

Significant volumes of new, mainly renewable generation are expected to connect to the SHE Transmission network, leading to major increases to the bulk power transfer requirements of all major SHE Transmission boundaries.

Generation volumes are expected to increase across most fuel types but specifically offshore wind towards the end of the decade and into the 2030s. Most of this is likely to connect to the far north of the SHE Transmission network and leads to an increased transfer requirement of the B0 boundary which separates the network north of Beauly from the remaining Main Interconnected Transmission System (MITS) in the SHE Transmission area. North of Beauly encompasses the north of the Highlands, Caithness, Sutherland and Orkney.

2. Options development

We assessed several options to increase transmission capacity across B0.

These included replacing 132kV circuits with higher capacity 275kV circuits, reconductoring existing 275kV circuit routes with High Temperature Low Sag conductors and new offshore HVDC circuits between Spittal in the far North and landing points in both Morayshire and the North East.

2.1 Leading option

The NOA 2020/21 recommends BLN2 as the leading option. This involves replacing the Beauly to Shin to Loch Buidhe 132kV double circuit overhead line with a higher capacity 275 kV double circuit overhead line, including new transformers at Shin and substation extensions at Beauly and Loch Buidhe.

3. Economic assessment

BLN2 provides incremental boundary capability from B0 to B4 (SHE-T area). It is required on its EISD of 2030 in Leading the Way and Consumer Transformation scenarios, and one year later in System Transformation. It is not required in Steady Progression due to the lower generation in this region under that scenario. Based on the single year Least Worst regret analysis, it is recommended to "Proceed".

4. Status

The current scope of the leading option BLN2 is as per SHE Transmission reinforcement scheme (SHE-RI-058) as described in the Transmission Works Report published by the ESO.

The complete scope of the option taken forward to a LOTI Initial Needs Case submission will be subject to further optioneering and stakeholder consultation as well as being informed by the LOTI cost-benefit analysis to ensure the solution is 'optimal'.

Appendix B

LOTI projects

LOTI projects

B.4 London and south east network reinforcement

1. Background

The London and south east region have a high concentration of both power demand and generation, with much of the demand in London and growing generation capacity in the Thames Estuary and East Anglia. Interconnectors to Europe also operate along the south coast of England and East Anglia and heavily influence power flows in the region by importing and exporting to continental Europe. The coastline and waters around East Anglia are attractive for offshore wind projects and nuclear generation is also expected in the region.

The future growth of renewable generation capacity in East Anglia is expected to give rise to a high volume of constraints if the East Anglia boundary (EC5) is not reinforced. Furthermore, the increase of interconnection capacity on the south coast, combined with the build-up of renewable generation in East Anglia and the north, is expected to drive more consistent north-to-south flows through the region to meet demand in London and export power to Europe through interconnectors on the south coast.

If they are not reinforced, these flows are expected to give rise to constraints on the London Export (LE1) and south coast export (SC1rev) boundaries in the long term. At times when the south coast interconnectors are importing, however, the south coast import boundaries (SC1, SC2 and SC3) could also give rise to some constraints.

2. Options Development

Several reinforcement options have been developed to improve transmission capacity across the south coast. London and East Anglia. These options include uprating transmission routes, constructing new routes, new substations and installing reactive power compensation at key locations.

2.1 Leading options

Similar to NOA 2019/20 last year, the NOA 2020/21 recommends SCD1 as the leading option. This was submitted by NGET for analysis for the first time in 2019. It consists of constructing a 2 GW offshore HVDC link and

associated substation works between Suffolk and Kent. This will significantly increase the transmission capacity on system boundaries SC1, SC1rev, SC2, LE1 and EC5.

2.2 Other options

Other recommendations from this year's NOA process to "Proceed" the following reinforcements for the south east region:

- Upgrade Hackney, Tottenham and Waltham Cross 275kV to 400kV (HWUP)
- Tilbury to Grain and Tilbury to Kingsnorth upgrade (TKRE)
- A new 400kV double circuit between Bramford and Twinstead (BTNO)
- New offshore HVDC link between Suffolk and Kent option 1 (SCD1)
- A new 400kV double circuit in south East Anglia (ATNC)
- Thames Estuary reinforcement (TENC)

• A new 400kV double circuit in north East Anglia (AENC)

3. Economic Assessment

The NOA 2020/21 analysis suggests SCD1 provides significant economic benefit. It is 'critical' in Customer Transformation and Leading the Way, being required on its EISD of 2029. However, Steady Progression doesn't need it until 2030, and System Transformation until 2031. As it was not 'critical' in all scenarios. a single year least worst regret (LWR) was performed and it was given a "Proceed" recommendation.

The economic benefit comes largely from the capability it provides to LE1 and EC5 which are the two most constrained boundaries in the south. It also contributes to reducing the constraints on SC1Rev in later years when the interconnectors are exporting.

One alternative option, SCD2, has the drawbacks compared to SCD1, of an EISD that's one year later (2030 for SCD2), and being mutually exclusive with another new route for *NOA* 2020/21, ATNC. ATNC is a new onshore circuit in south East Anglia, is a lower-cost reinforcement and provides significant capability, which is essential for improving the capability for EC5 and LE1. This means SCD2 is not on the 'optimal' path for *NOA* 2020/21, as was the case for *NOA* 2019/20.

The other alternative, SCN1, also considered in *NOA* 2019/20, is cheaper than both SCD1 and SCD2, but only provides capability for the south coast boundaries and doesn't help EC5 and LE1 north of London, and so was not in the 'optimal' path in *NOA* 2020/21.

4. Status

NGET has reviewed several design variations of SCD1 since the "Proceed" recommendation was given by NOA. This encompasses other reinforcements around London and East Anglia to attain the full benefit of the leading option on other system boundaries. Preliminary work to identify the optimal substations at both ends and other accompanying reinforcements with "Proceed" signal NOA this year is ongoing. System access for several ongoing projects around London and East Anglia is challenging due to the high connection works contracted around this area. NGET will continue working with stakeholders to address these challenges. The SWW Initial Needs Case submission is due early next year.

B.5 York, Humber and Lincolnshire reinforcements

1. Background

The reinforcements included for the network across northern and central England provide capability on one or more of the MITS boundaries B7, B7a, B8 and B9.

The objective is to increase the north-to-south transfer capability to safely enable greater volumes of predominantly new renewable generation to flow from Scotland and northern England down to central England.

2. Options development

Several reinforcement options have been developed to improve boundary capability in both northern and central England. To reflect the significant increase in system transfer requirements driven by the new Net Zero Future Energy Scenarios, additional options have been included for assessment.

2.1 Notable options

a) A new 400kV double circuit between the existing Norton to Osbaldwick circuit and Poppleton and relevant 400kV upgrades (OPN1)

Construct a new 400kV double circuit in Yorkshire to facilitate power transfer across boundaries. This new circuit connects near Poppleton and ties in to the Norton to Osbaldwick 400kV circuit. The scope includes 400kV circuit upgrades and substation works to increase power transfers. This option provides additional transmission capacity across boundaries B7, B7a and B8.

b) A new 400kV double circuit between the existing Norton to Osbaldwick circuit and Poppleton and relevant 275kV upgrades (OPN2)

Construct a new 400kV double circuit in Yorkshire to allow power transfer across the

LOTI projects

LOTI projects

relevant boundaries. This new circuit connects near Poppleton and ties in to the Norton to Osbaldwick 400kV circuit. The scope covers 275kV upgrades and substation works to increase power transfers. This option provides additional transmission capacity across boundaries B7, B7a and B8.

c) A new 400kV double circuit between the existing Norton to Osbaldwick and Poppleton and relevant 275kV upgrades (OPN4)

Construct a new 400kV double circuit in Yorkshire to enable power transfer across the relevant boundaries. This connects near Poppleton and ties in to the Norton to Osbaldwick 400kV circuit. The scope includes 275kV upgrades and substation works to increase power transfers. This option provides additional transmission capacity across boundaries B7, B7a and B8.

d) A new 400kV double circuit between the existing Norton to Osbaldwick and Poppleton and relevant 275kV and 400kV upgrades (OPN5)

Construct a new 400kV double circuit in Yorkshire to facilitate power transfer requirements across the relevant boundaries. This new circuit connects near Poppleton and ties in to the Norton to Osbaldwick 400kV circuit. Upgrades to the 275kV upgrades and substation works are included to increase power transfers. This reinforcement option provides additional transmission capacity across boundaries B7, B7a and B8.

e) A new 400kV double circuit within Yorkshire between Eggborough and Osbaldwick (OENO)

Construction of a new 400kV route and substation works for power transfer across the relevant boundaries.. This reinforcement provides additional transmission capacity across boundaries B7, B7a and B8.

f) A new 400kV double circuit between Creyke Beck and the south Humber (CGNC)

Construct a new 400kV double circuit in Yorkshire with substation works to facilitate power transfer requirements across the relevant boundaries. This option provides additional

transmission capacity across boundaries B7, B7a and B8.

g) A new 400kV double circuit between the south Humber and South Lincolnshire (GWNC)

Construct a new 400kV double circuit with substation works in Lincolnshire to facilitate power transfer across the relevant boundaries. This provides additional transmission capacity across boundaries B7, B7a, B8 and B9.

h) South Lincolnshire to Rutland reinforcement (LRNC)

Construct a new 400kV double circuit together with substation works from South Lincolnshire to Rutland to allow power transfer across the relevant boundaries. This provides additional transmission capacity across boundaries B8 and B9.

i) Uprate the Brinsworth and Chesterfield to double circuit 400kV and a new 400kV double circuit between Ratcliffe and Chesterfield (EDNC)

This is to alleviate high power flows in and around East Anglia and the Humber area and provide additional transmission capacity across boundaries B8 and B9.

2.2 Lead options

In NOA 2020/21, OPN2, CGNC, GWNC, LRNC and EDNC are the most efficient options giving the greatest benefits.

a) A new 400kV double circuit between the existing Norton to Osbaldwick circuit and Poppleton and relevant 275kV upgrades (OPN2)

OPN2 has a "Proceed" recommendation in NOA 2020/21 and is 'critical' in all four FES scenarios. It has been recommended in the last two NOAs and provides boundary capability across B7, B7a and B8. It is critical to deliver alongside an eastern link to Hawthorn Pit (E2DC) as it unlocks transmission constraints from Scotland through the north of England.

Appendix B

LOTI projects

LOTI projects

b) A new 400kV double circuit between Creyke Beck and the south Humber (CGNC)

CGNC has a "Proceed" recommendation in NOA 2020/21 and is 'critical' in all four Future Energy Scenarios (FES). It has been recommended in the last two NOAs and provides boundary capability across B7, B7a and B8, while supporting the connection of renewable generation in Yorkshire and delivering transmission capacity to the east side of the network.

c) A new 400kV double circuit between the south Humber area and South Lincolnshire (GWNC)

GWNC has a "Proceed" recommendation in NOA 2020/21 and is 'critical' in all four FES scenarios. It has been recommended in the last two NOAs and provides boundary capability across B7, B7a, B8 and B9. It supports the connection of renewable generation in Yorkshire and Lincolnshire, delivering transmission capacity to the east side of the network.

d) South Lincolnshire to Rutland reinforcement (LRNC)

LRNC has a "Hold" recommendation in NOA 2020/21 and is 'optimal' in three of the four FES scenarios. It has been assessed for the first time in NOA and provides boundary capability across B8 and B9. It supports the connection of renewable generation in Lincolnshire and ensures transmission capacity in East Anglia is not reduced.

e) Uprate Brinsworth and Chesterfield to double circuit to 400kV and a new 400kV double circuit between Ratcliffe and Chesterfield

EDNC has a "Proceed" recommendation in NOA 2020/21 and is 'optimal' in three of the four FES scenarios. It has been assessed for the first time in NOA and provides boundary capability across B8 and B9. It supports the increasing north-to-south requirements of the transmission network driven by the net zero targets.

3. Status

A new 400kV double circuit between the existing Norton to Osbaldwick circuit and Poppleton and relevant 275kV upgrades (OPN2)

NGET has completed strategic optioneering for this project to identify the optimal options, which have been included in NOA to determine the most economical option. Work is currently being undertaken to support a planning application later next year, which will enable construction to begin in 2025 and the project to meet its EISD of 2027. An initial needs case is planned to be submitted to the regulator early this year.

Humber and Lincolnshire (CGNC, GWNC, LRNC, EDNC)

These projects form a wider Humber strategy which both reinforce the system and support offshore generation connections. These projects are currently in scoping, with preliminary work to identify the optimal

reinforcement combinations, as well as other accompanying reinforcements required. The design of these options is being coordinated and assessed in conjunction with one another. Appendix C

List of options



Appendix C

List of options

This table shows the options assessed in this NOA publication, together with their four-letter codes. The four-letter codes appear throughout the report in tables and charts.

We have added a unique icon which represents the category. You can find out more about the various options in Chapter 3 - 'Proposed options'.

Please click here to navigate back to the interactive map in the Chapter 4 -'Recommendations for each option' section of the report.



AENC

A new 400kV double circuit in north East Anglia

Status: Scoping

Boundaries affected: LE1; EC5I; EC5E

Region: South

Construct a new 400kV double circuit in north East Anglia to facilitate power transfer requirements across the relevant boundaries. Substation works is required to accommodate the new circuits.



ATNC

A new 400kV double circuit in south East Anglia

Status: Scoping

Boundaries affected: SC1Rev; LE1; EC5E

Region: South

Construct a new 400kV double circuit in south East Anglia to facilitate power transfer requirements across the relevant boundaries. Substation works is required to accommodate the new circuits.



BBNC

Beauly to Blackhillock 400kV double circuit addition

Status: Project not started Boundaries affected: B1aE; B1aF; B1aI; B2E; B2F;

B2I; B4E; B4F; B4I Region: North

Construct a new 400kV double circuit between Beauly and Blackhillock. At both sites extend the 400kV busbar arrangements to allow for the connection of two additional bays.





Uprate the Beauly to Denny 275kV circuit to 400kV

Status: Scoping Boundaries affected: B1al; B1aE; B1aF; B2I; B2E; B2F; B4I; B4E; B4F; B5 Region: North

Uprating of the 275kV side of the existing Beauly-Denny circuit to 400kV operation between SHE Transmission and SPT. Substation works will be required at Beauly, Fasnakyle, Fort Augustus, Kinardochy, Braco West and Denny North. The Errochty I/T scheme (implemented under ECU2) shall be amended to trip the 400/132kV supergrid transformer(SGTs) at Kinardochy under loss of the 400kV double circuit south of Kinardochy.



BFHW

Bramley to Fleet circuits thermal uprating

Status: Project not started Boundaries affected: SC1Rev; SC1.5Rev; SC2Rev Region: South

Thermal upgrade of the Bramley to Fleet circuits to allow them to operate at higher temperatures, and increase their thermal rating.



Appendix C

List of options



BFPC

Power control device along Bramley to Fleet

Status: Project not started

Boundaries affected: SC1Rev; SC1.5Rev; SC2Rev

Region: South

Install a power control device along the Bramley to Fleet 400kV overhead line route. This would improve the capability to control the power flows across the South Coast area of the transmission network.



BFRE

Bramley to Fleet reconductoring

Status: Project not started

Boundaries affected: SC1Rev; SC1.5Rev; SC2Rev

Region: South

Replace the conductors in the Bramley to Fleet circuits with higher-rated conductors to increase their thermal ratings.



BLN2

Beauly to Loch Buidhe 275kV reinforcement

Status: Scoping

Boundaries affected: B0; B1al; B1aE; B1aF; B2l;

B2E; B2F; B4I; B4E; B4F

Region: North

Replace the Beauly to Shin to Loch Buidhe 132kV double circuit overhead line with a higher capacity 275kV double circuit overhead line, including new transformers at Shin and substation extensions at Beauly and Loch Buidhe.



BMM2

225MVAr MSCs at Burwell Main

Status: Design/development and consenting Boundaries affected: SC1Rev; LE1; EC5I; EC5E

Region: South

Two new 225 MVAr switched capacitors (MSCs) at Burwell Main would provide voltage support to the East Anglia area as system flows increase in future.



BPNC

A new 400kV double circuit between Blackhillock and Peterhead

Status: Project not started

Boundaries affected: B1al; B1aE; B1aF; B2l; B2E;

B2F; B4I; B4E; B4F Region: North Establish a new 400kV double circuit overhead line from Peterhead to Blackhillock via New Deer. Peterhead and Blackhillock substations will require extension to accomodate termination of the new double circuit. This reinforcement is required as onshore works to facilitate the 2nd eastern HVDC link from Peterhead (NOA option reference E4L5).



BPRE

Reconductor the newly formed second
Bramford to Braintree to Rayleigh Main circuit

Status: Project not started
Boundaries affected: SC1Rev; EC5I; EC5E

Region: South

Replace the conductors of the newly formed second Bramford to Braintree to Rayleigh Main circuit that has not already been reconductored with higher-rated conductors. This would increase the circuit's thermal rating following the new 400kV double circuit between Bramford and Twinstead.



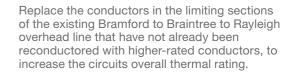
BRRE

Reconductor remainder of Bramford to Braintree to Rayleigh route

Status: Project not started

Boundaries affected: SC1Rev; LE1; EC5I; EC5E

Region: South





BTNO

A new 400kV double circuit between Bramford and Twinstead

Status: Scoping

Boundaries affected: SC1Rev; LE1; EC5I; EC5E

Region: South

Construct a new 400kV double circuit between Bramford substation and Twinstead tee point to create double circuits that run between Bramford to Pelham and Bramford to Braintree to Rayleigh Main. It would increase power export capability from East Anglia into the rest of the transmission system.



BWRE

Reconductor Barking to West Ham double circuit

Status: Project not started Boundaries affected: SC1Rev; LE1

Region: South

Replace the conductors in the Barking to West Ham single circuit with higher-rated conductors.



RYRE

Reconductor Blyth to Tynemouth 275kV circuit

Status: Project not started Boundaries affected: B7al

Region: North

Replace the conductor in the Blyth to Tynemouth circuit with higher-rated conductors to increase the circuit's thermal rating.

Appendix C

List of options

List of options



CBEU

Creyke Beck to Keadby advance rating

Status: Project not started Boundaries affected: B7al; B8

Region: North

Using weather data, enhance the rating of the Crevke Beck to Keadby 400kV overhead line to enable higher average power flows.



CDHW

Cellarhead to Drakelow circuits thermal uprating

Status: Project not started Boundaries affected: B8

Region: North

Thermal upgrade of both Cellarhead to Drakelow 400kV circuits to allow them to operate at higher temperature and rating.



CDP1

Power control device along Cellarhead to **Drakelow**

Status: Project not started Boundaries affected: B8

Region: North

Install a power control device along the Cellarhead to Drakelow 400kV overhead line route. This would improve the capability to control the power flows from north-to-south of the transmission network.



CDP2

Power control device along Cellarhead to

Status: Project not started Boundaries affected: B8

Region: North

Install a power control device along the Cellarhead to Drakelow 400kV overhead line route. This would improve the capability to control the power flows from north-to-south of the transmission network.



CDP3

Additional alternative power control devices along Cellarhead to Drakelow

Status: Project not started Boundaries affected: B8

Region: North

Install an additional alternative power control devices along the Cellarhead to Drakelow 400kV overhead line route. This would improve the capability to control the power flows from north-to-south of the transmission network.



CDP4

Additional alternative power control devices along Cellarhead to Drakelow

Status: Project not started Boundaries affected: B8

Region: North



CDRE

Cellarhead to Drakelow reconductoring

Status: Scoping Boundaries affected: B8

Region: North



CENC

South east Scotland to north east England AC onshore reinforcement

Status: Project not started Boundaries affected: B6SPT; B6I

Region: North

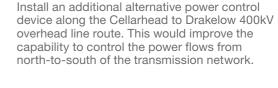


CGNC

A new 400kV double circuit between Creyke Beck and the south Humber region

Status: Project not started Boundaries affected: B7al; B8

Region: North



Replace the conductors on the existing double circuit from Cellarhead to Drakelow with higherrated conductors to increase their thermal rating.

Construct a new 400kV double circuit from in south east Scotland to north east England, to facilitate power transfer requirements across the relevant boundaries. Suitable connection points at each end will be identified, as well as relevant substation works required to accommodate the

new circuit.

Construct a new 400kV double circuit in Yorkshire to facilitate power transfer requirements across the relevant boundaries. Substation works is required to accommodate the new circuits.



CKPC

Power control device along Creyke Beck to Keadby to Killingholme

Status: Project not started Boundaries affected: B7al; B8; B9

Region: North

Install a power control device along the Creyke Beck to Keadby to Killingholme 400kV overhead line route. This would improve the capability to control the power flows from north-to-south of the transmission network.



List of options

Appendix C



CLNC

New north west England to Lancashire reinforcement

Status: Project not started Boundaries affected: B6I Region: North

Construct a new 400kV double circuit from north west England to Lancashire, to facilitate power transfer requirements across the relevant boundaries. Suitable connection points at each end will be identified, as well as relevant substation works required to accommodate the new circuit.

Construct a new 400kV double circuit from in south east Scotland to north west England, to facilitate power transfer requirements across the relevant boundaries. Suitable connection points at each end will be identified, as well as relevant



CS05

Commercial solution for Scotland and the north of England - stage 1

Status: Project not started Boundaries affected: B6; B7a Region: North

This ESO-led commercial solution provides benefit across several boundaries in the north of England.



CMNC

South east Scotland to north west England AC onshore reinforcement

Status: Project not started Boundaries affected: B6SPT; B6I Region: North

substation works required to accommodate the new circuit.



CS06

Commercial solution for Scotland and the north of England - stage 2

Status: Project not started Boundaries affected: B6; B7a Region: North

This ESO-led commercial solution provides benefit across several boundaries in the north of England.



CRPC

Power control device along Cottam to West Burton

Status: Project not started Boundaries affected: B8 Region: North

Install a power control device along the Cottom to Ryhali 400kV overhead line route. This would improve the capability to control the power flows from north-to-south of the transmission network.



CS07

Commercial solution for East Anglia - stage 1 Status: Project not started

Boundaries affected: EC5 Region: South

This ESO-led commercial solution provides boundary benefit across the East Anglia region.



CS03

Commercial solution for the north of Scotland

- stage 1

Status: Project not started Boundaries affected: B2; B4

Region: North



CS08

Commercial solution for East Anglia - stage 2

Status: Project not started Boundaries affected: EC5

Region: South

This ESO-led commercial solution provides boundary benefit across the East Anglia region.



CS04

Commercial solution for the north of Scotland - stage 2

Status: Project not started Boundaries affected: B2; B4

Region: North

This ESO-led commercial solution provides benefit across several boundaries in the north of Scotland.

This ESO-led commercial solution provides

of Scotland.

benefit across several boundaries in the north



CS09

Commercial solution for the south coast - stage 1

Status: Project not started Boundaries affected: SC1; SC3

Region: South

boundary benefit in the south coast.



Appendix C

List of options

List of options



CS10

Commercial solution for the south coast

- stage 2

Status: Project not started Boundaries affected: SC1; SC3

Region: South

CTP2



Alternative power control device along Crevke **Beck to Thornton**

Status: Project not started Boundaries affected: B7al; B8

Region: North

Install an alternative power control device along the Creyke Beck to Thornton 400kV overhead line route. This would improve the capability to control the power flows from north-to-south of the transmission network.

Install additional power control devices along

the Crevke Beck to Thornton 1 400kV circuit.

Humber area.

This is to help alleviate high power flows in the

This ESO-led commercial solution provides

boundary benefit in the south coast.

CTP3



Additional power control devices along the Creyke Beck - Thornton 1 400kV circuit

Status: Project not started Boundaries affected: B8

Region: North



CTRE

Reconductor remainder of Coryton South to Tilbury circuit

Status: Scoping

Boundaries affected: SC1Rev; LE1

Region: South

Replace the conductors on the remaining sections of the Coryton South to Tilbury circuit, which have not recently been reconductored with higher-rated conductors. These would increase the circuit's thermal rating.

CVUP



Uprating the Clydesmill to Strathaven 275kV circuits to 400kV single circuit

Status: Project not started Boundaries affected: B5

Region: North

Following LWUP or DWUP, reconfigure and reconductor the 275kV circuits between Clydesmill and Strathaven to establish a 400kV single circuit, including substation works at Clydesmill and Strathaven. The new circuit connects the new 400kV circuit into Clydesmill into the existing 400kV east-west corridor improving power flows.

CWPC



Power control device along Cottam to **West Burton**

Status: Project not started Boundaries affected: B8; B9

Region: North

Install a power control device along the Cottam to West Burton 400kV overhead line route. This would improve the capability to control the power flows from north-to-south of the transmission network.

DEP1



Additional power control devices along the Drax - Eggborough 1 400kV circuit

Status: Project not started Boundaries affected: B7al; B8

Region: North

Install additional power control devices along the Drax to Eggborough 1 400kV circuit. This is to help balance the flows and alleviate overloading of circuit due to system faults.

DEPC



Power control device along Drax to Eggborough

Status: Project not started Boundaries affected: B7al: B8

Region: North

Install a power control device along the Drax to Egaborough 400kV overhead line route. This would improve the capability to control the power flows from north-to-south of the transmission network.

DLRE



Loch Buidhe to Dounreay 275kV double circuit reconductoring

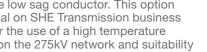
Status: Project not started

Boundaries affected: B0; B1al; B1aE; B1aF; B2l;

B2E; B2F; B4I; B4E; B4F

Region: North

Reconductor the Loch Buidhe to Dounreay 275kV double circuit overhead line with a high temperature low sag conductor. This option is conditional on SHE Transmission business approval for the use of a high temperature conductor on the 275kV network and suitability of the conductor for use on the existing L3



tower structures.

Appendix C

List of options

DLUP



Uprate the Windyhill-Lambhill-Denny North 275kV circuit to 400kV

Status: Project not started Boundaries affected: B1al; B1aE; B1aF; B2I; B2E; B2F: B4I: B4E: B4F: B5

Following WLTI and DNEU, increase the operating voltage of the Windyhill to Lambhill to Denny 275kV circuit by the establishment of a new 400kV gas insulated substation at Windyhill, the installation of a new 400/275kV transformer at Windyhill 400kV substation, a new 400/275kV transformer at Lambhill substation and transferring existing 275kV circuit onto the existing Denny 400kV substation.

Installation of a new 400/275kV 1000MVA

Region: North

DNEU



Denny North 400/275kV second supergrid transformer

Status: Scoping Boundaries affected: B1al; B1aE; B1aF; B2I; B2E; B2F: B4I: B4E: B4F: B5

Region: North

supergrid transformer (SGT2) at Denny North 400kV substation.

DREU



Generator circuit breaker replacement to allow Thornton to run a two-way split

Status: Project not started Boundaries affected: B7al; B7aE; B8 Region: North

This reinforcement is to replace generator owned circuit breakers with higher-rated equivalents including substation equipment. This would allow higher fault levels, which in turn improves load sharing on circuits connecting to the substation.

DWN2

Region: North



Denny to Wishaw 400kV reinforcement

Status: Design/development and consenting Boundaries affected: B1al; B1aE; B1aF; B2l; B2E; B2F; B4I; B4E; B4F; B5

Following DWUP or LWUP, construct a new 400kV double circuit from Bonnybridge to north of Newarthill. One side of the new double circuit will operate at 400kV, the other at 275kV. This reinforcement will establish Denny to Bonnybridge, Bonnybridge to Wishaw, and a Denny to Newarthill to Easterhouse 275kV circuit in addition to new 400kV route establish in preceding scheme. Resulting in two new 400kV corridors in Scotland, providing additional north-to-south capability.

DWNO



Denny to Wishaw 400kV reinforcement

Status: Design/development and consenting Boundaries affected: B1al; B1aE; B1aF; B2l; B2E; B2F: B4I: B4E: B4F: B5 Region: North

Construct a new 400kV double circuit from Bonnybridge to Newarthill, and reconfigure associated sites to establish a fourth north-tosouth double circuit superarid route through the Scottish central belt. One side of the new double circuit will operate at 400kV, the other at 275kV. This reinforcement will establish Denny to Bonnybridge, Bonnybridge to Wishaw, Wishaw to Strathaven No.2 and Wishaw to Torness 400kV circuits, and a Denny to Newarthill to Easterhouse 275kV circuit.

DWUP



Establish Denny North-Clydesmill-Wishaw single 400kV circuit from existing 275kV circuits

Status: Project not started Boundaries affected: B1al; B1aE; B1aF; B2l; B2E; B2F: B4I: B4E: B4F: B5 Region: North

E2D2



Eastern Scotland to England link: Torness to **Cottam offshore HVDC**

Status: Scoping

Boundaries affected: B6l; B6SPT; B7al; B8 Region: North

E2D3

Drax offshore HVDC

Status: Scoping

Boundaries affected: B6SPT; B6I; B7aI; B8

Region: North

Establish a new 400kV single circuit between Denny North, Clydesmill and Wishaw by reconfiguration of the existing Longannet to Easterhouse/Clydesmill 275kV circuits and existing de-energised circuit between Easterhouse and Newarthill and the existing Newarthill to Wishaw circuit. Provides additional capability in Scotland via a new 400kV corridor.

Construction of a new offshore 2 GW HVDC subsea link from Torness area to Cottam to provide additional transmission capacity. The onshore works involve the construction of AC/DC converter stations and the associated AC works at Torness and Cottam.

Construction of a new offshore 2 GW HVDC subsea link from Torness area to Drax to provide additional transmission capacity. The onshore works involve the construction of AC/DC converter stations and the associated AC works at Torness and Drax.



List of options



E2DC

Eastern subsea HVDC link from Torness to Hawthorn Pit

Status: Scoping

Boundaries affected: B6SPT; B6I; B7aI; B8

Region: North

Construct a new offshore 2 GW HVDC subsea link from the Torness area to Hawthorn Pit to provide additional transmission capacity. The onshore works involve the construction of AC/DC converter stations and the associated AC works at Torness and Hawthorn Pit.

E4D2



Eastern Scotland to England link: Peterhead to **Cottam offshore HVDC**

Status: Design/development and consenting Boundaries affected: B1aE; B1aF; B1aI; B2E; B2F; B2I; B4E; B4F; B4I; B5; B6I; B6SPT; B7aI; B8 Region: North

Construct a new offshore 2GW bipole HVDC subsea link from Peterhead in the north east of Scotland to Cottam along the east side of England. The onshore works involve the construction of AC/DC converter stations and the associated AC works at Peterhead and Cottam.

E4D3



Eastern Scotland to England link: Peterhead to **Drax offshore HVDC**

Status: Design/development and consenting Boundaries affected: B1aE: B1aF: B1aI: B2E: B2F: B2I; B4E; B4F; B4I; B5; B6I; B6SPT; B7aI; B8 Region: North

subsea link from Peterhead in the north east of Scotland to Drax in the Yorkshire area of England. The onshore works involve the construction of AC/DC converter stations and the associated AC works at Peterhead and Drax.

Construct a new offshore 2 GW bipole HVDC

E4DC



Eastern Scotland to England link: Peterhead to **Hawthorn Pit offshore HVDC**

Status: Design/development and consenting Boundaries affected: B1aE: B1aF: B1aI: B2E: B2F: B2I; B4E; B4F; B4I; B5; B6I; B6SPT; B7aI; B8 Region: North

Construct a new offshore 2GW bipole HVDC subsea link from Peterhead in the north east of Scotland to Hawthorn Pit in the north of England. The onshore works involve the construction of AC/DC converter stations and the associated AC works at Peterhead and Hawthorn Pit.



to the south Humber offshore HVDC

Status: Optioneering Boundaries affected: B1aE; B1aF; B1aI; B2E; B2F; B2I; B4E; B4F; B4I; B5; B6I; B6SPT; B7aI; B8 Region: North

Following a first HVDC link from Peterhead to England, construct an additional offshore 2GW bipole HVDC link from Peterhead to a location in the south Humber area. The link will involve substation works and HVDC converter stations at both Peterhead and south Humber. Circuit upgrades will also be required in the south Humber area.

E5L5



Eastern Scotland to England 3rd link: Blackhillock to the south Humber offshore

Status: Optioneering

B2F; B4I; B4E; B4F; B5; B6SPT; B6I; B7aI; B8

ECU₂



East coast onshore 275kV upgrade

Status: Planning / consenting Boundaries affected: B1al; B1aE; B1aF; B2l; B2E;

B2F: B4I: B4E: B4F: B5

Region: North

ECUP

East coast onshore 400kV incremental

Status: Planning / consenting

Region: North



Boundaries affected: B1al: B1aE: B1aF: B2l: B2E:

Region: North

England, construct an additional offshore 2GW bipole HVDC link from Blackhillock to a location in the south Humber area. The link will involve substation works and HVDC converter stations at both Blackhillock and south Humber. Circuit upgrades will also be required in the south Humber area.

Following a first HVDC link from Peterhead to

Establish a new 275kV substation at Alvth: re-profile the 275kV circuits between Kintore, Fetteresso, Alyth and Kincardine; and Tealing, Westfield and Longannet; and uprate the cable sections at Kincardine and reconfigure at Longannet to match the enhanced rating. Extend Tealing 275kV substation and install two phase shifting transformers. Install shunt reactive series compensation at the new Alyth substation.

reinforcement

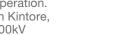
Boundaries affected: B1al; B1aE; B1aF; B2l; B2E;

B2F; B4I; B4E; B4F; B5

The option builds on the east coast onshore 275kV upgrade (ECU2) and upgrades 275kV infrastructure on the east coast for 400kV operation. Complete the construction of the new 400kV substation at Kintore (substation part developed under the north east 400kV reinforcement) and uprate Alyth substation (constructed under ECU2) for 400kV operation. Re-insulate the 275kV circuits between Kintore, Fetteresso, Alyth and Kincardine for 400kV operation. Install phase-shifting transformers at Blackhillock on the 275kV circuits from Knocknagael. Install 400/275kV transformers at Kincardine and Alyth and 400/132kV transformers at Fetteresso.



Eastern Scotland to England 3rd link: Peterhead



Appendix C

List of options

List of options



ECVC

Eccles hybrid synchronous compensators and real-time rating system

Status: Scoping

Boundaries affected: B6SPT; B6I; B6E; B6F; B7al: B7aF Region: North

Installation of two hybrid synchronous compensators at Eccles 400kV substation, and a real-time ratings system on the 400kV overhead line circuits between Moffat and Harker and Gretna and Harker and 400kV cable circuits between Crystal Rig and Torness.

EDNC



Uprate Brinsworth and Chesterfield to double circuit 400kV and a new 400kV double circuit between Ratcliffe and Chesterfield

Status: Project not started Boundaries affected: B9; B8

Region: North

Upgrade the Brinsworth to Chesterfield 400kV double circuit and a new 400kV double circuit between Ratcliffe and Chesterfield. This is to help alleviate high power flows in and around East Anglia and the Humber area.

EHRE



Elvanfoot to Harker reconductoring

Status: Scoping Boundaries affected: B6SPT; B6I; B7aI; B7aE

Region: North

Replace the double circuit conductors in the Elvanfoot to Harker circuits with a higher-rated conductor to increase their thermal ratings.

ESC₁



Second Elstree to St John's Wood 400kV circuit

Status: Project not started

Boundaries affected: SC1Rev; LE1; EC5E

Region: South





Beauly to Fyrish 275kV double circuit reconductoring

Status: Project not started Boundaries affected: B0

Region: North

New second 400kV cable transmission circuit from Elstree to St. Johns Wood in the existing tunnel, and carry out associated work, including modifying Elstree 400kV and St. John's Wood 400kV substations. This will improve the power flow into London.

Reconductor the Beauly to Fyrish 275kV double circuit overhead line with a high temperature low sag conductor. This option is conditional on SHE Transmission business approval for the use of a high temperature conductor on the 275kV network and suitability of the conductor for use on the existing L3 tower structures.

FINS



East coast 132kV upgrade

Status: Scoping

Boundaries affected: B2I; B2E; B2F; B4I; B4E; B4F

Region: North

Create a new grid supply point near Fiddes connected to the 275kV double circuit overhead line between Kintore and Tealing. Construct a new 132kV double circut from Tealing to Brechin and rationalise the present Fiddes, Brechin, Tarland and Craigiebuckler network configuration.

FMHW

Feckenham to Minety circuit thermal uprating

Status: Project not started Boundaries affected: SC1Rev

Region: South

Thermal upgrade of the Feckenham to Minety to allow them to operate at higher temperatures, and increase their thermal rating.

FMPC



Power control device along Feckenham to

Minety

Status: Project not started Boundaries affected: B9; SC1Rev

Region: South

Install a power control device along the Feckenham to Minety 400kV overhead line route. This would improve the capability to control the power flows from north-to-south of the transmission network.

FMRE



Feckenham to Minety circuit reconductoring

Status: Project not started Boundaries affected: SC1Rev

Region: South

Replace the conductors in the Feckenham to Minety circuit with higher-rated conductors.

FWPC



Power control device along Feckenham to

Status: Project not started Boundaries affected: B9: SC1Rev

Region: South

Install a power control device along the Feckenham to Walham 400kV overhead line route. This would improve the capability to control the power flows from north-to-south of the transmission network.



NOA

Appendix C

Appendix C

List of options



GWNC

A new 400kV double circuit between the south **Humber area and south Lincolnshire**

Status: Project not started Boundaries affected: B7al; B8; B9

Region: North

Construct a new 400kV double circuit in Lincolnshire to facilitate power transfer requirements across the relevant boundaries. Substation works is required to accommodate the new circuits.



HAE2

Harker supergrid transformer 6 replacement

Status: Design/development and consenting Boundaries affected: B6I; B6E; B7aI; B7aE

Region: North

Replacing an existing transformer at Harker substation with a new one of higher rating to prevent overloading following transmission system faults.



HAEU

Harker supergrid transformer 5 and supergrid transformer 9A banking arrangement

Status: Design/development and consenting Boundaries affected: B6I; B6E; B6F; B7aI; B7aE

Region: North

Banking of existing transformers supergrid transformer 5 and supergrid transformer 9A at Harker substation and connecting directly to the Fourstones - Harker 275kV circuit to help alleviate overloading of supergrid transformers following transmission system faults.



HBUP

Uprate Bridgewater to 400kV and reconductor the route to Hinkley

Status: Design/development and consenting

Boundaries affected: B13

Region: South

Upgrade the Hinkley Point to Bridgewater 275kV circuits to 400kV including insulator and conductor replacement. Connect the circuits to the new Hinkley Point 400kV substation.



HENC

Hertfordshire reinforcement

Status: Project not started Boundaries affected: LE1

Region: South

Construct new 400kV double circuit from Hertfordshire from Waltham Cross 400kV substation. These works would further provide additional transmission capacity between London and the south coast.



HFRE

Reconductor Harker to Fourstones double

Status: Project not started Boundaries affected: B7al

Region: North



HNNO

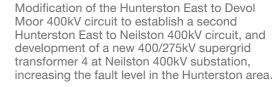
Hunterston East-Neilston 400kV reinforcement

Status: Optioneering

Boundaries affected: B6SPT

Region: North

Replace the conductors in the Harker to Fourstone single circuit with higher-rated conductors.





HSP3

Additional power control device along Harker to Stella West

Status: Project not started Boundaries affected: B6E; B6F

Region: North

HSR₁

Reconductor Harker to Stella West

Status: Project not started Boundaries affected: B7al; B7aE

Region: North



Install additional power control devices along the Harker to Stella West route. This would improve

the capability to control the power flow from

east-to-west of the transmission network.



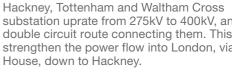
HWUP

Uprate Hackney, Tottenham and Waltham Cross 275kV to 400kV

Status: Design/development and consenting Boundaries affected: SC1Rev; LE1; EC5I; EC5E

Region: South

substation uprate from 275kV to 400kV, and the double circuit route connecting them. This will strengthen the power flow into London, via Rye House, down to Hackney.



List of options



IFHW

Feckenham to Ironbridge circuit thermal

Status: Project not started Boundaries affected: SC1Rev

Region: South



Feckenham to Ironbridge circuit reconductoring

Status: Project not started Boundaries affected: SC1Rev

Region: South

Replace the conductors in the Feckenham to Ironbridge circuit with higher-rated conductors.

Thermal upgrade of the Feckenham to Ironbridge

circuit to allow them to operate at higher

temperatures, increasing its thermal rating.



KBRE

Knocknagael to Blackhillock 275kV double circuit reconductoring

Status: Project not started

Boundaries affected: B1al; B1aE; B1aF; B2l; B2E;

B2F: B4I: B4E: B4F Region: North

Reconductor the Knocknagael to Blackhillock 275kV double circuit overhead line with a high temperature low sag conductor. This option is conditional on SHE Transmission business approval for the use of a high temperature conductor on the 275kV network and suitability of the conductor for use on the existing L3 tower structures.



KWHW

Keadby to West Burton circuits thermal uprating

Status: Project not started Boundaries affected: B8

Region: North

Thermal upgrade of the Keadby to West Burton circuits to allow them to operate at higher temperatures, and increase their thermal rating.



KWPC

Power control device along Keadby to West Burton

Status: Project not started Boundaries affected: B7al; B8; B9

Region: North

Install a power control device along the Keadby to West Burton 400kV overhead line route. This would improve the capability to control the power flows from north-to-south of the transmission network.



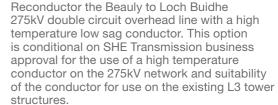
LBRE

Beauly to Loch Buidhe 275kV double circuit OHL reconductoring

Status: Project not started Boundaries affected: B0; B1al; B1aE; B1aF; B2l;

B2E: B2F: B4I: B4E: B4F

Region: North





LCU2

Eastern B5 400kV reinforcement

Status: Project not started Boundaries affected: B5

Region: North

Reconfiguration of existing 275kV circuits between Longannet and Currie via Kincardine. and Currie and Cockenzie via Smeaton and Kaimes, reprofiling one side of the existing overhead line double circuit to 400kV operation. Establishes a new 400kV corridor north-to-south, tying into existing east-west 400kV circuits.



LRNC

South Lincolnshire to Rutland reinforcement

Status: Project not started Boundaries affected: B9 Region: North

Construct a new 400kV double circuit from South Lincolnshire to Rutland to facilitate power transfer requirements across the relevant boundaries. Substation works are required to accommodate the new circuits.



LWUP

Longannet 400kV reinforcement

Status: Project not started Boundaries affected: B2I: B2E: B2F: B4I: B4E:

B4F; B5 Region: North Establishment of 400kV GIS substation at the existing Longannet substation site. Installation of two 400/275kV 1000MVA supergrid transformers to connect into 275kV substation. Reconfiguration and uprating of existing 275kV network circuits to establish 400kV connections between Longannet, Alyth, Denny North and Wishaw 400kV substations.



MBHW

Bramley to Melksham circuits thermal uprating

Status: Project not started

Boundaries affected: B12a; B13; SC1Rev; SC1.5Rev

Region: South

Thermal Upgrade of both Bramley to Melksham 400kV circuits to allow them to operate at higher temperature and rating.



Appendix

0

List of options

Appendix C

List of options



MBRE

Bramley to Melksham reconductoring

Status: Project not started

Boundaries affected: B12a; B13; SC1Rev; SC1.5Rev

Region: South

Replace the conductors in the Bramley to Melksham circuits with higher-rated conductors to increase their thermal ratings.



MIC1

Cable replacement at Severn Tunnel

Status: Project not started Boundaries affected: SW1

Region: West

Upgrade the cable in the Imperial Park to Melksham circuit passing through the Severn Tunnel with a larger cable section. This will give higher circuit rating.



MRP1

Power control device along Penwortham to **Washway Farm to Kirkby**

Status: Project not started Boundaries affected: B7al

Region: North

Install an additional power control device along the Penwortham to Washway Farm to Kirkby 275kV overhead line route. This would improve the capability to control the power flows from north-to-south of the transmission network.



MRP2

Additional power control devices at both Harker and Penwortham

Status: Project not started

Boundaries affected: B6E; B6F; B7aE; B7aF

Region: North

Install additional power control devices at both Harker and Penwortham. This would improve the capability to control the power flow in both these areas of the transmission network.



NBRE

Reconductor Bramford to Norwich double circuit

Status: Project not started

Boundaries affected: SC1Rev; LE1; EC5I; EC5E

Region: South

The double circuit that runs from Norwich to Bramford would be reconductored with a higherrated conductor.



NEMS

225MVAr MSCs within the north east region

Status: Scoping

Boundaries affected: B6I; B7aI; B7aE

Region: North

Three new 225 MVAr switched capacitors (MSCs) at Norton, Osbaldwick and Stella West 400kV substations would provide voltage support to the east side of the transmission network as system flows increase in future.



NEP₁

Power control device along Blyth to Tynemouth and Blyth to South Shields

Status: Project not started Boundaries affected: B7al

Region: North

Install an additional power control device along the Blyth to Tynemouth and Blyth to South Shields 275kV overhead line route. This would improve the capability to control the power flows from north-to-south of the transmission network.



NEPC

Power control device along Blyth to Tynemouth and Blyth to South Shields

Status: Project not started Boundaries affected: B7al

Region: North

Install a power control device along the Blyth to Tynemouth and Blyth to South Shields 275kV overhead line route. This would improve the capability to control the power flows from north-to-south of the transmission network.



NIM1

225MVAr MSCs at Ninfield

Status: Scoping

Boundaries affected: SC1; SC2

Region: South

One new 225 MVAr switched capacitor (MSC) at Norwich would provide voltage support East Anglia area as system flows increase in the future.



NIM2

225MVAr MSCs at Ninfield

Status: Scoping Boundaries affected: SC2

Region: South

One new 225 MVAr switched capacitor (MSC) at Norwich would provide voltage support East Anglia area as system flows increase in the future.



Appendix C

List of options



NOM1

225MVAr MSCs at Norwich

Status: Project not started Boundaries affected: EC5I Region: South

One new 225 MVAr switched capacitor (MSC) at Norwich would provide voltage support East Anglia area as system flows increase in the future.



NOM₂

225MVAr MSCs at Norwich

Status: Project not started Boundaries affected: EC5I Region: South

One new 225 MVAr switched capacitor (MSC) at Norwich would provide voltage support East Anglia area as system flows increase in future.



NOPC

Power control device along Norton to **Osbaldwick**

Status: Project not started Boundaries affected: B7al

Region: North

Install a power control device along the Norton to Osbaldwick 400kV circuit overhead line route. This would improve the capability to control the power flows across the east and west of the transmission network.



NOR1

Reconductor 13.75km of Norton to Osbaldwick 400kV double circuit

Status: Scoping

Boundaries affected: B7al; B7aE

Region: North

Replace some of the conductors in the Norton to Osbaldwick double circuit with higher-rated conductors to increase the circuits' thermal ratings.



NOR2

Reconductor 13.75km of Norton to Osbaldwick number 1 400kV circuit

Status: Project not started Boundaries affected: B7al; B7aE

Region: North

Replace some of the conductors in Norton to Osbaldwick 1 circuit with higher-rated conductors to increase the circuit's thermal rating.



NOR4

number 2 400kV circuit

Status: Project not started Boundaries affected: B7al

Region: North



NOR5

Reconductor 13.75km of Norton to Osbaldwick number 1 400kV circuit to a higher rated conductor

Status: Project not started



NSM₁

225MVAr MSCs within the north east region

Status: Project not started Boundaries affected: B7al; B7aE

Region: North



NSM₂

225MVAr MSCs within the north east region

Status: Project not started Boundaries affected: B7al; B7aE

Region: North

Two new 225 MVAr switched capacitors (MSCs) at Norton and Spennymoor 400kV substations would provide voltage support to the east side increase in future.



NSM3

225MVAr MSCs within the north east region

Status: Project not started Boundaries affected: B7al

Region: North

A new 225 MVAr switched capacitor (MSC) at



to Osbaldwick 2 circuit with higher-rated conductors to increase the circuit's thermal rating.

Replace some of the conductors in Norton

Replace some of the conductors in Norton to

Osbaldwick 1 circuit with an even higher-rated

conductor to increase the circuit's thermal rating.

Boundaries affected: B7al

Region: North

Three new 225 MVAr switched capacitors (MSCs) at Norton and Spennymoor 400kV substations would provide voltage support to the east side of the transmission network as system flows increase in future.

of the transmission network as system flows



Norton 400kV substation would provide voltage support to the east side of the transmission network as system flows increase in future.

Appendix C

List of options

15

List of options



NTP1

Power control device along North Tilbury

Status: Project not started Boundaries affected: SC1Rev; LE1

Region: South

Install a power control device along the North Tilbury 400kV overhead line route. This would improve the capability to control the power flows east of the transmission network.



OENO

A new 400kV double circuit within Yorkshire between Eggborough and Osbaldwick

Status: Scoping

Boundaries affected: B7al; B8

Region: North

Construct a new 400kV double circuit in Yorkshire to facilitate power transfer requirements across the relevant boundaries. Substation works may be required to accommodate the new circuits.



OPN1

A new 400kV double circuit between the existing Norton to Osbaldwick circuit and Poppleton and relevant 400kV upgrades

Status: Project not started Boundaries affected: B7al; B8

Region: North

Construct a new 400kV double circuit



OPN2

A new 400kV double circuit between the existing Norton to Osbaldwick circuit and Poppleton and relevant 275kV upgrades

Status: Project not started Boundaries affected: B7al; B8

Region: North

OPN4



A new alternative 400kV double circuit between the existing Norton to Osbaldwick and Poppleton and relevant 275kV upgrades

Status: Proiect not started Boundaries affected: B7al; B8

Region: North

in Yorkshire to facilitate power transfer requirements across the relevant boundaries. This new circuit connects near Poppleton and tee-in to the existing Norton to Osbaldwick 400kV circuit. 400kV circuit upgrades are delivered as part of the scope to increase power transfers. Substation works are also required.

Construct a new 400kV double circuit in Yorkshire to facilitate power transfer requirements across the relevant boundaries. This new circuit connects near Poppleton and tee-in to the existing Norton to Osbaldwick 400kV circuit. 275kV upgrades are delivered as part of the scope to increase power transfers. Substation works are also required.

Construct a new alternative 400kV double circuit in Yorkshire to facilitate power transfer requirements across the relevant boundaries. This new circuit connects near Poppleton and tee-in to the existing Norton to Osbaldwick 400kV circuit, 275kV upgrades are delivered as part of the scope to increase power transfers. Substation works are also required.





A new 400kV double circuit between the existing Norton to Osbaldwick and Poppleton and relevant 275kV and 400kV upgrades

Status: Project not started Boundaries affected: B7al; B8

Region: North

Construct a new 400kV double circuit in Yorkshire to facilitate power transfer requirements across the relevant boundaries. This new circuit connects near Poppleton and tee-in to the existing Norton to Osbaldwick 400kV circuit. 275kV upgrades are delivered to facilitate a new 400kV substation as part of the scope to increase power transfers. Substation works are also required.

One new 225 MVAr switched capacitor (MSC) at

Pelham would provide voltage support through

East Anglia and north London as system flows

One new 225 MVAr switched capacitor (MSC) at

Pelham would provide voltage support through

East Anglia and north London as system flows

increase in the future.

increase in the future.



PEM1

225MVAr MSCs at Pelham

Status: Project not started Boundaries affected: LE1; EC5I; EC5E

Region: South



PEM2

225MVAr MSCs at Pelham

Status: Project not started Boundaries affected: LE1; EC5I; EC5E

Region: South



PFRE

Reconductor Penwortham to Washway Farm 275kV double circuit

Status: Project not started Boundaries affected: B7aE Region: North

Replace the conductor in the Penwortham to Washway Farm double circuit with higher-rated conductors to increase the circuit's thermal rating.



PMU1

Yorkshire reinforcement upgrade 1

Status: Project not started Boundaries affected: B7al Region: North

Upgrade the existing 275kV route and associated upgrades, completed under OPN2, to 400kV.



Appendix C

List of options

PMU2

List of options

Yorkshire reinforcement upgrade 2

Status: Project not started Boundaries affected: B7al Region: North

Upgrade the existing 275kV route and associated upgrades, completed under OPN5, to 400kV.



PSDC

Spittal to Peterhead HVDC reinforcement

Status: Project not started

Boundaries affected: B0; B1aE; B1aF; B1aI

Region: North

Construct a 2GW HVDC subsea link from a new 400kV substation at Spittal to the existing 400kV substation at Peterhead. The onshore works involve construction of 400kV substations at Dounreay, Thurso and Spittal and rebuilding of the existing Dounreay to Thurso to Spittal 275kV double circuit overhead line to 400kV.

PTC1

Pentir to Trawsfynydd cable replacement

Status: Scoping

Boundaries affected: NW2

Region: West

Upgrade the cable section on the existing Pentir to Trawsfynydd circuit to allow this to operate at higher temperatures and increase the circuits thermal rating.



PTNO

North Wales reinforcement

Status: Project not started Boundaries affected: NW2

Region: West



PWMS

Two 225MVAr MSCs at Penwortham

Status: Project not started Boundaries affected: B7al

Region: North

Two new 225 MVAr switched capacitors (MSCs) at Penwortham substations would provide voltage support in the Mersey area as system flows increase in the future.

Construct a second circuit in north Wales, making use of the existing transmission

requirements across the relevant boundaries.

Associated substation works are required at

infrastructure to facilitate power transfer

each end.



RHM1

225MVAr MSCs at Rye House

Status: Scoping Boundaries affected: LE1; EC5E

Region: South

One new 225 MVAr switched capacitors (MSCs) at Rye House would provide voltage support through East Anglia and north London as system flows increase in the future.



RHM2

225MVAr MSCs at Rye House

Status: Project not started Boundaries affected: LE1; EC5E

Region: South

One new 225 MVAr switched capacitors (MSCs) at Rve House would provide voltage support through East Anglia and north London as system flows increase in the future.



RTRE

Reconductor remainder of Rayleigh to Tilbury circuit

Status: Scoping

Boundaries affected: SC1Rev; LE1

Region: South

Replace the conductors on the remaining sections of the Rayleigh to Tilbury circuit, which have not recently been reconductored with higher-rated conductors. These would increase the circuit's thermal rating.



SBDC

Spittal to Blackhillock HVDC reinforcement

Status: Project not started

Boundaries affected: B0; B1aE; B1aF; B1aI

Region: North

Construct a 2GW HVDC subsea link from a new 400kV substation at Spittal to the existing 400kV substation at Blackhillock. The onshore works involve construction of 400kV substations at Dounreay, Thurso and Spittal and rebuilding of the existing Dounreay to Thurso to Spittal 275kV double circuit overhead line to 400kV.



SBRE

Reconductor South Shields to West Boldon 275kV circuit

Status: Project not started Boundaries affected: B7al

Region: North

Replace the conductor in the South Shields to West Boldon circuit with higher-rated conductors to increase the circuit's thermal rating.



SCD1

New offshore HVDC link between Suffolk and Kent option 1

Status: Project not started

Boundaries affected: B8; B9; SC1Rev; SC1.5Rev;

SC2Rev; SC3; LE1; EC5I; EC5E

Region: South

Construct a new offshore 2GW HVDC circuit between Suffolk and Kent.



Appendix

 \bigcirc

List of options

153

List of options



SCD2

New offshore HVDC link between Suffolk and Kent option 2

Status: Project not started

Boundaries affected: SC1Rev; LE1; EC5E

Region: South

Construct a second new offshore 2GW HVDC circuit between Suffolk and Kent, parallel with SDC1.





New 400kV transmission route between south London and the south coast

Status: Scoping

Boundaries affected: SC1Rev: SC1.5Rev: SC2Rev

Region: South

Construct a new transmission route from the south coast to south London, and carry out associated work. These works would provide additional transmission capacity between the south of London and the south coast.

SEEU



Reactive series compensation protective switching scheme

Status: Scoping

Boundaries affected: SC2

Region: South

Provide a new communications system, and other equipment, to allow existing reactive equipment to be switched in or out of service very quickly following transmission system faults. This would allow better control of system voltages following faults.

SER1



Elstree to Sundon reconductoring Status: Project not started

Boundaries affected: SC1Rev; LE1

Region: South

Replace the conductors from Elstree to Sundon circuit 1 with higher-rated conductors to increase their thermal rating.

SER2



Elstree-Sundon 2 circuit turn-in and reconductoring

Status: Project not started

Boundaries affected: SC1Rev; LE1; EC5E

Region: South

Turn-in the Elstree to Sundon circuit 2, which currently passes the Elstree 400kV substation, to connect to it and replace the conductor with a higher-rated conductor. This would ensure better load flow sharing and increase the thermal rating.



SHNS

Upgrade substation in the south Humber area

Status: Project not started Boundaries affected: B7al; B8

Region: North

Substation upgrade of the 400kV South Humber substation equipment.

SLU2



Loch Buidhe to Spittal 275kV reinforcement

Status: Project not started

Boundaries affected: B0; B1al; B1aE; B1aF; B2l;

B2E; B2F; B4I; B4E; B4F

Region: North

Replace the existing Loch Buidhe to Spittal 132kV double circuit overhead line via Brora and Dunbeath with a higher capacity 275kV double circuit overhead line. Extension/reconfiguration works will be required at both Loch Buidhe and Spittal substations to accommodate the 275kV double circuit. At Brora and Dunbeath grid supply points (GSPs) replace the existing 132/33kV grid transformers (GTs) with 275/33kV GTs to connect the new 275kV overhead line to the existing 33kV network.

SNHW

Spennymoor to Norton circuit thermal uprating

Status: Project not started Boundaries affected: B7al

Region: North

SSHW

Stella West to Spennymoor circuit thermal uprating

Status: Project not started Boundaries affected: B7al

Region: North

Thermal upgrade of the Spennymoor to Norton circuits to allow them to operate at higher temperatures and increase their thermal rating.

Thermal upgrade of the Stella West to

Spennymoor circuits to allow them to operate at higher temperatures and increase their thermal rating.



List of options



TBRE

Reconductor Tynemouth to West Boldon 275kV circuit

Status: Project not started Boundaries affected: B7al

Region: North

TDP2

Additional power control device along Drax to Thornton

Status: Project not started Boundaries affected: B8 Region: North

Install an additional power control device along the Drax to Thornton 400kV overhead line route. This would improve the capability to control the power flows from north-to-south of the transmission network.

Replace the conductor in the Tynemouth to West

Boldon circuit with higher-rated conductors to

increase the circuit's thermal rating.



TDPC

Power control device along Drax to Eggborough

Status: Project not started Boundaries affected: B8 Region: North

Install a power control device along the Drax to Thornton 400kV overhead line route. This would improve the capability to control the power flows from north-to-south of the transmission network.



TDR1

Reconductor Drax to Thornton 2 circuit

Status: Project not started

Boundaries affected: B7al; B7aE; B8

Region: North

Replace the conductor in the Drax – Thornton 2 circuit with higher-rated conductors to increase the circuit's thermal rating. This will increase the power flow across the boundary.

Replace the conductor in the Drax – Thornton 1

circuit with higher-rated conductors to increase

the circuit's thermal rating. This will increase the

power flow across the boundary.



TDR2

Reconductor Drax to Thornton 1 circuit

Status: Project not started

Boundaries affected: B7al; B7aE; B8

Region: North

TENC

Thames Estuary reinforcement

Status: Project not started Boundaries affected: SC1Rev; SC3; LE1; EC5E

Region: South

Construct a new 400kV double circuit bridging the Thames Estuary to facilitate power transfer requirements across the relevant boundaries. Substation works are required to accommodate the new circuits.



TFPC

Power control device on Tealing to Westfield

Status: Project not started

Boundaries affected: B4I; B4F; B4E

Region: North



TGDC

Eastern subsea HVDC Link from south east Scotland to south Humber area

Status: Project not started

Boundaries affected: B6I: B6SPT: B7al

Region: North

Install a power flow control device on the Tealing to Westfield 275kV circuit 1 at Tealing substation to optimise the power flow across the Tealing to Westfield 275kV double circuits 1 and 2, under a double circuit loss of the Alyth to Kincardine 400kV double circuit.

Construct a new offshore 2GW HVDC subsea link from south east Scotland to the south Humber area in England to provide additional transmission capacity. Suitable connection points at each end will be identified, with the onshore works involving the construction of AC/DC converter stations and the associated AC works in both Scotland and England. This is in addition to a first HVDC link from the

Install a power control device along the Tilbury

Torness area.

TGP1

Power control device along Tilbury to Grain

Status: Project not started

Boundaries affected: SC1Rev; SC1.5Rev; SC2Rev; SC3Rev

Region: South

to Grain 400kV overhead line route. This would improve the capability to control the power flows in the south east region of the transmission network.

THDC



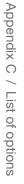
Alternative staged eastern subsea HVDC link from Torness to Hawthorn Pit

Status: Scoping

Boundaries affected: B6SPT; B6I; B7aI; B8

Region: North

Construct a staged a 2.8GW new offshore HVDC subsea link from the Torness area to Hawthorn Pit to provide additional transmission capacity. The onshore works involve the construction of AC/DC converter stations and the associated AC works at Torness and Hawthorn Pit. Intention to deliver project over in two 1.4GW stages, with the first 1.4GW link available for service ahead of completion of 2nd.



NOA

List of options



THRE

Reconductor Hinkley Point to Taunton double circuit

Status: Scoping

Boundaries affected: SC1Rev; SC1.5Rev; SC2Rev

Region: South

Replace the conductors in the Hinkley Point to Taunton circuits with higher-rated conductors to increase the circuits' thermal ratings.





Installation of a single series reactor at **Thornton substation**

Status: Optioneering

Boundaries affected: B7al: B7aE: B8

Region: North

parts of the site at present operated disconnected

TKP1



Power control device along Tilbury to Kingsnorth

Status: Project not started

Boundaries affected: SC1Rev; SC1.5Rev; SC2Rev: SC3Rev

Region: South

Installation of a single 2400MVA series reactor at Thornton substation. These would connect the from one another to limit fault levels. The reactors would allow some flow sharing between the different parts of the site and reduce thermal overloads on connected circuits.

Install a power control device along the Tilbury to Kingsnorth 400kV overhead line route. This would improve the capability to control the power flows in the south east region of the transmission network.

TKRE



Tilbury to Grain and Tilbury to Kingsnorth upgrade

Status: Scoping

Boundaries affected: SC1Rev; SC1.5Rev; SC2Rev;

SC3; SC3Rev; LE1; EC5E

Region: South

Replace the conductors in the Tilbury to Grain and Tilbury to Kingsnorth circuits with higherrated conductors, and replace the associated cables with larger cables of a higher rating, including Tilbury, Grain and Kingsnorth substation equipment. This will increase the circuits' thermal ratings.

TKU2



Alternative east coast onshore phase 2 reinforcement

Status: Project not started

Boundaries affected: B4E; B4F; B4I; B5; B2E; B2F;

Region: North

Establish further 400kV infrastructure on the east coast following ECUP. Re-profile the existing Kintore to Tealing 275kV double circuit to enable a higher operating temperature. Establish a new 400kV substation at Tealing, including new 400/275kV transformers. Re-insulate the existing Alyth to Tealing 275kV double circuit OHL for 400kV operation. Reinsulate a single side of the existing 275kV double circuit between Tealing and Longannet via Westfield to 400kV operation. installing a new 400/275kV transformer at Westfield.

TKUP



East coast onshore 400kV phase 2 reinforcement

Status: Project not started

Boundaries affected: B2I; B2E; B2F; B4I; B4E;

B4F: B5 Region: North Establish further 400kV infrastructure on the east coast following ECUP. Rebuild the Kintore to Tealing 275kV double circuit for 400kV operation and establish a new 400kV substation at Tealing. including new 400/275kV transformers. Reinsulate the existing Alyth to Tealing 275kV double circuit OHL for 400kV operation. Reinsulate the existing Tealing to Longannet 275kV route through Glenrothes, Westfield and Mossmorran for 400kV operation. Install 400/275kV transformers at Glenrothes and new 400/132kV transformers at Westfield and Mossmorran.

TLNO



Torness to north east England AC onshore reinforcement

Status: Scoping

Boundaries affected: B6SPT; B6I

Region: North

This option provides additional transmission capacity by installing a new 400kV double circuit from a 400kV substation in the Torness area to a suitable connection point in north east England, including required additional substation equipment at both ends.



155

NOA

Appendix C

List of options

156

List of options



TTNC

New north east England to north Yorkshire reinforcement

Status: Project not started Boundaries affected: B6I Region: North

Construct a new 400kV double circuit from north east England to north Yorkshire, to facilitate power transfer requirements across the relevant boundaries. Suitable connection points at each end will be identified, as well as relevant substation works required to accommodate the new circuit.



TUEU

Tummel reconfiguration

Status: Scoping

Boundaries affected: B4I; B4E; B4F

Region: North

Relocate the existing Tummel 275/132kV supergrid transformers to the new Kinardochy 275KV substation and remove the existing Tummel substation. Connect to the existing Errochty circuits with new 132kV cables.



WAM1

225MVAr MSCs at Walpole

Status: Project not started Boundaries affected: EC5I; EC5E

Region: South

One new 225 MVAr switched capacitor (MSC) at Walpole would provide voltage support the north London area as system flows increase in the future.



WAM2

225MVAr MSCs at Walpole

Status: Project not started Boundaries affected: EC5I; EC5E

Region: South

One new 225 MVAr switched capacitor (MSC) at Walpole would provide voltage support the north London area as system flows increase in the future.



WCC1

Cable replacement at Hinksey

Status: Project not started Boundaries affected: SC1Rev; SW1 Region: West

Upgrade the cable section in the Cowley to Walham 400kV circuit at Hinksev to increasing the circuits' thermal ratings.



WHTI

Tee-in of the West Boldon to Hartlepool circuit at Hawthorn Pit

Status: Design/development and consenting Boundaries affected: B6I; B7aI; B7aE

Region: North

Tee-in of the West Boldon to Hartlepool circuit, which currently passes the Hawthorn Pit site to connect to it. This would create a new 3 ended circuit. Hartlepool to Hawthorn Pit to West Boldon 275kV circuit. This would ensure better load flow sharing and increased connectivity in the north east 275kV ring.

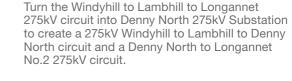


WLTI

Windyhill-Lambhill-Longannet 275kV circuit turn-in to Denny North 275kV substation Status: Design/development and consenting

Boundaries affected: B5

Region: North





WORE

Reconductor West Boldon to Offerton 275kV circuit

Status: Project not started Boundaries affected: B7al

Region: North

Replace the conductor in the West Boldon to Offerton circuit with higher-rated conductors to increase the circuit's thermal rating.

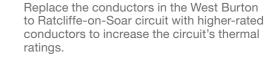


WRRE

Reconductor West Burton to Ratcliffe-on-Soar

Status: Project not started Boundaries affected: B8

Region: North





WSEU

Thermal upgrade for Sundon and Wymondley 400kV substation

Status: Project not started Boundaries affected: LE1; EC5E

Region: South

Upgrade the 400kV Sundon and Wymondley substation equipment to increase its thermal capacity, supporting future load flow within the area.



WSR1

Sundon-Wymondley circuit 1 reconductoring

Status: Project not started Boundaries affected: EC5E

Region: South

Replace the conductors in the Sundon to Wymondley circuit 1 with higher-rated conductors.



Appendix C



WSR2

Sundon-Wymondley circuit 2 reconductoring

Status: Project not started Boundaries affected: EC5E

Region: South

Replace the conductors in the Sundon to Wymondley circuit 2 with higher-rated conductors.

WTUP



Uprate Tilbury to Waltham Cross route from 275kV to 400kV

Status: Project not started Boundaries affected: LE1 Region: South Upgrade Waltham Cross, Tilbury and Warley 400kV substation, turn-in Elstree to Warley circuit into Waltham Cross 400kV substation and uprate Warley to Tilbury circuit to 400kV from 275kV. These works would further provide additional transmission capacity between London and the south coast.

WYTI



Wymondley turn-in

Status: Design/development and consenting Boundaries affected: LE1; EC5E

Region: South

Modify the existing circuit that runs from Pelham to Sundon. Turn-in the circuit at Wymondley to create two separate circuits that run from Pelham to Wymondley and from Wymondley to Sundon to improve the balance of flows.

Appendix E

Glossary



Average cold spell (ACS)

Average cold spell is defined as a particular combination of weather elements which gives rise to a level of winter peak demand which has a 50% chance of being exceeded as a result of weather variation alone. There are different definitions of ACS peak demand for different purposes.

BID3

BID3 is an economic dispatch optimisation model supplied by AFRY Management Consulting. It can simulate all European power markets simultaneously including the impact of interconnection between markets. BID3 has been specifically developed for National Grid to model the impact of electricity networks in GB, allowing the System Operator to calculate constraint costs it would incur to balance the system, post-gate closure.

Boundary allowance

An allowance in MW to be added in whole or in part to transfers arising out of the NETS SQSS economy planned transfer condition, to take some account of year-round variations in levels of generation and demand. This allowance is calculated by an empirical method described in Appendix F of the security and quality of supply standards (SQSS).

Boundary transfer capacity

The maximum pre-fault power that the transmission system can carry from the region on one side of a boundary to the region on the other side of the boundary while ensuring acceptable transmission system operating conditions will exist following one of a range of different faults.

Cost-benefit analysis (CBA)

A method of assessing the benefits of a given project in comparison to the costs. This tool can help to provide a comparative base for all projects to be considered.

Contracted generation

A term used to reference any generator who has entered into a contract to connect with the National Electricity Transmission System (NETS) on a given date while having a transmission entry capacity (TEC) figure as a requirement of said contract.

Critical

The option is optimal on its earliest in-service date (EISD) in at least one scenario.

Department of Business, Energy & Industrial Strategy (BEIS)

A UK government department. The Department of Business, Energy & Industrial Strategy (BEIS) works to make sure the UK has secure, clean, affordable energy supplies and promote international action to mitigate climate change.

Distribution Network Operator (DNO)

Distribution network operators own and operate electricity distribution networks.

Double circuit overhead line

In the case of the onshore transmission system, this is a transmission line which consists of two circuits sharing the same towers for at least one span in SHE Transmission's system or NGET's transmission system or for at least two miles in SP Transmission system. In the case of an offshore transmission system, this is a transmission line which consists of two circuits sharing the same towers for at least one span.

Earliest In Service Date (ESID)

The earliest date when the project could be delivered and put into service, if investment in the project was started immediately.

Embedded generation

Power generating stations/units that don't have a contractual agreement with the National Electricity Transmission System Operator (NETSO). They reduce electricity demand on the National Electricity Transmission System.

Future Energy Scenarios (FES)

The FES is a range of credible futures which has been developed in conjunction with the energy industry. They are a set of scenarios covering the period from now to 2050, and are used to frame discussions and perform stress tests. They form the starting point for all transmission network and investment planning, and are used to identify future operability challenges and potential solutions.

Gigawatt (GW)

1,000,000,000 watts, a measure of power.

Gigawatt hour (GWh)

1,000,000,000 watt hours, a unit of energy.

Great Britain (GB)

A geographical, social and economic grouping of countries that contains England, Scotland and Wales.

High voltage alternating current (HVAC)

Electric power transmission in which the voltage varies in a sinusoidal fashion, resulting in a current flow that periodically reverses direction. HVAC is presently the most common form of electricity transmission and distribution, since it allows the voltage level to be raised or lowered using a transformer.

High voltage direct current (HVDC)

The transmission of power using continuous voltage and current as opposed to alternating current. HVDC is commonly used for point to point long-distance and/or subsea connections. HVDC offers various advantages over HVAC transmission, but requires the use of costly power electronic converters at each end to change the voltage level and convert it to/from AC.

Interconnector

Electricity interconnectors are transmission assets that connect the GB market to Europe and allow suppliers to trade electricity between markets.

Large Onshore Transmission Investment (LOTI)

This is a funding mechanism for the TOs as part of the RIIO-2 price control that allows TOs to bring forward investment projects worth more than £100m that have not been funded in the price control settlement.

Load factor

The average power output divided by the peak power output over a period of time.

Marine technologies

Tidal streams, tidal lagoons and energy from wave technologies (see www.emec.org.uk)

Megawatt (MW)

1,000,000 watts, a measure of power.

Megawatt hour (MWh)

1,000,000 watt hours, a measure of power usage or consumption in 1 hour.

Merit order

An ordered list of generators, sorted by the marginal cost of generation.

Main Interconnected Transmission System (MITS)

This comprises all the 400kV and 275kV elements of the onshore transmission system and, in Scotland, the132kV elements of the onshore transmission system operated in parallel with the supergrid, and any elements of an offshore transmission system operated in parallel with the supergrid, but excludes generation circuits, transformer connections to lower voltage systems, external interconnections between the onshore transmission system and external systems, and any offshore transmission systems radially connected to the onshore transmission system via single interface points.

National Electricity Transmission System (NETS)

The National Electricity Transmission System comprises the onshore and offshore transmission systems of England, Wales and Scotland. It transmits high-voltage electricity from where it is produced to where it is needed throughout the country. The system is made up of high-voltage electricity wires that extend across Britain and nearby offshore waters. It is owned and maintained by regional transmission companies, while the system as a whole is operated by a single system operator (SO).

National Electricity Transmission System Operator (NETSO)

National Grid acts as the NETSO for the whole of Great Britain while owning the transmission assets in England and Wales. In Scotland, transmission assets are owned by Scottish Hydro Electricity Transmission Ltd (SHE Transmission) in the north of the country and Scottish Power Transmission SP Transmission in the south.

National Electricity Transmission System Security and Quality of Supply Standards (NETS SQSS)

A set of standards used in the planning and operation of the National Electricity Transmission System of Great Britain. For the avoidance of doubt the National Electricity Transmission System is made up of both the onshore transmission system and the offshore transmission systems.

National Grid Electricity Transmission plc (NGET)

National Grid Electricity Transmission plc (No. 2366977) whose registered office is 1-3 Strand, London, WC2N 5EH.

Network access

Maintenance and system access is typically undertaken during the spring, summer and autumn seasons when the system is less heavily loaded and access is favourable. With circuits and equipment unavailable the integrity of the system is reduced. The planning of the system access is carefully controlled to ensure system security is maintained.

Network Options Assessment (NOA)

The NOA is the process for assessing options for reinforcing the National Electricity Transmission System (NETS) to meet the requirements that the system operator (SO) finds from its analysis of the Future Energy Scenarios (FES).

Office of Gas and Electricity Markets (OFGEM)

The UK's independent National Regulatory Authority, a non-ministerial government department. Their principal objective is to protect the interests of existing and future electricity and gas consumers.

Offshore

This term means wholly or partly in offshore waters.

Offshore transmission circuit

Part of an offshore transmission system between two or more circuit breakers which includes, for example, transformers, reactors, cables, overhead lines and DC converters but excludes busbars and onshore transmission circuits.

Onshore

This term refers to assets that are wholly on land.

Onshore transmission circuit

Part of the onshore transmission system between two or more circuit-breakers which includes, for example, transformers, reactors, cables and overhead lines but excludes busbars, generation circuits and offshore transmission circuits.

Optimal

The option is economically justified in at least one scenario.

Peak demand

The maximum power demand in any one fiscal year: Peak demand typically occurs at around 5:30pm on a week-day between December and February. Different definitions of peak demand are used for different purposes.

Photovoltaic (PV)

A method of converting solar energy into direct current electricity using semi-conducting materials.

Planned transfer

A term to describe a point at which demand is set to the National Peak when analysing boundary capability.

Power supply background (aka generation background)

The sources of generation across Great Britain to meet the power demand.

Ranking order

A list of generators sorted in order of likelihood of operation at time of winter peak and used by the NETS SQSS.

Reactive power

Reactive power is a concept used by engineers to describe the background energy movement in an alternating current (AC) system arising from the production of electric and magnetic fields. These fields store energy which changes through each AC cycle. Devices which store energy by virtue of a magnetic field produced by a flow of current are said to absorb reactive power; those which store energy by virtue of electric fields are said to generate reactive power.

Real power

This term (sometimes referred to as 'active Power') provides the useful energy to a load. In an AC system, real power is accompanied by reactive power for any power factor other than 1.

NOA / Appendix D

Glossary

Seasonal circuit ratings

The current carrying capability of circuits. Typically, this reduces during the warmer seasons as the circuit's capability to dissipate heat is reduced. The rating of a typical 400kV overhead line may be 20% less in the summer than in winter.

SHE Transmission

Scottish Hydro-Electric Transmission (No.SC213461) whose registered office is situated at Inveralmond HS, 200 Dunkeld Road, Perth, Perthshire PH1 3AQ.

Social Economic Welfare (SEW)

Social Economic Welfare (SEW) is a common cost-benefit indicator when analysing projects of public interest. It captures the overall benefit, in monetary terms, to society from a given course of action.

SP Transmission

Scottish Power Transmission Limited (No. SC189126) whose registered office is situated at 1 Atlantic Quay, Robertson Street, Glasgow G2 8SP.

System requirements form (SRF)

Set of templates that are completed by the TOs and submitted to NGESO which contain details on the options to be assessed in the NOA. To find out more, please read the NOA Methodology report.

Summer minimum

The minimum power demand off the transmission network in any one fiscal year: Minimum demand typically occurs at around 06:00am on a Sunday between May and September.

Supergrid

That part of the National Electricity Transmission System operated at a nominal voltage of 275kV and above.

Supergrid transformer (SGT)

A term used to describe transformers on the NETS that operate in the 275-400kV range.

Switchgear

The term used to describe components of a substation that can be used to carry out switching activities. This can include, but is not limited to, isolators/disconnectors and circuit breakers.

System Operability

The ability to maintain system stability and all of the asset ratings and operational parameters within pre-defined limits safely, economically and sustainably.

System Operability Framework (SOF)

The SOF identifies the challenges and opportunities which exist in the operation of future electricity networks and identifies measures to ensure the future operability.

Electricity System Operator (ESO)

An entity entrusted with transporting electric energy on a regional or national level, using fixed infrastructure. Unlike a TO, the ESO may not necessarily own the assets concerned. For example, National Grid ESO operates the electricity transmission system in Scotland, which is owned by Scottish Hydro Electricity Transmission and Scottish Power.

System stability

With reduced power demand and a tendency for higher system voltages during the summer months, fewer generators will operate and those that do run could be at reduced power factor output. This condition has a tendency to reduce the dynamic stability of the NETS. Therefore network stability analysis is usually performed for summer minimum demand conditions as this represents the limiting period.

Strategic Wider Works (SWW)

This is a funding mechanism as part of the RIIO-T1 price control that allows TOs to bring forward large investment projects that have not been funded in the price control settlement.

Transmission circuit

This is either an onshore transmission circuit or an offshore transmission circuit.

Transmission entry capacity (TEC)

The maximum amount of active power deliverable by a power station at its grid entry point (which can be either onshore or offshore). This will be the maximum power deliverable by all of the generating units within the power station, minus any auxiliary loads.

Transmission losses

Power losses that are caused by the electrical resistance of the transmission system.

Transmission Owners (TO)

A collective term used to describe the three transmission asset owners within Great Britain, namely National Grid Electricity Transmission, Scottish Hydro-Electric Transmission Limited and SP Transmission Limited.

Appendix D

Glossary

Transmission System Operators (TSO)

An entity entrusted with transporting energy in the form of natural gas or power on a regional or national level using fixed infrastructure.

Appendix D

Meet the MOA team





/ Appendix E

Julian Leslie

Head of Networks,
Electricity System Operator
Julian.Leslie@nationalgrideso.com

The Networks team addresses the engineering challenges of operating the electricity network by studying from the investment options stage in a changing energy landscape through to network access just a day ahead of real-time.

Nicholas Harvey

Network Development Manager
Nicholas.Harvey@nationalgrideso.com

The Network Development team delivers an efficient GB and offshore electricity transmission system by understanding present capabilities and working out the best options to meet the requirements of possible Future Energy Scenarios.

Network Development

We develop a holistic strategy for the NETS. This includes the following key activities:

- Testing the FES against models of the GB NETS to identify potential transmission requirements and publishing in the ETYS.
- Supporting Needs Case studies of reinforcement options as part of the SWW process.

You can contact us to discuss about:

The Network Options Assessment

Jason Hicks

Technical Economic Assessment Manager Jason.Hicks@nationalgrideso.com

Cost-benefit analysis and the *Network Options Assessment*

Paul Wakeley

Economic Assessment Manager Paul.Wakeley@nationalgrideso.com

- Supporting cost-benefit studies of different connections designs.
- Developing long-term strategies for a secure and efficient GB transmission network against the changing industry needs.

The Electricity Ten Year Statement

James Whiteford

GB System Capability Manager

James.Whiteford@nationalgrideso.com

Supporting parties

Strategic network planning and production of the *NOA* requires support and input from many people.

- These include:
- National Grid Electricity Transmission
- SHE Transmission
- SP Transmission
- our customers.

Don't forget you can also email us with your views on the NOA at: noa@nationalgrideso.com

Appendix F

Further information

Further information

Executive summary

Page 6

Proceed

Total cost: £13.9bn

Investing in 2020/21: £183m

Number of ESO-led commercial solutions: 4

Saving consumers up to £2.1bn

Delay

£3.2m with a total deferred spend of £3.2m as a decision to invest was not deemed economical this year.

Hold

'Optimal' these options were 'optimal' but an investment is not required this year. A recommendation could be made when there is a greater certainty in the future.

Do not start or stop

Not 'optimal' these options are not 'optimal' and therefore delivery should not be progressed this year.

NOAI/C

Total interconnection capacity range of between 16.9 and 27.7 GW between GB and European markets.

Steady Progression: 16.9 GW System Transformation: 21.5 GW Consumer Transformation: 27.1 GW

Leading the Way: 27.7 GW

Chapter 2 - Methodology

Page 17

FES input

Future Energy Scenarios

The first stage of the *NOA* process starts with the *FES*. These are a credible range of future scenarios across the whole energy system and the electricity components form the foundation for our studies and economic analysis. The four scenarios published in 2020 are:

Steady Progression

- Slowest credible decarbonisation
- Minimal behaviour change
- Decarbonisation in power and transport but not heat

Consumer Transformation

- Electrified heating
- Consumers willing to change behaviour
- High energy efficiency
- Demand side flexibility

System Transformation

- Hydrogen for heating
- Consumers less inclined to change behaviour
- Lower energy efficiency
- Supply side flexibility

Leading the way

- Fastest credible decarbonisation
- Significant lifestyle change
- Mixture of hydrogen and electrification for heating

This year, a new set of scenarios were developed through extensive industry collaboration. These have net zero at their core and explore how the level of societal change and speed of decarbonisation could lead to a range of possible future pathways.

COVID-19 will impact many aspects of the future of energy. This year's *NOA* uses the latest *FES* 2020 scenarios which, due to the uncertainty and lack of evidence of the pandemic's impact at the time has not been included in the latest *FES*. With further impacts to be discussed with stakeholders this will form part of the *FES* 2021 which will affect *NOA* 2021/22.

ETYS requirements

The *ETYS* is the second stage in the *NOA* process. We apply the *FES* to transmission system models and calculate the power flow requirements across the network. To do this, we have developed the concept of boundaries.

These are a virtual split of the network into two parts. As power transfers between these areas, we can see which parts of the network are under the most stress and where reinforcement would be most needed. Network capability and its future requirements are published in the *ETYS* 2020.

OA / Appendix F / Further information 1

Further information (continued)

Options

To create an electricity transmission network fit for the future, all TOs propose options to meet system capability requirements outlined by the *ETYS*, this is the third stage in the *NOA* process. We encourage options that include upgrading assets or creating new assets to give a wide selection of options.

As well as these build options, both the TOs and ESO can propose alternative options. These are solutions requiring very little or no build and instead maximise use of existing assets, often in innovative ways. You can find a full list of the options we analysed in Chapter 3 - 'Proposed options'.

Selection

With these options, we move onto the fourth stage of the NOA process, 'Selection'. We use our understanding of constraint costs to carry out economic analysis. This gives us the options we believe provide the most benefit for consumers. You can find the full list of our recommended options in Chapter 4 – 'Investment recommendations'. How we perform the economic analysis is described in greater detail in the latest *NOA methodology report*.

NOA Committe

Since the NOA 2017/18, we've operated the NOA Committee – consisting of ESO senior management – as an additional, transparent level of scrutiny to our NOA recommendations. In this final step, the investment recommendations from our economic analysis are presented to the NOA Committee. The focus is on marginal recommendations driven by a single scenario or driver, or recommendations which are considered to be sensitive, and challenges their single year least regret analysis with implied probabilities and other evidence.

The NOA Committee also provides wide-ranging energy industry insight, and takes into account whole system needs to support or revise marginal investment recommendations. Ahead of the NOA Committee meeting, the ESO discusses economic analysis results with both internal stakeholders and the TOs to ensure the final recommendations are robust. The TOs will be invited to present information at the NOA Committee if at least one of their options (or joint options) is to be discussed.

Chapter 4 - Investment recommendations

Page 34 - Table 4.1 Scotland and the north of England region

'Critical' (Critical' Not 'Critical' option to "Proceed" option to "Delay" option to "Hold"

	Option MRP2 is new for NOA 2020/21 and provides capability to the north of England under interconnection importing conditions. This year the option is 'critical' in Leading the Way, Consumer Transformation and System Transformation. The option should "Proceed."
	Option WHTI benefits the north of England and is required under interconnection importing conditions. It had a recommendation of "Proceed" in NOA 2019/20. This year the option is again recommended to "Proceed" as its need is driven by the connection of a new interconnector.
	Option HAEU provides capability to the southern Scottish and northern English regions alongside HAE2 while also enabling a large number of other options. It had a recommendation to "Proceed" in NOA 2019/20. This year the option is 'critical' in all four scenarios. The option should "Proceed."
	Option WLTI provides capability to southern Scotland and is a prerequisite for ECU2. It had a recommendation of "Delay" in NOA 2019/20. This year the option is 'critical' under Leading the Way, System Transformation and Consumer Transformation. After single year least regret analysis, we recommend that the option should "Proceed."
	Option CDHW provides capability in the North of England to midlands when combined with CS05/06. It had a recommendation of "Hold" in NOA 2019/20. This year, the option is 'critical' in Leading the Way, Consumer Transformation and System Transformation. After single year least regret analysis, we recommend that the option should "Proceed."
	Option HAE2 provides capability to the southern Scottish and northern English regions alongside HAEU. It had a recommendation to "Proceed" in NOA 2019/20. This year the option is 'critical' in all four scenarios. The option should "Proceed."
	Option ECU2 delivers capability to almost all Scottish regions. It had a recommendation of "Proceed" in NOA 2019/20. This year the option in 'critical' in all four scenarios. The option should "Proceed."
	Option HNNO provides capability to southern Scotland by facilitating power transfer through the western HVDC link. It had a recommendation to "Proceed" in NOA 2019/20. This year the option is 'critical' in all four scenarios. The option should "Proceed."
	Option CS05 is new for NOA 2020/21 and provides capability in southern Scotland and upper north of England. This year the option is 'critical' in all four scenarios. The option should "Proceed."
	Option CS06 is new for NOA 2020/21 and provides capability to southern Scotland and upper north of England. This year the option is 'critical' in all four scenarios. The option should "Proceed."
THS1	Option THS1 provides capability to the upper north of England under interconnector conditions and the north of England to the Midlands. It can alleviate early constraints on the upper north of England when combined with CS05/06. It had a recommendation of "Proceed" in NOA 2019/20. This year the option is 'critical' under Leading the Way, Consumer Transformation and System Transformation.
	Option TDR1 is new for NOA 2020/2021 and provides capability to the north of England to Midlands. This year the option is not 'critical' under any scenario. Delivery should be delayed for at least one year and the option should "Hold."
	Option DWUP provides capability to central Scotland and is an alternative to LWUP and DWNO. This year the option is 'critical' under all scenarios except Steady Progression where DWNO is preferred. The option should "Proceed."
HNNO CS05 CS06 THS1 TDR1	The option should "Proceed." Option HNNO provides capability to southern Scotland by facilitating power transfer through the western HVDC link. It had a recommendation to "Proceed" in NOA 2019/20. This year the option is 'critical' in all four scenarios. The option should "Proceed." Option CS05 is new for NOA 2020/21 and provides capability in southern Scotland and upper north of England. This year the option is 'critical' in all four scenarios. The option should "Proceed." Option CS06 is new for NOA 2020/21 and provides capability to southern Scotland and upper north of England. This year the option is 'critical' in all four scenarios. The option should "Proceed." Option THS1 provides capability to the upper north of England under interconnector conditions and the north of England to the Midlands. It can alleviate early constraints on the upper north of England when combined with CS05/06. It had a recommendation of "Proceed" in NOA 2019/20. This year the option is 'critical' under Leading the Way, Consumer Transformation and System Transformation. Option TDR1 is new for NOA 2020/2021 and provides capability to the north of England to Midlands. This year the option is not 'critical' under any scenario. Delivery should be delayed for at least one year and the option should "Hold." Option DWUP provides capability to central Scotland and is an alternative to LWUP and DWNO. This year the option is 'critical' under all scenarios except Steady Progressi

Page 35	(Outline)	(Outline II	Not (Ouition!)
· ·	'Critical'	'Critical'	Not 'Critical'
		and an to "Dalay"	andian to fill along

DNEU	Option DNEU provides capability to Scotland. It had a recommendation of "Hold" in NOA 2019/20. This year the option is not 'critical' under any scenario. Delivery should be delayed by at least one year so the option should "Hold."
ECUP	Option ECUP follows ECU2 and is a prerequisite to the eastern HVDC links, it provides capability to almost all Scottish boundaries. It had a recommendation of "Proceed" in NOA 2019/20. This year the option is 'critical' in all four scenarios. The option should "Proceed."
ECVC	Option ECVC provides capability to the Scottish border and North of England. It had a recommendation of "Proceed" in NOA 2019/20. This year the option is 'critical' in all four scenarios. The option is economically viable and should "Proceed." Its required on its EISD of 2023.
CTP2	Option CTP2 provides capability to the north of England and Midlands and works alongside several other north Midlands reinforcements including CDP1, CKPC and KWPC. It had a recommendation of "Proceed" in NOA 2019/20. This year the option is 'critical' in Leading the Way. The option should "Proceed."
KWHW	Option KWHW provides capability in the Midlands. It had a rcommendation of "Hold" in NOA 2019/20. This year the option is not 'critical' under any scenario. Delivery should be delayed for at least one year and the option should "Hold."
KWPC	Option KWPC provides capability to the Midlands and the north of England. It's required alongside CWPC and CKPC to enable the benefits of the new circuit GWNC. It had a recommendation of "Hold" in NOA 2019/20. This year the option is not 'critical' under any scenario. Delivery should be delayed for at least one year so the option should "Hold."
СКРС	Option CKPC provides capability to the upper north of England and north of England to Midlands. It had a recommendation of "Hold" in NOA 2019/20. This year the option is not 'critical' in any scenario. Delivery should be delayed for at least one year so the option should "Hold."
TDP2	Option TDP2 benefits the north of England to the Midlands and maximises the benefit of the eastern links. It had a recommendation of "Hold" in NOA 2019/20. This year the option is not 'critical' under any scenario. Delivery should be delayed by at least one year and the option should "Hold."
TDR2	Option TDR2 is new for NOA 2020/2021 and provides capability to the north of England to Midlands. This year the option is not 'critical' under any scenario. Delivery should be delayed for at least one year and the option should "Hold."
SSHW	Option SSHW is new for NOA 2020/21 and provides capability to the upper north of England following the first eastern link. This year the option is not 'critical' under any scenario. Delivery should be delayed by at least one year and the option should "Hold."
CDP2	Option CDP2 provides capability to the north of England to the Midlands. It had a recommendation to "Hold" in NOA 2019/20. This year the option is not 'critical' under any scenario. Delivery should be delayed for at least one year so the option should "Hold."
CDP3	Option CDP3 provides capability to the north of England to the Midlands. It had a recommendation of "Do not start" in NOA 2019/20. This year the option is not 'critical' under any scenario. Delivery should be delayed for at least one year so the option should "Hold."
TDPC	Option TDPC benefits the north of England to the Midlands when the first eastern link comes into service. It had a recommendation of "Hold" in NOA 2019/20. Delivery should be delayed by at least one year and the option should "Hold."

Page 36

'Critical' 'Critical' Not 'Critical' option to "Proceed" option to "Delay" option to "Hold"

NOR5	Option NOR5 is new for NOA 2020/21, and is a variation on the NOR2 scheme which was recommended in NOA 2019/20. It and provides capability to the upper north of England.
- NONS	This year the option is not 'critical' under any scenario. Delivery should be delayed for at least one year and the option should "Hold."
CBEU	Option CBEU provides capability to the midlands and north of England as a prerequisite to a number of other options from 2026. It had a recommendation of "Hold" in NOA
	2019/20. This year the option is not 'critical' under any scenario. Delivery should be delayed for at least one year so the option should "Hold."
NEMS	Option NEMS provides capability to Northern England. It had a recommendation to "Hold" in NOA 2019/20. This year the option is not 'critical' under any scenario.
INEIVIS	Delivery should be delayed for at least one year and the option should "Hold."
DVA/NAC	Option PWMS provides capability to the upper north of England and becomes beneficial when E4D3 comes into service. It had a recommendation of "Hold" in NOA 2019/20.
PWMS	This year the option is not 'critical' under any scenario. Delivery should be delayed for at least one year and the option should "Hold."
NSM1	Option NSM1 is new for NOA 2020/21 and provides capability to the upper north of England, it is required when the first eastern link (E2DC) is in service.
INSINI	This year the option is not 'critical' under any scenario. Delivery should be delayed for at least one year and the option should "Hold."
OPN2	Option OPN2 provides capability to the upper north of England and north of England to the Midlands. It had a recommendation of "Proceed" in NOA 2019/20.
UPN2	This year the option is 'critical' in all four scenarios. The option should "Proceed."
E2DC	Option E2DC provides capability to southern Scotland and north of England to Midlands working together with E4D3, and ahead of E4L5.
EZDC	It had a recommendation of "Proceed" in NOA 2019/20. This year the option is 'critical' in all four scenarios. The option is economically viable and should "Proceed."
LDDE	Option LBRE provides capability to northern Scotland. It had a recommendation of "Hold" in NOA 2019/20. This year the option is not 'critical' under any scenario.
LBRE	Delivery should be delayed for at least one year and the option should "Hold."
DWNO	Option DWNO provides capability to central Scotland. It had a recommendation of "Proceed" in NOA 2019/20. This year, the option is 'critical' under Steady Progression.
DWNO	This option should "Proceed."
DIMAIO	Option DWN2 provides capability to central Scotland working alongside DWUP and DWNO. It had a recommendation of "Do not start" in NOA 2019/20. This year, the option is
DWN2	critical under Leading the Way, Consumer Transformation and System Transformation. After single year least regret analysis, we recommend the option should "Delay" by one year.
DEDO	Option DEPC provides capability to the north of England and the Midlands and is a prerequisite to a large number of options from 2027. It had a recommendation of "Hold"
DEPC	in NOA 2019/20. This year the option is not 'critical' under any scenario. Delivery should be delayed for at least one year so the option should "Hold."
NEDO	Option NEPC provides capability to the north of England and is a prerequisite to NEP1. It had a recommendation of "Hold" in NOA 2019/20.
NEPC	This year the option is not 'critical' under any scenario. Delivery should be delayed for at least one year so the option should "Hold."

Delivery should be delayed for at least one year so the option should "Hold."

Page 37

	option to "Proceed" option to "Delay" option to "Hold"
NEDA	Option NEP1 provides capability to the upper north of England following NEPC. It had a recommendation of "Proceed" in NOA 2019/20.
NEP1	This year the option is not 'critical' in any scenario. Delivery should be delayed for at least one year so the option should "Hold."
CWPC	Option CWPC provides capability to the north of England and the Midlands. It had a recommendation of "Hold" in NOA 2019/20.
CWPC	This year the option is not 'critical' under any scenario. Delivery should be delayed for at least one year so the option should "Hold."
E4D2	Option E4D3 is the second eastern link and delivers capability to Scotland and Northern England. It works together with E2DC and comes ahead of E4L5 and TGDC.
E4D3	It had a recommendation of "Proceed" in NOA 2019/20. This year, the option is 'critical' under all scenarios. The option should "Proceed".
CRPC	Option CRPC provides capability to the north of England to Midlands region and is an enabler for the third eastern link. It had a recommendation of "Hold" in NOA 2019/20.
CRPC	This year the option is not 'critical' under any scenario. Delivery should be delayed for at least one year so the option should "Hold."
DDNO	Option BBNC provides capability to north and southern Scotland. It had a recommendation in NOA 2019/20 of "Do not start."
BBNC	This year the option is 'critical' in Leading the Way, Consumer Transformation and Steady Progression. This option should "Proceed."
BLN2	Option BLN2 provides capability to north and southern Scotland. It had a recommendation of "Do not start" in NOA 2019/20.
BLN2	This year, the option is 'critical' in Leading the Way and Consumer Transformation. The option should "Proceed."
BDUP	Option BDUP is new for NOA 2020/21 and provides capability to northern and southern Scotland. This year option is not 'critical' under any scenario.
BDOP	Delivery should be delayed for at least one year so the option should "Hold."
DLUD	Option DLUP provides capability to Scotland. It had a recommendation in NOA 2019/20 of "Do not start."
DLUP	This year the option is not 'critical' under any scenario. Delivery should be delayed for at least one year so the option should "Hold."
DI DE	Option DLRE is new for NOA 2020/21 and provides capability to north and central Scotland following either BLN2 or LBRE.
DLRE	This year the option is not 'critical' under any scenario. Delivery should be delayed for at least one year so the option should "Hold."
NOPC	Option NOPC delivers capability to the upper north of England under interconnector import conditions. It had a recommendation of "Hold" in NOA 2019/20.
NOPC	This year the option is not 'critical' under any scenario. Delivery should be delayed for at least one year so the option should "Hold."
NOD4	Option NOR4 delivers capability to the upper north of England under interconnector import conditions. It had a recommendation of "Hold" in NOA 2019/20.
NOR4	This year the option is not 'critical' under any scenario. Delivery should be delayed for at least one year and the option should "Hold."
	Option EHRE provides capability to the Scottish borders when eastern links E2DC or THDC are not present, however delivers more benefits after major reinforcements to Scot
EHRE	borders in the early 2030s. It had a recommendation to "Stop" in NOA 2019/20. This year the option is not 'critical' under any scenario.

'Critical'

'Critical'

Not 'Critical'

Page 38

	'Critical'	'Critical'	Not 'Critical'
	option to "Proceed"	option to "Delay"	option to "Hold"
to north and southern Sco	tland		

BPNC	Option BPNC is new in NOA 2020/21, works alongside EL45 and provides capability to north and southern Scotland.
DENO	This year the option is not 'critical' under any scenario. Delivery should be delayed for at least one year so the option should "Hold."
CGNC	Option CGNC provides capability to the north of England and the midlands and enables E4L5. It had a recommendation of "Proceed" in NOA 2019/20.
	This year the option is 'critical' in all four scenarios. The option is beneficial and should "Proceed."
SHNS	Option SHNS is a prerequisite to any of the options CGNC, GWNC, TGDC and EL45 providing capability to the upper north of England and the north of England to the Midlands.
	It had a recommendation of "Proceed" in NOA 2019/20. The option should "Proceed."
	Option E4L5 delivers capability to almost all boundaries in Scotland and the north of England. This option delivers alongside TGDC, and is further to other eastern HVDC links
E4L5	E2DC and, E4D3. It had a recommendation of "Proceed" in NOA 2019/20. This year the option is 'critical' in all four scenarios. The option should remain a decision to "Proceed."
TODO	Option TGDC is new for NOA 2020/21 and provides capability from south Scotland to northern England.
TGDC	This year the option is 'critical' across all scenarios. The option should "Proceed."
OWNIO	Option GWNC benefits power flow in Scotland by being one of the prerequisites for the E4L5 HVDC link which provides capability to north of England to Midlands regions.
GWNC	It had a recommendation of "Proceed" in NOA 2019/20. This year the option is 'critical' in all four scenarios. The option should "Proceed."
TEDO	Option TFPC is new for NOA 2020/21 and provides capability to mid Scotland. This year the option is not 'critical' under any scenario.
TFPC	Delivery should be delayed by at least one year and the option should "Hold."
WDDE	Option WRRE provides capability in the north of England to the Midlands, working with E4L5 and EDNC. The options is not 'critical' under any scenario.
WRRE	Delivery should be delayed by at least one year and the option should "Hold".
CMNC	Option CMNC is new for NOA 2020/21 and provides capability to the south of Scotland. It is 'critical' in all four scenarios. The option should "Proceed."
LENIO	Option LRNC is new for NOA 2020/21 and provides capability to the Midlands and south England.
LRNC	This year the option is not 'critical' under any scenario. Delivery should be delayed for at least one year so the option should "Hold."
EDNO	Option EDNC is new for NOA 2020/21 and provides capability to the north England to Midlands and Midlands to south England regions.
EDNC	This year the option is 'critical' in Leading the Way and Consumer Transformation. The option should "Proceed."
CDDC	Option SBDC is new for NOA 2020/21 and provides capability in the north of Scotland. This year the option is not 'critical' under any scenario.
SBDC	Delivery should be delayed for at least one year and the option should "Hold."

Page 44 - Table 4.5 The south and East England region

'Critical'	'Critical'	Not 'Critical'
option to "Proceed"	option to "Delay"	option to "Hold"

RTRE	Option RTRE provides capability to the East Anglia and the South East areas. It is required to be delivered before many reinforcements in the south east England.
	It is 'critical' in all four scenarios and it is given a "Proceed" recommendation.
CTRE	Option CTRE provides benefit for the South East area. It is 'critical' in all four scenarios and it was given a "Proceed" recommendation.
	Option BMM2 provides benefit for the East Anglia and the South East. It is a prerequisite for many other reinforcements for these areas and it is required to be delivered before
BMM2	them. It is 'critical' in the Leading the Way, Consumer Renewables and Steady Progression scenarios and it is also 'optimal' in the System Transformation scenario. BMM2
	received a "Proceed" recommendation.
0007	Option CS07 is a Commercial Solution for the East Anglia area. It was found to be 'critical' in the Leading the Way and Consumer Transformation scenarios.
CS07	It was also 'optimal' in the 'System Transformation' scenario. CS07 received a "Proceed" recommendation.
	Option CS08 is a Commercial Solution for the East Anglia area. It was found to be 'critical' in the Leading the Way and Consumer Transformation scenarios.
CS08	CS08 received a "Proceed" recommendation.
	Option BRRE provides benefit for the East Anglia, South East and the South Coast areas. It works together with options NTP1, SER1 and BMM2 to bring benefit for these areas.
BRRE	It is 'optimal' in all scenarios but not 'critical' so it is given a "Hold" recommendation. In NOA 2019/20 the recommendation given was "Proceed." The reason for change is that the
	EISD submitted for NOA 2020/21 is one year earlier.
	Option PEM1 provides capability to East Anglia and South East. It works together with PEM2. It is 'critical' in Leading the Way and Customer Transformation, but only optimal in
PEM1	the other two scenarios. PEM1 received a "Proceed" recommendation.
	Option PEM2 provides capability to East Anglia and South East. It follows on from PEM1. It is 'critical' in Leading the Way and Customer Transformation, but only optimal in the
PEM2	other two scenarios. PEM2 received a "Proceed" recommendation.
	Option NTP1 provides capability to the South East. It is 'optimal' in all scenarios but 'critical' in none so it has been given a "Hold" recommendation.
NTP1	In NOA 2019/20 it was given a "Proceed" recommendation. The change in recommendation is due to the network access restrictions in the South East area.
	Option SER1 provides benefits for the South East and South Coast areas. It is 'optimal' in all scenarios but 'critical' only in Leading the Way.
SER1	SER1 received a "Proceed" recommendation.
	Option RHM1 provides capability to East Anglia and South East area. It works together with RHM2. It is 'critical' in Leading the Way, but only 'optimal' in the other three scenarios.
RHM1	RHM1 received a "Proceed" recommendation.
	Option BFHW provides capability for the South Coast area under interconnector exporting conditions. Options BFRE and BFPC require it is delivered before them.
BFHW	It is 'optimal' in all scenarios but not 'critical' so the recommendation is "Hold."
	it is optimal in all sociatios but not ontical so the reconfinientation is more.

)A / Appendix F / Further information 1

Further information (continued)

Page 45

'Critical'	'Critical'	Not 'Critical'
option to "Proceed"	option to "Delay"	option to "Hold"

MBHW	Option MBHW provides capability to the South West and South Coast areas. It has been given a "Hold" recommendation as it is 'optimal' in all scenarios but 'critical' in none.
	In NOA 2019/20 it was given a "Proceed" recommendation. In this year's analysis, the data provided suggests the option is no longer required on its EISD.
DUNA	Option RHM2 provides capability to East Anglia and South East area. It follows RHM1. It is 'critical' in Leading the Way, but only optimal in the other three scenarios.
RHM2	RHM2 received a "Proceed" recommendation.
NBRE	Option NBRE provides capability to the East Anglia and South Coast boundaries. It has been given a "Hold" recommendation as it is 'optimal' in all scenarios but 'critical' in none.
10/AB44	Option WAM1 provides capability for the East Anglia region.
WAM1	It works together with WAM2. It is 'optimal' in all scenarios but 'critical' in none and it is given a "Hold" recommendation.
WAM2	Option WAM2 provides capability for the East Anglia region.
VVAIVIZ	It works together with WAM1. It is 'optimal' in all scenarios but 'critical' in none and it is given a "Hold" recommendation.
NOM1	Option NOM1 provides capability to East Anglia. It works together with NOM2. It is given a "Hold" recommendation.
NOWI	It is not 'critical' in any scenario, but it is 'optimal' in System Transformation and Steady Progression.
NOM2	Option NOM2 provides capability to East Anglia. It works together with NOM1. It is given a "Hold" recommendation.
NOIVI2	It is not 'critical' in any scenario, but it is 'optimal' in System Transformation and Steady Progression.
	Option HWUP provides benefit to the East Anglia, South East and South Coast areas. It was found to be 'critical' in all four scenarios and was given a "Proceed" recommendation.
HWUP	In NOA 2019/20 it was given the recommendation "Stop / Do not start". Data provided in this year's analysis suggest that option HWUP is required in the optimal paths to achieve
	the required level of boundary capability.
DEDE	Option BFRE provides capability for the South Coast area under interconnector exporting conditions. It works together with options BFHW and BFPC.
BFRE	It is 'optimal' in all scenarios but not 'critical', so the recommendation is "Hold."
DWDE	Option BWRE works together with HWUP to provide benefit to the South East area.
BWRE	It is is 'optimal' in all scenarios but it is 'critical' in none so it receives a "Hold" recommendation.
TKRE	Option TKRE provides capability for East Anglia, South East and South Coast areas. It is 'optimal' in all scenarios but 'critical' in none and has a "Hold" recommendation.
TRRE	In NOA 2019/20 it was given a "Proceed" recommendation. The change in recommendation is due to the access planning restrictions in the South Coast area.
BTNO	Option BTNO provides benefit for East Anglia, South East and South Coast areas. It is 'critical' in all four scenarios and it is given a "Proceed" recommendation.

Page 46

'Critical'	'Critical'	Not 'Critical'
option to "Proceed"	option to "Delay"	option to "Hold"

WYTI	Option WYTI provides benefit to East Anglia at the South East. It is only required after a number of other reinforcements have been delivered.
*****	It is 'optimal' in all scenarios but 'critical' in none and it is given a "Hold" recommendation.
WSEU	Option WSEU provides benefit to East Anglia at the South East. It is only required after a number of other reinforcements have been delivered.
WSEU	It is 'optimal' in all scenarios but 'critical' in none and it is given a "Hold" recommendation.
DDDE	Option BPRE provides benefit for the East Anglia area and it works together with option BTNO. It is 'critical' in Leading the Way and Consumer Renewables scenarios.
BPRE BFPC	It is also 'optimal' in the System Transformation and Steady Progression scenarios. BPRE received a "Proceed" recommendation.
DEDO	Option BFPC provides capability for the South Coast area under interconnector exporting conditions. It works together with options BFHW and BFRE.
BFPC	It is 'optimal' in all scenarios but not 'critical', so the recommendation is "Hold."
OFFIC	Option SER2 provides benefits for the South East and South Coast areas. It is a prerequisite of option ESC1.
SER2	It is 'optimal' in all scenarios but 'critical' in none so it is given a "Hold" recommendation.
E004	Option ESC1 provides capability to the East Anglia, South East and South Coast areas. It works together with option SER2.
ESC1	It has been given a "Hold" recommendation as it is 'optimal' in all scenarios but 'critical' in none.
OFFIL	Option SEEU provides capability to the South Coast area. It is 'optimal' in all scenarios apart from Steady Progression and 'critical' in no scenarios so has a "Hold"
SEEU	recommendation. In NOA 2019/20 it was given a 'Proceed' recommendation. The analysis this year suggests that it is no longer required on its EISD.
NUNA	Option NIM1 is new in NOA 2020/21. It provides capability to the South Coast area, working with option NIM2.
NIM1	It has been given a "Hold" recommendation as it is 'optimal' in Consumer Transformation and System Transformation.
AUNAO	Option NIM2 is new in NOA 202/21 providing benefit to South Coast area. It follows NIM1 and SEEU.
NIM2	It is not 'critical' in any scenario, but 'optimal' in Customer Transformation and System Transformation. It is given a "Hold" recommendation.
	Option TKP1 is new in NOA 2020/21. It provides capability to the South Coast area. It is a prerequisite of option TGP1.
TKP1	It is 'optimal' in all scenarios but 'critical' in none and has a "Hold" recommendation.
	Option TGP1 is new in NOA 2020/21. It provides capability to the South Coast region. It follows option TKP1.
TGP1	It is 'optimal' in all scenarios but 'critical' in none and has a "Hold" recommendation.
	Option THRE provides capability for the South Coast area. It is only required after several other reinforcements have been delivered.
THRE	It is 'optimal' in all scenarios but 'critical' in none and has a "Hold" recommendation.

Page 47

Further information (continued)

'Critical' 'Critical' Not 'Critical' option to "Proceed" option to "Delay" option to "Hold"

FMPC	Option FMPC is new in NOA 2020/21.
I IVII O	It provides capability to the South Coast area. It has been given a "Hold" recommendation as it is 'optimal' in all scenarios but 'critical' in none.
MBRE	Option MBRE provides benefit to the South West and South Coast areas. It has been given a "Hold" recommendation as it is 'optimal' in all scenarios but 'critical' in none.
SCD1	Option SCD1 provides capability to East Anglia, South East and the South Coast areas. It works together with ATNC, AENC and TENC for some of these areas.
SCDT	It is 'critical' in Leading the Way and Customer Transformation, but only 'optimal' in the other two scenarios. SCD1 received a "Proceed" recommendation.
AENC	Option AENC is new in NOA 2020/21. It provides benefit for East Anglia and the South East areas. It works together with options ATNC and TENC.
	It is required on its EISD on Leading the Way and Community Renewables scenarios. AENC received a "Proceed" recommendation.
ATNC	Option ATNC is new in NOA 2020/21. It provides benefit for the East Anglia, the South East and South Coast areas. It works together with options AENC and TENC.
AINC	It is required on its EISD on Leading the Way and Community Renewables scenarios. ATNC received a "Proceed" recommendation.
TENC	Option TENC is new in NOA 2020/21. It provides capability to the South Coast area and, together with options AENC and ATNC, to East Anglia and the South East areas as well.
TENC	It is 'optimal' in all scenarios apart from System Transformation but only 'critical' in Steady Progression. It receives a "Proceed" recommendation.
WSR1	Option WSR1 provides benefit to East Anglia area. It works together with WSR2. It is only required after a number of other reinforcements have been delivered.
Woni	It is 'optimal' in all scenarios but critical in none and it is given a "Hold" recommendation.
WSR2	Option WSR2 provides benefit to East Anglia area. It works together with WSR1. It is only required after a number of other reinforcements have been delivered.
WSDZ	It is 'optimal' in all scenarios but critical in none and it is given a "Hold" recommendation.
FWPC	Option FWPC is new in NOA 2020/21. It provides capability to the Midlands to South of England area. It has been given a "Hold" recommendation.
FWFC	It is 'optimal' in the Leading the Way, Consumer Transformation and System Transformation scenarios. It is 'critical' in none.
IFHW	Option IFHW is new in NOA 2020/21. It provides capability to the South Coast boundary.
	It has been given a "Hold" recommendation as it is 'optimal' in all scenarios but 'critical' in none.
ENALIVA	Option FMHW is new in NOA 2020/21. It provides capability to the South Coast area.
FMHW	It has been given a "Hold" recommendation as it is 'optimal' in all scenarios but 'critical' in none.

Page 52 - Table 4.9 Wales

'Critical'	'Critical'	Not 'Critical'
option to "Proceed"	option to "Delay"	option to "Hold"

	Option PTNO is new in this years NOA. The new circuit reinforces the North Wales boundary.
PTNO	The option was not studied in last years NOA as Wales did not form part of the analysis due to generation background changes.
	PTNO is 'critical' in one scenario, System Transformation. The option has received a "Delay" recommendation.
	Option WCC1 is new in this year's NOA. The cable replacement reinforces the South Wales boundary.
WCC1	The option was not included in last year's NOA as Wales did not form part of the analysis due to generation background changes.
	WCC1 is 'optimal' but not 'critical' in Consumer Transformation and has received a "Hold" recommendation.
	Option MIC1 is new in this year's NOA. The cable replacement reinforces the South Wales and South Coast boundaries.
MIC1	The option was not included in last year's NOA as Wales did not form part of the analysis due to generation background changes.
	MIC1 is 'optimal' but not 'critical' in Consumer Transformation and has received a "Hold" recommendation.
	Option PTC1 is new in this year's NOA. The cable replacement reinforces the North Wales boundary.
PTC1	The option was not included in last year's NOA as Wales did not form part of the analysis due to generation background changes.
	PTC1 is 'optimal' but not 'critical' in all four scenarios and has received a "Hold" recommendation.

Chapter 4 - Recommendations for each option

Page 55 - 59

South West - Stop

Option Code	Option description				System Transformation	Steady Progression
HBUP	Uprate Bridgewater to 400kV and reconductor the route to Hinkley	2024	n/a	n/a	n/a	n/a

South West - Hold

Option Code	Option description	EISD	Leading the Way		System Transformation	Steady Progression
BFHW	Bramley to Fleet circuits thermal uprating	2023	2025	2025	2025	2027
BFPC	Power control device along Bramley to Fleet	2024	2029	2029	2029	2029
BFRE	Bramley to Fleet reconductoring	2024	2028	2028	2028	2028
MBHW	Bramley to Melksham circuits thermal uprating	2023	2025	2025	2026	2027
MBRE	Bramley to Melksham Reconductoring	2025	2030	2030	2028	2031
NIM1	225MVAr MSCs at Ninfield	2024	n/a	2029	2030	n/a
NIM2	225MVAr MSCs at Ninfield	2024	n/a	2029	2030	n/a
SEEU	Reactive series compensation protective switching scheme	2022	2027	2029	2030	n/a
THRE	Reconductor Hinkley Point to Taunton double circuit	2025	2030	2030	2030	2030

South East - Stop

Option Code	Option description	EISD			System Transformation	Steady Progression
SCD2	New offshore HVDC link between Suffolk and Kent option 2	2030	n/a	n/a	n/a	n/a
SCN1	New 400kV transmission route between south London and the south coast	2030	n/a	n/a	n/a	n/a

South East - Hold

Option Code	Option description	EISD	Leading the Way	Consumer Transformation	System Transformation	Steady Progression
BRRE	Reconductor remainder of Bramford to Braintree to Rayleigh route	2023	2024	2024	2025	2024
BWRE	Reconductor Barking to West Ham double circuit	2024	2028	2028	2028	2028
ESC1	Second Elstree to St John's Wood 400kV circuit	2025	2026	2028	2029	2030
NBRE	Reconductor Bramford to Norwich double circuit	2024	2026	2027	2025	2025
NOM1	225MVAr MSCs at Norwich	2024	n/a	n/a	2027	2027
NOM2	225MVAr MSCs at Norwich	2024	n/a	n/a	2027	2027
NTP1	Power control device along North Tilbury	2023	2024	2025	2025	2025
SER2	Elstree-Sundon 2 circuit turn-in and reconductoring	2025	2026	2028	2029	2030
TGP1	Power control device along Tilbury to Grain	2024	2030	2030	2030	2029

South East - Hold (continued)

Option Code	Option description	EISD	Leading the Way		System Transformation	Steady Progression
TKP1	Power control device along Tilbury to Kingsnorth	2024	2029	2029	2029	2030
TKRE	Tilbury to Grain and Tilbury to Kingsnorth upgrade	2027	2028	2028	2028	2028
WAM1	225MVAr MSCs at Walpole	2024	2026	2027	2027	2027
WAM2	225MVAr MSCs at Walpole	2024	2026	2027	2027	2027
WSEU	Thermal upgrade for Sundon and Wymondley 400kV substation	2023	2028	2028	2028	2029
WSR1	Sundon-Wymondley circuit 1 reconductoring	2024	2030	2030	2031	2034
WSR2	Sundon-Wymondley circuit 2 reconductoring	2024	2030	2030	2031	2034
WYTI	Wymondley turn-in	2023	2028	2028	2028	2028

South East - Proceed

Option Code	Option description	EISD	Leading the Way	Consumer Transformation	System Transformation	Steady Progression
AENC	A new 400kV double circuit in north East Anglia	2030	2030	2030	2031	2031
ATNC	A new 400kV double circuit in south East Anglia	2030	2030	2030	2031	2031
BMM2	225MVAr MSCs at Burwell Main	2022	2022	2024	2022	2022
BPRE	Reconductor the newly formed second Bramford to Braintree to Rayleigh Main circuit	2028	2028	2028	2029	2029
BTNO	A new 400kV double circuit between Bramford and Twinstead	2028	2028	2028	2028	2028
CS07	Commercial solution for East Anglia - stage 1	2024	2024	2024	2025	n/a
CS08	Commercial solution for East Anglia - stage 2	2024	2024	2024	n/a	n/a
CTRE	Reconductor remainder of Coryton South to Tilbury circuit	2022	2022	2022	2022	2022
HWUP	Uprate Hackney, Tottenham and Waltham Cross 275kV to 400kV	2027	2027	2027	2027	2027
PEM1	225MVAr MSCs at Pelham	2024	2024	2024	2025	2025
PEM2	225MVAr MSCs at Pelham	2024	2024	2024	2025	2025
RHM1	225MVAr MSCs at Rye House	2024	2024	2025	2026	2026
RHM2	225MVAr MSCs at Rye House	2024	2024	2025	2026	2027
RTRE	Reconductor remainder of Rayleigh to Tilbury circuit	2021	2021	2021	2021	2021
SCD1	New offshore HVDC link between Suffolk and Kent option 1	2029	2029	2029	2031	2030
SER1	Elstree to Sundon reconductoring	2024	2024	2025	2025	2025
TENC	Thames Estuary reinforcement	2030	2033	2032	n/a	2030

Page 60 - 64

Midlands - Stop

Option Code	Option description	EISD	Leading the Way		System Transformation	Steady Progression
CDP1	Power control device along Cellarhead to Drakelow	2023	n/a	n/a	n/a	n/a
CDP4	Additional alternative power control devices along Cellarhead to Drakelow	2023	n/a	n/a	n/a	n/a
CDRE	Cellarhead to Drakelow reconductoring	2024	n/a	n/a	n/a	n/a
NOR1	Reconductor 13.75km of Norton to Osbaldwick 400kV double circuit	2023	n/a	n/a	n/a	n/a
NOR2	Reconductor 13.75km of Norton to Osbaldwick number 1 400kV circuit	2022	n/a	n/a	n/a	n/a
OENO	A new 400kV double circuit within Yorkshire between Eggborough and Osbaldwick	2029	n/a	n/a	n/a	n/a

Midlands - Hold

Option Code	Option description	EISD	Leading the Way	Consumer Transformation	System Transformation	Steady Progression
CBEU	Creyke Beck to Keadby advance rating	2023	2027	2027	2027	2027
CDP2	Power control device along Cellarhead to Drakelow	2023	2027	2027	2027	2027
CDP3	Additional alternative power control devices along Cellarhead to Drakelow	2023	2027	2027	2027	2027
CKPC	Power control device along Creyke Beck to Keadby to Killingholme	2023	2026	2026	2026	2027
CRPC	Power control device along Cottam to West Burton	2023	2030	2030	2029	2031
CWPC	Power control device along Cottam to West Burton	2023	2029	2029	2029	2027
DEPC	Power control device along Drax to Eggborough	2023	2027	2027	2027	2029
KWHW	Keadby to West Burton circuits thermal uprating	2023	2026	2026	2025	2027
KWPC	Power control device along Keadby to West Burton	2023	2026	2026	2026	2027
LRNC	South Lincolnshire to Rutland reinforcement	2031	2032	2033	2035	n/a
NOPC	Power control device along Norton to Osbaldwick	2023	2031	2031	2031	2031
NOR4	Reconductor 13.75km of Norton to Osbaldwick number 2 400kV circuit	2023	2031	2031	2031	2031
NOR5	Reconductor 13.75km of Norton to Osbaldwick number 1 400kV circuit to a higher rated conductor	2023	2027	2027	2027	2027
PWMS	Two 225MVAr MSCs at Penwortham	2024	2027	2027	2027	2027
TDP2	Additional power control device along Drax to Thornton	2024	2027	2027	2027	n/a
TDPC	Power control device along Drax to Eggborough	2023	2027	2027	2027	2027
TDR1	Reconductor Drax to Thornton circuit 2	2021	2026	2026	2026	2026
TDR2	Reconductor Drax to Thornton circuit 1	2021	2027	2027	2027	2027
WRRE	Reconductor West Burton to Ratcliffe-on-Soar circuit	2027	2031	2031	2031	2032

Midlands - Proceed

Option Code	Option description	EISD	Leading the Way	Consumer Transformation	System Transformation	Steady Progression
CDHW	Cellarhead to Drakelow circuits thermal uprating	2023	2023	2023	2023	n/a
CGNC	A new 400kV double circuit between Creyke Beck and the South Humber	2031	2031	2031	2031	2031
CTP2	Alternative power control device along Creyke Beck to Thornton	2024	2024	2026	2025	2027
EDNC	Uprate Brinsworth and Chesterfield to double circuit to 400kV and a new 400kV double circuit between Ratcliffe and Chesterfield	2033	2033	2033	2035	n/a
GWNC	A new 400kV double circuit between the South Humber and South Lincolnshire	2031	2031	2031	2031	2031
MRP2	Additional power control devices at both Harker and Penwortham	2021	2021	2021	2021	n/a
OPN2	A new 400kV double circuit between the existing Norton to Osbaldwick circuit and Poppleton and relevant 275kV upgrades	2027	2027	2027	2027	2027
SHNS	Upgrade substation in the South Humber area	2031	2031	2031	2031	2031
THS1	Installation of a single series reactor at Thornton substation	2023	2023	2023	2023	2026

Wales & West England - Hold

Option Code	Option description	EISD	Leading the Way	Consumer Transformation	System Transformation	Steady Progression
FMHW	Feckenham to Minety circuit thermal uprating	2023	2030	2030	2030	2037
FMPC	Power control device along Feckenham to Minety	2024	2030	2030	2030	2030
FWPC	Power control device along Feckenham to Walham	2024	2032	2032	2034	n/a
IFHW	Feckenham to Ironbridge circuit thermal uprating	2023	2030	2030	2030	2037
MIC1	Cable replacement at Severn Tunnel	2026	n/a	2032	n/a	n/a
PTC1	Pentir to Trawsfynydd cable replacement	2026	2040	2032	2036	2035
WCC1	Cable replacement at Hinksey	2026	n/a	2031	n/a	n/a

Wales & West England - Delay

Option Code	Option description	EISD			System Transformation	Steady Progression
PTNO	North Wales reinforcement	2027	2029	2033	2027	2034

Page 65 - 71

South Scotland & North England - Stop

Option Code	Option description				System Transformation	Steady Progression
HSR1	Reconductor Harker to Stella West	2026	n/a	n/a	n/a	n/a
TLNO	Torness to north east England AC onshore reinforcement	2036	n/a	n/a	n/a	n/a

South Scotland & North England - Hold

Option Code	Option description	EISD	Leading the Way	Consumer Transformation	System Transformation	Steady Progression
EHRE	Elvanfoot to Harker reconductoring	2027	2031	2031	2031	2031
NEMS	225MVAr MSCs within the north east region	2024	2027	2027	2027	2027
NEP1	Power control device along Blyth to Tynemouth to Blyth to South Shields	2024	2027	2027	2027	2029
NEPC	Power control device along Blyth to Tynemouth and Blyth to South Shields	2023	2027	2027	2027	2029
NSM1	225MVAr MSCs within the north east region	2024	2027	2027	2027	2027
SSHW	Stella West to Spennymoor circuit thermal uprating	2022	2027	2027	2027	2027

South Scotland & North England - Proceed

Option Code	Option description	EISD	Leading the Way	Consumer Transformation	System Transformation	Steady Progression
CMNC	South east Scotland to north west England AC onshore reinforcement	2033	2033	2033	2033	2033
CS05	Commercial solution for Scotland and the north of England - stage 1	2023	2023	2023	2023	2023
CS06	Commercial solution for Scotland and the north of England - stage 2	2023	2023	2023	2023	2023
ECVC	Eccles hybrid synchronous compensators and real-time rating system	2026	2026	2026	2026	2026
HAE2	Harker supergrid transformer 6 replacement	2023	2023	2023	2023	2023
HAEU	Harker supergrid transformer 5 and supergrid Transformer 9A banking arrangement	2022	2022	2022	2022	2022
MRP2	Additional power control devices at both Harker and Penwortham	2021	2021	2021	2021	n/a
WHTI	Tee-in of the West Boldon to Hartlepool circuit at Hawthorn Pit	2021	2022	2022	2022	2022

Scotland - Stop

Option Code	Option description				System Transformation	Steady Progression
KBRE	Knocknagael to Blackhillock 275kV double circuit reconductoring	2026	n/a	n/a	n/a	n/a

Scotland - Hold

Option Code	Option description	EISD	Leading the Way		System Transformation	Steady Progression
BDUP	Uprate the Beauly to Denny 275kV circuit to 400kV	2028	2031	2031	2031	n/a
BPNC	A new 400kV double circuit between Blackhillock and Peterhead	2029	2031	2031	2031	2031
DLRE	Loch Buidhe to Dounreay 275kV double circuit reconductoring	2027	2030	2030	2031	2031
DLUP	Uprate the Windyhill-Lambhill-Denny North 275kV circuit to 400kV	2028	2031	2031	2031	n/a
DNEU	Denny North 400/275kV second supergrid transformer	2025	2026	2026	2026	2026
LBRE	Beauly to Loch Buidhe 275kV double circuit OHL reconductoring	2027	n/a	n/a	n/a	2028
SBDC	Spittal to Blackhillock HVDC reinforcement	2029	2037	2032	n/a	n/a
TFPC	Power control device on Tealing to Westfield circuit	2024	2032	2032	2027	n/a

Scotland - Delay

Option Code	Option description				System Transformation	Steady Progression
DWN2	Denny to Wishaw 400kV reinforcement	2028	2028	2028	2028	n/a

Scotland - Proceed

Option Code	Option description	EISD	Leading the Way		System Transformation	Steady Progression
BBNC	Beauly to Blackhillock 400kV double circuit addition	2030	2030	2030	2031	2030
BLN2	Beauly to Loch Buidhe 275kV reinforcement	2030	2030	2030	2031	n/a
DWNO	Denny to Wishaw 400kV reinforcement	2028	n/a	n/a	n/a	2028
DWUP	Establish Denny North-Clydesmill-Wishaw single 400kV circuit from existing 275kV circuits	2026	2026	2026	2026	n/a
ECU2	East coast onshore 275kV upgrade	2023	2023	2023	2023	2023
ECUP	East coast onshore 400kV incremental reinforcement	2026	2026	2026	2026	2026
HNNO	Hunterston East-Neilston 400kV reinforcement	2023	2023	2023	2023	2023
WLTI	Windyhill-Lambhill-Longannet 275kV circuit turn-in to Denny North 275kV substation	2022	2022	2022	2022	2023

Page 72 - 73

HVDC - Stop

Option Code	Option description	EISD			System Transformation	Steady Progression
E2D2	Eastern Scotland to England link: Torness to Cottam offshore HVDC	2030	n/a	n/a	n/a	n/a
E4DC	Eastern Scotland to England link: Peterhead to Hawthorn Pit offshore HVDC	2029	n/a	n/a	n/a	n/a

HVDC - Proceed

Option Code	Option description	EISD	Leading the Way	Consumer Transformation	System Transformation	Steady Progression
E2DC	Eastern subsea HVDC link from Torness to Hawthorn Pit	2027	2027	2027	2027	2027
E4D3	Eastern Scotland to England link: Peterhead to Drax offshore HVDC	2029	2029	2029	2029	2029
E4L5	Eastern Scotland to England 3rd link: Peterhead to the South Humber offshore HVDC	2031	2031	2031	2031	2031
TGDC	Eastern subsea HVDC link from South East Scotland to South Humber area	2031	2031	2031	2031	2031

Chapter 6 - Interconnector Analysis

Page 87

Greater security of supply

Both markets can access more generation to secure their energy needs.

Increased competition

Giving more consumers access to cheaper generation leads to increased competition, allowing some participants in both markets to benefit financially. These benefits are measured as social economic welfare (SEW).

Greater access to renewable energy

Increased access to intermittent renewable generation, displacing domestic non-renewable generation.

Page 88

Consumer welfare

Increased consumer welfare due to reduced prices in the higher priced market, as suppliers have increased access to cheap renewable generation.

Reduced consumer welfare due to increased prices in the cheaper market, as access to cheaper generation is shared with more consumers.

Producer welfare

Increased producer welfare due to increased revenue for generators in the lower priced market, as they can now access more customers.

Reduced producer welfare due to reduced revenue for generators in the higher priced market, as they are now competing against cheaper overseas generation.

Interconnector welfare

Revenue for interconnector business: income generated from selling capacity across the interconnector.

Page 91

1 - Set base level interconnection

The base level of interconnection is the total capacity GB has with each of the seven studied markets at the start of the iteration. This year, the original level of *FES* interconnection within each scenario formed the baseline.

2 - Create study cases

To test the effect of additional capacity, 1 GW of interconnection was added in each of the European markets (i.e. to each of the seven European connecting countries) to the base level of interconnection.

For each country's additional interconnector, we looked at a number of zones and reinforcement combinations. We studied 30 cases, with different combinations of country, GB connection zone and reinforcement. In cases where a reinforcement upgrade is selected, an additional 1 GW of capability is added to the relevant boundary.

The 30 study cases are shown in Figure 6.3. Additional interconnection is modelled to connect in 2028, 2030 and 2033, to understand the effects of varying commissioning dates on SEW and attributable constraint costs.

3 - Stimulate European markets for all four FES

We ran all 30 study cases for each 2020 *FES* for all European countries in our BID3 economic despatch optimisation tool then calculated SEW and constraint costs.

The tool can simulate all European power markets simultaneously from the bottom up, i.e. it can model individual power stations, and balances supply and demand on an hourly basis.

First, a dispatch, or unconstrained run, is undertaken, so that supply meets demand at each point in time, assuming the transmission network is capable of sending power wherever it is needed, i.e. unconstrained.

Second, a re-dispatch, or constrained run models constraints on the network, where generation is restricted in some areas of the country due to network capability, so generation is increased elsewhere to balance supply and demand. This is performed by the SO at minimum cost, and BID3 approximates this activity in the re-dispatch run.

4 - Calculate net benefit of each option

We used the formula PV = SEW – CAPEX – Constraint Costs for each option of country, GB connection zone, reinforcement and connecting year for each scenario, where:

PV = result in present value terms, i.e. as costs are incurred across a range of years, discounting is employed to standardise each cost in Present Value;

SEW = social economic welfare;

CAPEX = capital costs for interconnector cable, converter station and network reinforcement, if included within the relevant option;

Constraint costs = the costs incurred in ensuring all boundary constraints are met.

5 - Identify optimal interconnector solution for each FES

For each *FES* we identified which option has the highest PV across three time periods (interconnectors commissioning in 2028, 2030 and 2033).

6 - Update base level of interconnection in each FES

We add the optimal solution to the base level of interconnection for each *FES* and repeated steps 3 to 6.

The 30 study cases are shown in Table 6.2. Additional interconnection is modelled to connect in 2028, 2030 and 2033, to include the effects of varying commissioning dates on SEW and constraint costs. We have revised this year's study cases to provide a wider range of country, GB zone and reinforcement combinations.

The process for each *FES* finishes when it is deemed to have converged, that is when 'none' (the base case) is the option with the highest present value. Once this result is achieved, the incremental capacity will be reduced to 500 MW to analyse whether there is any benefit.

Index of links

Executive summary

Page 8

Offshore Coordination Project (OCP)

https://www.nationalgrideso.com/future-energy/projects/ offshore-coordination-project

Page 9

Youtube

https://www.youtube.com/channel/ UCh7q68ZFu8W2zaSUdAHNs7Q

LinkedIn

https://www.linkedin.com/company/nationalgrideso

Twitter

https://twitter.com/ng_eso?ref_

src=twsrc%5Egoogle%7Ctwcamp%5Eserp%7Ctwgr%5Eauthor

Chapter 1 - Introduction

Page 12

FES July 2020

https://www.nationalgrideso.com/future-energy/future-energy-scenarios/fes-2020-documents

ETYS November 2020

https://www.nationalgrideso.com/research-publications/etys-2020

NOA January 2021

https://www.nationalgrideso.com/noa-2020

Page 14

NOA Interested Persons' process

https://www.nationalgrideso.com/document/174481/download

The NOA Pathfinder projects

https://www.nationalgrideso.com/pathfinders

Least Worst Weighted Regret (LWWR)

https://www.nationalgrideso.com/noa-methodology

Chapter 2 - Methodology

Page 16

NOA methodology

https://www.nationalgrideso.com/noa-methodology

NOA methodology report

https://www.nationalgrideso.com/document/174231/download

NOA process video

https://www.youtube.com/watch?v=xYmj4TPKMZs&list=PLj-Qml 1W1RfeoJts1TK5Ye7L554MXu5re&index=2

Future of the NOA process video

https://www.youtube.com/watch?v=go7fhi7Cek0&list=PLj-Qml1W1RfeoJts1TK5Ye7L554MXu5re&index=3

Page 18

NOA methodology report

https://www.nationalgrideso.com/document/174231/download

Chapter 3 - Proposed options

Page 20

ETYS report

https://www.nationalgrideso.com/research-publications/etys-2020

NOA methodology report

https://www.nationalgrideso.com/document/174231/download

Licence condition C27

https://www.ofgem.gov.uk/system/files/docs/2018/01/c27_consultation.pdf

Page 25

The NOA Pathfinder projects

https://www.nationalgrideso.com/pathfinders

Final phase 1 report

https://www.nationalgrideso.com/future-energy/projects/ offshore-coordination-project#benefits

Chapter 4 - Investment recommendations

Page 31

Early competition plan website

https://www.nationalgrideso.com/future-energy/projects/early-competition-plan

Page 42

Ofgem website

https://www.ofgem.gov.uk/electricity/transmission-networks/

Index of links (continued)

Chapter 5 - Offshore Wider Works

Page 75

Offshore Coordination Project (OCP)

https://www.nationalgrideso.com/future-energy/projects/ offshore-coordination-project

Offshore Transmission Network Review

http://www.gov.uk/government/groups/offshore-transmission-network-review

Page 76

NOA methodology report

https://www.nationalgrideso.com/document/174231/download

Page 82

NOA webpage

https://www.nationalgrideso.com/research-publications/network-options-assessment-noa

Chapter 6 - Interconnector analysis

Page 90

NOA methodology report

https://www.nationalgrideso.com/document/174231/download

Page 108

Feedback email

noa@nationalgrideso.com

Chapter 7 - Stakeholder engagement

Page 110

NOA website

https://www.nationalgrideso.com/noa-2020

Page 112

The NOA pathfinder projects

https://www.nationalgrideso.com/pathfinders

Email

box.networkdevelopment.roadmap@40nationalgrideso.com

Mailing list

https://subscribers.nationalgrid.co.uk/h/d/7E1C22C6A81C87FE

Page 113

Feedback email

noa@nationalgrideso.com

NOA survey

https://nationalgrideso.fra1.qualtrics.com/jfe/form/

SV_3gUWhnetl6bN8oK

Twitter

https://twitter.com/ng_eso

LinkedIn

https://www.linkedin.com/company/nationalgrideso

Youtube

https://www.youtube.com/channel/

UCh7g68ZFu8W2zaSUdAHNs7Q

The information contained within this Network Options Assessment Report document ('the Document') is published by National Grid Electricity System Operator Limited ('NGESO') without charge and in accordance with Standard Condition C27 ('C27') of the NGESO transmission licence.

Whilst the information within the Document has been prepared and published in accordance with the requirements of C27, no warranty can be or is made as to the accuracy and completeness of the information contained within the Document and parties using information within the report should make their own enquiries as to its accuracy and suitability for the purpose for which

they use it. Neither NGESO nor the other companies within the National Grid group (nor the directors or the employees of any such company) shall be under any liability for any error or misstatement or opinion on which the recipient of the Document relies or seeks to rely (other than fraudulent misstatement or fraudulent misrepresentation) and does not accept any responsibility for any use which is made of the information or Document or (to the extent permitted by law) for any damages or losses incurred. Copyright National Grid 2021, all rights reserved.

No part of this Document may be reproduced in any material form (including photocopying and restoring in any medium or electronic means and whether or not transiently or incidentally) without the written permission of National Grid except in accordance with the provisions of the Copyright, Designs and Patents Act 1988.

