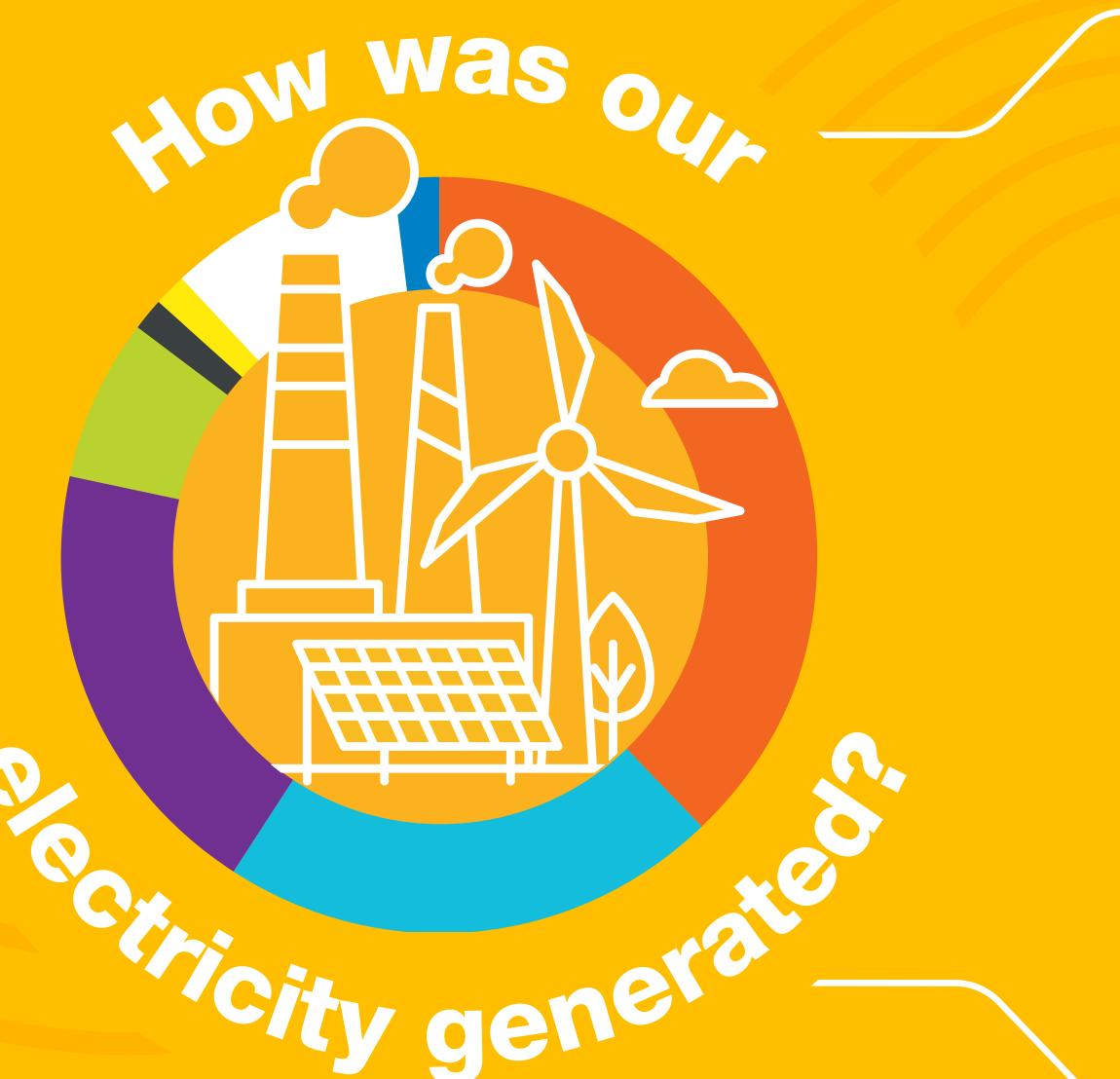
Britain's Electricity Explained: November 2020

nationalgridESO



- Gas 38.01%
- Wind 21.31%
- Nuclear 19.23%
- Biomass 6.85%
- Coal 1.52%
- Solar 1.33%
- Imports 10.04%
- Hydro 1.7%

Zero carbon

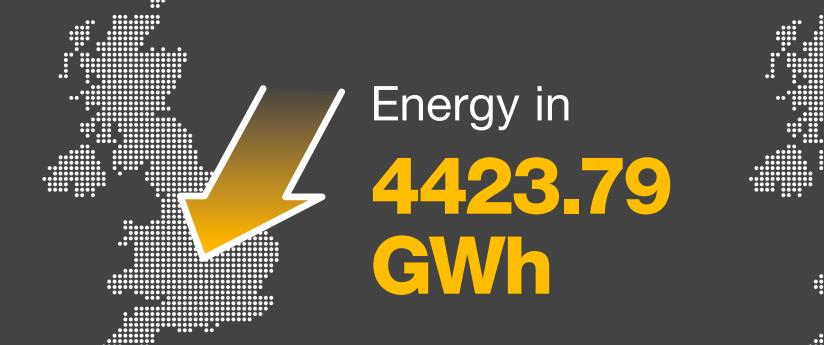


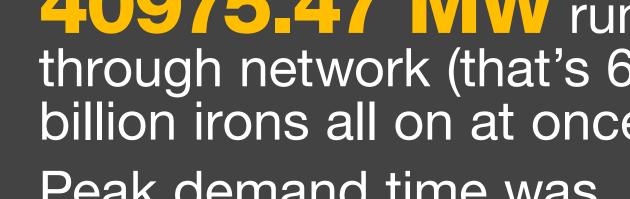
44% of electricity came from zero carbon sources 78.21% peak zero carbon share

Greenest time of the month 3am on 12th November

Imports & exports

Demand





Peak demand time was 5.30pm on 23rd November

To view download Or visit

iew our data in real-time, please nload the ESO app for Apple or Android.

risit carbonintensity.org.uk

Carbon intensity

Coal



1.52% use this month

This time 5 years ago coal usage was 3.2%