Report to the Authority

Grid Code and Distribution Code

Information on Embedded Small Power Stations (GC0042)

This proposal seeks to modify the Grid Code and the Distribution Code to expand Network Operators' (DNOs') Week 24 data submissions to include information on Embedded Small Power Stations of Registered Capacity of 1MW or more. The proposal also includes provisions for the DNOs to collect the required information.

The purpose of this document is to assist the Authority in its decision of whether to implement the proposed Grid Code and Distribution Code Modification.

Published on: 03 July 2014

Recommendation:

To implement the proposals as detailed to expand Network Operators' (DNOs') Week 24 data submissions to include information on Embedded Small Power Stations of registered capacity of 1MW or more as this will facilitate the effective and efficient development and operation of the National Electricity Transmission System and will ensure that the relevant requirements of the European Commission's regulation on the submission and publication of data in electricity markets (543/2013) can be met.

High Impact:

None identified

Medium Impact:

Distribution Network Operators

Low Impact:

Distributed Generators

Contents

1	Executive Summary	
	•	
2	Why Change?	5
3	Solution	8
4	Summary of Workgroup Discussions	10
5	Impact & Assessment	20
6	Consultation Responses	23
7	Annex 1 - Proposed Legal Text	25
8	Annex 2 - Terms of Reference	43
9	Annex 3 - Consultation Responses and Licensee Replies	45
Αb	out this document	

This document is the Report to the Authority for GC0042 which contains the responses to the Industry Consultation and the National Grid and the Distribution Network Licensees' recommendations. The purpose of this document is to assist the Authority in their decision of whether to implement the GC0042 proposed changes.

The proposed revisions to the Grid Code and Distribution Code require approval by the Authority and will, if approved, come into force on such date (or dates) at which Authorised Electricity Operators will be notified by National Grid and the Distribution Network Licensees, in accordance with the Authority's approval.

Contact: Rob Wilson

robert.wilson2@nationalgrid.com

01926 653398

Proposer: Graham Stein, National Grid Electricity Transmission plc

Graham.Stein@nationalgrid.com

07785 950722

Document Control

Version	Date	Change Reference			
1.0	03 July 2014	National Grid	Report to the Authority		

1 Executive Summary

- 1.1 The increasing contribution of distributed generation to the electricity supply system in Great Britain is having a noticeable impact on the planning and operation of the transmission networks.
- 1.2 It is not possible for National Grid to determine accurately the contribution of embedded generation in supplying demand in both planning and operational timescales with the information available to National Grid currently on embedded generation.
- 1.3 Following a Grid Code Review Panel paper submitted in January 2012, the GCRP recommended that a Workgroup be set up to discuss a potential need for Network Operators to provide additional information about distributed generation connected to their networks which would enable National Grid to have a clearer view of Embedded Small Power Stations (ESPS).
- 1.4 The Workgroup discussed the need for additional information about Embedded Small Power Stations and agreed, as part of the Week 24 data submission beginning from 2015, that the following information should be provided for each Embedded Small Power Station with a registered capacity of 1MW or above:
 - A name which is referenced uniquely within each DNO licence area;
 - The fuel type or technology type;
 - The registered capacity in MW (as defined in the Distribution Code);
 - The lowest voltage level node on the most up-to-date single line diagram to which it connects or exports most of its power;
 - The geographical location, specified using latitude and longitude or grid reference coordinates, of the primary or higher voltage substation to which it is connected, whichever is applicable. This is required only for wind and photo voltaic-based ESPS:
 - The control mode (if it operates in voltage control or power factor control mode). Where it operates in voltage control mode the voltage set-point and reactive range are to be provided. Where it operates in power factor mode the target power factor is to be provided; and
 - Loss of mains protection type and relay settings for all ESPS connected during or after the Week 24 data submission beginning 2015. For ESPS connected prior to this date, the information should be provided on a reasonable endeavours basis.
- 1.5 The Workgroup recommended for the Grid Code that PC.A.3.1.4, PC.A.5.1.3 and PC.A.5.1.4 of the Planning Code and DRC 6.1.11 and Schedule 11 of the Data Registration Code should be modified in order to capture the above information.
- 1.6 The Workgroup also recommended that changes should be made to the Distribution Code in order to ensure that all the required information is available to DNOs. The Grid Code and Distribution Code Review Panels recommended that the required Distribution Code changes should be progressed alongside Grid Code changes in a single consultation document. Changes to the Distribution Planning and Connection Code and to the Distribution Data and Registration Code were included in the consultation.

- 1.7 Finally, the Workgroup noted the development of the European Commission Regulation No 543/2013¹ (also known as the Transparency Regulation) which entered into force on 4th July 2013, which also covers the submission and publication of data in electricity markets, and the further work being carried out to specify the form of information provided to meet the requirements of this regulation.
- 1.8 The Workgroup's recommendations were consistent with the regulation but made reference to the Regulatory Instructions and Guidance (RIGs) document in respect to fuel or technology type definitions. The proposals detailed in this report contain additional provisions relating to fuel type and technology type definitions. These are intended to minimise duplication and inconsistency between Grid Code and Distribution Code requirements and that of the European Commission's regulation.
- 1.9 It should also be noted that the Workgroup's proposals did not cover all of the Grid Code changes that might be needed to meet the requirements of the Commission's regulation as these (outage information requirements for example) were outside the scope of the Workgroup and are being progressed under Grid Code issue GC0083 European Transparency Regulation Implementation.
- 1.10 An Industry Consultation was published on 25 February 2014 for 20 business days. Five responses were received, all of which expressed support for the proposed approach.

National Grid and Distribution Network Licensees Recommendation

1.11 National Grid and the Distribution Network Licencees support the implementation of the proposals detailed in this report as they better facilitate the applicable Grid Code and Distribution Code objectives. This is achieved by providing both the information required to better forecast the demand presented to the transmission system for the purposes of operating and developing the transmission system and a number of items of information needed to fulfil the requirements of the European Commission's Transparency Regulation.

Page 4 of 65

¹ http://eurlex.europa.eu/LexUriServ/LexUriServ.do?uri=OJ:L:2013:163:0001:0012:EN:PDF

2 Why Change?

- 2.1 In the past, the relatively low volume of distributed generation did not have any substantial impact on the National Electricity Transmission System (NETS). However, due to the growth of distributed generation, its impact is becoming more noticeable in the planning and operation of the transmission network.
- 2.2 In the development of the transmission network, distributed generation is taken into account in the process of evaluating transmission system boundary capacity requirements. Depending on the location of the distributed generators and the nature of the boundary (i.e. whether it is exporting or importing), boundary flows can either increase or decrease in the presence of distributed generation. Having accurate boundary flow requirements is essential for network planners to determine the right level of network reinforcements required as well as the timing of these reinforcements.
- 2.3 For example, over £1bn is being invested in the western HVDC link to reinforce boundary B6 (the export boundary at the border between Scotland and England) by 2.2GW. The contribution of embedded generation to the B6 boundary transfer is approximately 600MW (see Figure 1 below), which is almost 30% of the link's capacity. This illustrates the material impact that embedded generation has on the need case for additional reinforcements.

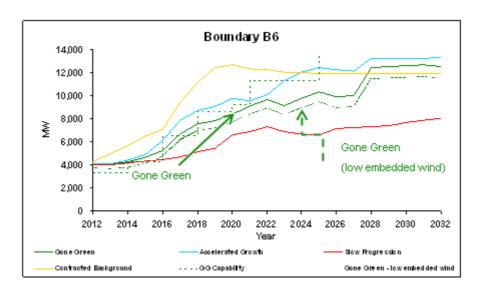


Figure 1- Impact of Embedded Generation on Required Transfers for Boundary B6

- 2.4 It is also likely that distributed generation is having an impact on the reactive demand seen from the transmission system in addition to a reduction in active demand, but not enough information is readily available to transmission companies to quantify this impact.
- 2.5 Figure 2 below shows a decline in both active and reactive demand seen from the transmission system. The reduction in reactive demand is more pronounced thereby causing the Q/P ratio to decrease year on year.
- 2.6 The day-to-day operation of the transmission network relies on accurate demand forecasts to ensure that the right amount of generation is contracted. Demand forecasting errors have gradually become more pronounced with the

errors being partly attributed to the growing contribution of embedded generation.

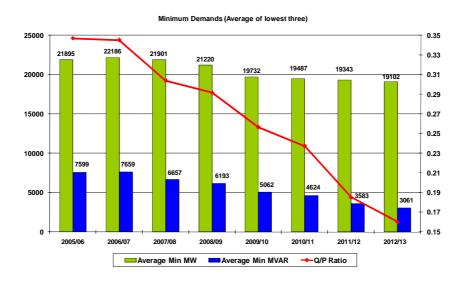


Figure 2- Trend in Active and Reactive Demand 2005 -2012

2.7 Figure 3 below shows the mean demand forecast error evaluated at 12:30pm during summer from 2007 to 2012. The positive bias depicted in the graph illustrates a growing tendency for National Grid to over-forecast demand. This may be due to the effect of demand suppression caused by distributed generation which cannot be forecast effectively with the information available currently.

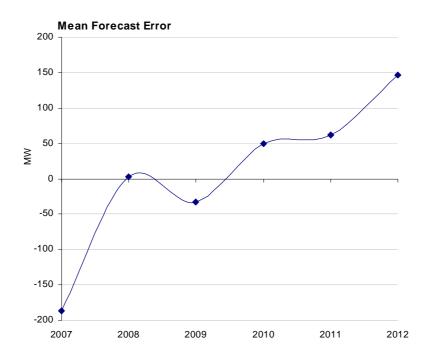


Figure 3- Mean Transmission Demand Forecast Error at Summer Peak

- 2.8 The current obligations on DNOs to provide information about Embedded Small Power Stations are stated in the Grid Code.
- 2.9 Under PC.A.3.2.1 (b), the following information is required:
 - The registered capacity of each Embedded Small Power Station in MW.
- 2.10 Under PC.A.3.1.4 (a), the following information is required:
 - Number of Small Power Stations;
 - Number of generating units or Power Park Modules within these power stations; and
 - The summated capacity of all generating units.
- 2.11 Under PC.A.4.3.2 (a), the following information is required:
 - The total contribution of Embedded Small Power Stations used to evaluate the net demand at each connection point at four specific time.
- 2.12 DRC Schedule 11 specifies the form in which the required information should be provided and asks for the following items expressed by financial year:
 - Number of Small Power Stations;
 - Number of generating units or Power Park Modules within these power stations; and
 - The summated capacity of all generating units.
- 2.13 The above information which National Grid presently receives with respect to the Embedded Small Power Stations is limited and as a result it is becoming increasingly difficult to accurately determine the influence of the embedded generators on the demand both in the planning and operational timescales.
- 2.14 The visibility of the Embedded Small Power Stations and their impact on the transmission system will be improved if further information is provided to National Grid. As a result, a Workgroup was formed to determine the additional information that would be required and to identify the most effective way for National Grid to obtain this information.

3 Solution

3.1 The Workgroup agreed that the information listed in Table 1 should be supplied to National Grid. This would be required for each Embedded Small Power Station (ESPS) with a registered capacity of 1MW or more.

	Item	Requirement
1	A reference unique to each Network Operator/ESPS	To enable National Grid to distinguish between each ESPS above 1 MW
2	Fuel type or technology type for each ESPS	To enable National Grid to apply appropriate load assumptions for different plant types. Knowing the different plant types would enable National Grid to establish the correct load factors for different weather conditions and this is essential for accurate demand forecasting.
3	The registered capacity (as defined in the Distribution Code) for each ESPS (MW)	To enable National Grid to evaluate the contribution of ESPS at different times by applying the respective scaling factors. This would also help in demand forecasting.
4	The lowest voltage node on the most up-to- date single line diagram to which each ESPS connects or exports most of its power.	To enable National Grid to model the electrical location of power in-feed from the ESPS.
5	The geographical location of each Wind and PV based ESPS, whose outputs are location dependent.	To enable National Grid to accurately forecast the output of generators (especially intermittent types) where the source of energy driving the prime mover varies with geographical location
6	The control mode of the ESPS i.e. whether it operates in voltage control or power factor control	To enable National Grid to evaluate the reactive power contribution from the ESPS at specific times.
7	Loss of Mains Protection Types and relay settings of each ESPS	To enable National Grid to use such data combined with Frequency Management tools to estimate the system risk in case of loss of infeed as a result of various rate of change of frequency levels.

Table 1 – Information Requirements for Embedded Small Power Stations

- 3.2 The Workgroup agreed that the most effective method of enabling the provision of the additional information required by National Grid was to amend the following sections of the Grid Code:
 - PC.A.3.1.4, PC.A.5.1.3 and PC.A.5.1.4 of the Planning Code; and
 - DRC.6.1.11 and Schedule 11 of the Data Registration Code.
- 3.3 The proposed legal text to this effect can be found in Annex 1 of this report. The information requirements shown in Table 1 have been applied to

- PC.A.3.1.4, making the information part of the Standard Planning Data submission. PC.A.5.1.3 and PC.A.5.1.4 are part of the section of the Grid Code covering Detailed Planning Data and have been changed to retain consistency with the new PC.A.5.1.4. The DRC amendments reflect the new information that PC.A.3.1.4 asks for.
- 3.4 The drafting also provides flexibility in production type and technology type definitions to facilitate the introduction of the new European wide reporting guidelines required to meet the European Commission's Transparency Regulation.
- 3.5 The Workgroup identified that consequential Distribution Code changes were required in order to ensure that DNO's could gather the required information with respect to voltage and reactive power control and Loss of Mains protection settings (Items 6 and 7 in Table 1). The proposed legal text to this effect, showing the required changes to the Distribution Connection and Planning Code, and the Distribution Data Registration Code, can also be found in Annex 1 of this report.

4 Summary of Workgroup Discussions

Purpose & Scope of Workgroup

- 4.1 At the January 2012 GCRP, National Grid presented paper pp12/02 which proposed that a Workgroup comprising National Grid, Network Operators and any other interested parties be developed to discuss a set of changes to the existing Planning Code (PC) and Data Registration Code (DRC). The GCRP agreed that this issue required further investigation and approved the Terms of Reference.
- 4.2 The first Workgroup meeting was held on the 04 December 2012 and met 4 times between 4 December 2012 and 19 June 2013.
- 4.3 A copy of the full Workgroup Report can be found on the National Grid website².
- 4.4 The detailed scope of the Workgroup was to:
 - Review the information currently provided by Network Operators to National Grid concerning Embedded Small Power Stations;
 - Review how this information is used to develop, plan and operate the Transmission System;
 - Identify any inconsistencies between how Small Power Stations connected to Users' networks can be accounted for in the development, planning and operation of the Transmission System compared to Medium and Large Power Stations;
 - Identify any information which is necessary and not provided;
 - Identify any information which is provided but is no longer necessary;
 - Develop recommendations to eliminate inconsistencies, omissions or unnecessary information provision where there is a material benefit in doing so; and
 - Take account of relevant international practice and the approach taken in European Code development.
- 4.5 A copy of the Terms of Reference can be found in Annex 2 of the consultation document.

Requirement for Information on Small Embedded Power Stations

4.6 Initial discussion began with National Grid explaining why more information about Embedded Small Power Stations is required. The impact of distributed generation on both planning and operation of the system within National Grid was explained.

² http://www2.nationalgrid.com/UK/Industry-information/Electricity-codes/Grid-code/Modifications/GC0042/

- 4.7 For the planning stages, demand security assessment and wider boundary flows were addressed.
- 4.8 For demand security purposes, it was highlighted that the contribution of embedded generation to demand needed to be assessed using reasonable planning assumptions such that super-grid transformers are adequately sized to meet the demand in the event that the contribution from embedded generation is substantially reduced.
- 4.9 For wider boundary flows, it was shown that for certain boundaries, embedded generation can lead to increased power flows. This can potentially have an impact on the amount and timing of network reinforcements. It is therefore essential for National Grid to have better information about the embedded generation connected to the network.
- 4.10 For the purposes of system operations, it was stated that demand forecasting was becoming increasingly difficult to manage due to the uncertainty of the contribution from embedded generators. The current information received by National Grid does not have enough granularity to enable appropriately accurate estimations to be made.

List of Requirements

- 4.11 This section presents the list of items that were discussed in the Workgroup.
- 4.12 National Grid expressed a need for the following information to be provided depending on the size of each ESPS:
 - For ESPS above 1MW:
 - Unique reference for each ESPS;
 - Fuel type for each ESPS;
 - The registered capacity for each ESPS;
 - The existing node on the single line diagram to which each ESPS connects;
 - The geographical location of each ESPS;
 - The Short Circuit Contribution for 3-phase faults (with a reasonable attenuation factor applied to account for the impedance between the ESPS and the node on the single line diagram);
 - The mode of operation that each ESPS can operate in. (e.g. Voltage control, Power Factor control;) and
 - Loss of mains protection type and relay settings;
 - For ESPS below 1MW:
 - An equivalent power station per node on the single line diagram to represent an aggregation of all wind generation;
 - An equivalent power station per node on the single line diagram to represent an aggregation of all photovoltaic generation;

- An equivalent power station per node on the single line diagram to represent an aggregation of all other SEPS;
- The geographical location of each node on the single line diagram where weather related intermittent power stations (below 1MW individual capacity) have been identified; and
- Loss of Mains Protection type and relay settings;
- Other Requirements:
 - Pure demand which is the demand that the system would see by node if there were no contribution from embedded generation.

Unique reference for each ESPS

- 4.13 The requirement for a unique identifier for each ESPS above 1 MW was discussed with the DNOs representatives as a concern was raised that simply asking for a site name could lead to ambiguous information being provided. It was explained that this information would enable National Grid to distinguish between each ESPS. It was added that having a unique identifier enables units to be easily recognised and directed to if there are queries relating to particular units in the future.
- 4.14 It was suggested that the Meter Point Administration Number (MPAN) can be provided along with the site name to provide a unique identifier for the ESPS but this proposition was declined on the grounds that that there could be commercial issues with publishing MPANs. The Workgroup agreed to recommend a reference unique to each DNO licence area. This which would become further distinct when combined with the additional information provided (i.e. fuel type, registered capacity etc.)

Fuel or Technology type of each ESPS

- 4.15 The requirement for the fuel type of each ESPS was also discussed as this would enable National Grid to forecast the output of intermittent generation (e.g. wind and PV generators) which is dependent on location and weather conditions. It was highlighted that about 3.5 GW of weather related embedded generation (2GW of wind and 1.5GW of PV) is introducing errors in the demand forecasts, being currently not visible to National Grid. It was therefore explained that this information would enable network operators to forecast demand to a better accuracy thereby reducing the demand forecasting errors currently obtained.
- 4.16 National Grid highlighted that for planning studies specific scaling factors for different plants types are used, and as a result having information about the fuel types would be very useful.
- 4.17 The list of fuel type-definitions was discussed by the Workgroup and it was agreed that the types defined in the Regulatory Instructions and Guidance (RIGs) document (Ref: 83/07 version 2 published in April 2007) should be adopted as best practice. It was noted that the RIGs refers to the term 'technology types' instead of 'fuel types'. Both terms are interchangeable for the purposes of this consultation.

Registered Capacity of each ESPS (MW and MVar)

- 4.18 The requirement for the registered capacity (MW and MVar) of each ESPS was discussed within the Workgroup on the basis that it would help National Grid to forecast the contribution of ESPS to active and reactive demand under different scenarios. DNO representatives were reasonably happy to provide the MW capacity but not the MVar capacity claiming that in general ESPS are assumed to operate at unity power factor although they typically have a capability of between 0.95 Power Factor lead and 0.95 Power Factor lag.
- 4.19 It was agreed within the Workgroup that only the MW capacity would be provided by the DNOs and that National Grid would assume that ESPS operate at unity power factor unless informed otherwise by the DNOs. It was agreed that DNOs would inform National Grid if certain plants were specifically instructed to contribute to reactive power and provide voltage support.

Connection Node on the single line diagram

- 4.20 The requirement for the connection node on the single line diagram where each ESPS connects was articulated by National Grid as being an essential piece of information that would allow locational demand to be evaluated more accurately.
- 4.21 It was agreed following the discussions that the connection point information would be provided at the lowest voltage level node, on the most up-to-date single line diagram, through which the ESPS would be expected to export the majority of its energy.

The geographical location of each ESPS

- 4.22 The requirement for the geographical location of each ESPS was discussed within the Workgroup where it was stated that the information is required to enable National Grid to accurately forecast the output of the ESPS based on a location specific weather condition. It was agreed this requirement would be only applicable to Wind and PV based ESPS as the outputs of other types of ESPS are independent of location.
- 4.23 National Grid also confirmed that only one geographical location would be required for each ESPS even if they comprised of a number of dispersed generators as this would be adequate for forecasting purposes.
- 4.24 For convenience, National Grid agreed to receive the location of the primary substation or higher voltage substation (whichever applies) as the DNOs already have this information directly available.
- 4.25 It was agreed within the Workgroup that the location of the primary substation (or higher voltage substation) would be specified using either geographical coordinates consisting of latitudes and longitudes or grid reference coordinates.

The Short Circuit Contribution of each ESPS

4.26 This topic was addressed within the Workgroup where National Grid requested that the fault in-feeds for three phase faults were to be supplied at the relevant nodes on the single line diagram (or Bulk Supply Points – BSPs). DNOs were also requested to provide impedances between the nodes on the single line

- diagram for meshed networks so that the fault current contribution of some ESPS could be evaluated at different BSPs.
- 4.27 DNO representatives explained that short circuit in-feed data is provided to National Grid for each node shown on the single line diagram via schedule 5 of the Week 24 submissions. However, this assumes that all ESPS are connected and can therefore contribute to the fault current.
- 4.28 To strengthen the need for this information, National Grid stated that the running arrangements of certain substations had to be changed (i.e. split) due to the fault in-feed from the distribution networks. In operational timescales, some ESPS would not be connected, thereby reducing the overall fault in-feed. The running arrangement initially implemented because of a high fault level condition might no longer be optimal in operational timescales.
- 4.29 The Workgroup discussed how fault contributions from ESPS could be evaluated accurately in operational timescales by using the real time availability of the ESPS, the short circuit models of each individual unit and appropriate network models. Since the provision of all this information would be time consuming and out of the scope of the Workgroup, the requirement for the short circuit contributions was put aside by National Grid. It was agreed that if additional short circuit information relating to specific sites was required by National Grid under reasonable grounds, DNOs could then consider the request.

The voltage or power factor control of each ESPS

- 4.30 Reactive power contribution from ESPS was then discussed and National Grid explained that understanding the behaviour of ESPS with regards to reactive power could potentially help in better managing the voltage on the transmission system.
- 4.31 DNO representatives expressed concern that the information was not readily available and requested that the benefits be quantified before any resource or time was spent in obtaining the additional information. The DNOs explained that the ESPS mostly operate at unity power factor and therefore do not provide any reactive power support to the network.
- 4.32 It was agreed that the control mode (Voltage control or Power Factor control) of each ESPS would be provided to National Grid. Where the ESPS operated in Voltage control mode, the voltage set-point and the reactive range would be provided and where the ESPS operated in Power Factor control, the target power factor would be provided.

Loss of Mains protection types and settings

4.33 It was also highlighted that it would be highly beneficial to receive information about the Loss of Mains Protection types and relay settings as this would allow National Grid to estimate the amount of generation that could potentially trip following a large in-feed loss.

- 4.34 The group noted there was another Workgroup addressing the issue of RoCoF settings³ and that there was a risk of duplicating work. National Grid explained that the Workgroup would only provide or seek to define RoCoF (Rate of Change of Frequency) information on a one-off basis whilst the current Workgroup was seeking this information on an on-going basis.
- 4.35 It was concluded that DNOs should provide the Loss of Mains protection types and their relay settings for all ESPS connected during and after the Week 24 submission beginning 2015. For all ESPS connected prior to this date, the information should be provided on a reasonable endeavours basis. The group noted that there will be a need to review the Distribution Code to ensure that this information can be collected.

Requirements for ESPS below 1MW

- 4.36 A request was made by National Grid for DNOs to provide the following information about Embedded Small Power Stations with registered capacity below 1MW in order to increase the visibility of these small units:
 - An equivalent power station per node on the single line diagram to represent an aggregation of all wind generation;
 - An equivalent power station per node on the single line diagram to represent an aggregation of all photovoltaic (PV) generation;
 - An equivalent power station per node on the single line diagram to represent an aggregation of all other types of ESPS;
 - The geographical location of each node on the single line diagram where weather related intermittent power station (below 1MW individual capacity) have been identified; and
 - Loss of Mains protection types and relay settings.
- 4.37 It was stated that DNOs were likely to have information for ESPS connected under the Engineering Recommendation (ER) G59 which covers generating units with a rating of above 16A per phase, equivalent to about 3.7 kW for single phase connections and 11.1 kW for 3 phase connections. However most PV-based ESPS, for which National Grid is seeking data, would be connected outside the scope of ER G59 and very often these generators do not inform DNOs about their connections. DNOs would therefore not have the required information for these units. It was also suggested that Feed-in-Tariff registers could be used to get a view of the ESPS below 1MW but the idea proved to be too complicated and was therefore dismissed.
- 4.38 It was recognised by National Grid that obtaining information about ESPS with registered capacities above 1MW was already a good step forward and that it might be too burdensome on the DNOs if more information was to be requested at this stage. There was a general consensus amongst the DNOs that the process should be staged and that it would be better to address the ESPS below 1MW in the future.

³ <u>http://www2.nationalgrid.com/UK/Industry-information/Electricity-codes/Grid-code/Modifications/GC0035/</u>

4.39 The Workgroup agreed not to progress proposals for information about ESPS below 1MW for the time being. It was recommended that National Grid should engage further with the DNOs in the future to ensure that an appropriate quality and quantity information can be obtained for the ESPS below 1MW.

Form of Demand Data

- 4.40 A request for demand data to be submitted in its pure form i.e. irrespective of the contribution from distributed generators, was articulated by National Grid on the grounds that it would facilitate net demand forecasting. It was stated that knowing the pure demand along with registered capacity and fuel types of ESPS, would make the estimation of the net demand easier and more accurate.
- 4.41 To justify the requirement for pure demand further it was explained that the meshed nature of some DNO networks implied that having knowledge of the exact location and magnitude of demand independently from knowledge of the exact location and magnitude of ESPS will enable significantly more accurate network models to be developed for security analysis purposes.
- 4.42 The common view expressed by the DNOs to this effect was that National Grid was already provided, as part of the Week 24 submissions, with the net demand and the summated contribution from embedded generation at the GSPs. Therefore to obtain the pure demand, the net demand and the sum of the output from ESPS would need to be added.
- 4.43 It was highlighted by National Grid that the generation data submitted through the Week 24 route did not take into account all the ESPS and therefore the above methodology for calculating the pure demand would not be adequate. It was confirmed by the DNOs that the generation data submitted contained all the half-hourly metered ESPS. However below a certain threshold (30kW mentioned), data is not available on a half-hourly basis.
- 4.44 Since the Workgroup had concluded it was not appropriate to require DNOs to submit any information relating to ESPS below 1MW, the group decided not to pursue the concept of pure demand further. In addition, it was stated that the issue of "pure demand" would likely be a more relevant subject for discussion at other working groups such as that reviewing Engineering Recommendation P2/6, where the implications of understanding the security contribution from ESPS may be more pertinent.

Active Network Management

4.45 Active Network Management was also discussed and it was confirmed by the DNOs that National Grid would be informed, via the statement of works process, if any restriction was imposed on the power output from ESPS. This could happen for example if overloads occurred on National Grid's assets in the case of an exporting Grid Supply Point or where a limit in export impacts on the management of the wider transmission system.

Alignment to European Codes

4.46 The Workgroup agreed that the information requested from the DNOs about the ESPS should be aligned to European legislation and that any definitions of terms used within the Grid Code with respect to the information requested from

- ESPS be aligned with the definitions of terms used in the European Codes as well as the GB Distribution Code.
- 4.47 The Workgroup discussed the implications of the European Commission's Regulation on transparency and provision of information in electricity markets.

 The group noted that the information that TSOs (which includes National Grid) and market participants were likely to be entitled to receive (and TSOs could be obliged to publish) under the Regulation with respect to ESPS was consistent with the dataset under discussion. The new regulation stipulated that static data for generation of 1MW and above (e.g. capacity) should be made available to all.

Data Submission and Implementation date

- 4.48 The proposed time scale of the data submission was confirmed to be together with the Week 24 Data submission. It was recognised that more information will need to be provided in the yearly submission but this would not substantially change from year to year given that the static data on each ESPS would rarely change. This would therefore reduce the on-going effort to maintain the data for subsequent years.
- 4.49 The implementation date for the changes to become effective was discussed. National Grid suggested the 2014 Week 24 data submission as a possible target date. However, considering the amount of data processing that DNOs would have to carry out as well as the time required for amending parts of the Distribution Code, the implementation date was postponed to the 2015 Week 24 data submission, which was considered more achievable.
- 4.50 The Workgroup noted there may be a need to gather some of the proposed data items prior to the implementation date of 2015 to satisfy the European Transparency Regulation. This could be enacted via a staged implementation in the Grid Code or a separate information request. The Workgroup favoured implementing a single process change for 2015.

Workgroup Recommendations

- 4.51 The Workgroup recommended that changes to the Grid Code be progressed to Industry Consultation. The objective of these changes is to improve clarity with regards to the contribution of Embedded Small Power Stations (ESPS) to demand.
- 4.52 The Workgroup agreed that the additional information to be provided to National Grid would only apply to Embedded Small Power Stations with a registered capacity of 1MW or more at this stage.
- 4.53 The Workgroup recommended that the following additional information be provided for each ESPS with registered capacity of 1 MW and above:
 - A reference unique to each DNO licence area;
 - The fuel type or technology type, as per the definitions laid out in the Regulatory Instructions and Guidance Document (RIGs), Ref: 83/07, version 2 published in April 2007;

⁴ A copy of Commission Regulation No 543/2013 can be found here: http://eur-lex.europa.eu/LexUriServ/LexUriServ.do?uri=OJ:L:2013:163:0001:0012:EN:PDF

- The registered capacity in MW (as defined in the Distribution Code);
- The lowest voltage level node on most up-to-date single line diagram to which it connects or exports most of its power;
- The geographical location specified using latitude and longitude or grid reference coordinates of the primary or higher voltage substation, whichever is applicable. This is required only for wind and photo voltaicbased ESPS;
- The control mode (if it operates in voltage control or power factor control mode). Where it operates in voltage control mode the voltage set-point and reactive range to be provided. Where it operates in power factor mode the target power factor to be provided; and
- Loss of mains protection type and relay settings for all ESPS connected during or after the Calendar Week 24 data submission beginning 2015.
 For ESPS connected prior to this date, the information should be provided on a reasonable endeavour basis.
- 4.54 The Workgroup recommended that PC.A.3.1.4, PC.A.5.1.3 and PC.A.5.1.4 of the Planning Code and DRC 6.1.11 and Schedule 11 of the Data Registration Code be modified in order to capture the above information.
- 4.55 The implementation date for the provision of additional information about the ESPS was agreed to be the in line with the Week 24 data submission starting 2015.
- 4.56 The Distribution Code would need to be reviewed to ensure DNOs could capture any additional information that they may not currently capture relating to the ESPS (e.g. Loss of Mains protection type and relay settings).
- 4.57 A copy of the full Workgroup Report can be found on the National Grid website at:

http://www2.nationalgrid.com/UK/Industry-information/Electricity-codes/Grid-code/Modifications/GC0042/

Further development to the Workgroup's Recommendations

- 4.58 The Grid Code Review Panel and Distribution Code Review Panel asked for the Workgroup's recommendations to be taken forward in a single consultation covering the necessary Grid Code and Distribution Code changes.
- 4.59 The Workgroup's recommendations were consistent with the regulation but made reference to the Regulatory Instructions and Guidance (RIGs) document in respect to fuel or technology type definitions. The proposals detailed in this report contain additional provisions relating to fuel type and technology type definitions. These are intended to minimise duplication and inconsistency between Grid Code and Distribution Code requirements and those in the European Commission's Transparency Regulation.
- 4.60 To achieve this, the legal text presented in the consultation provided for data to be submitted with respect to existing generators using either:
 - The RiGs list of fuel or technology type; or

- The production type list contained in the Manual of Procedures for the ENTSO-E Central Information Transparency Platform⁵.
- 4.61 For generators connected after June 2014, use of ENTSO-E's definitions is stipulated.
- 4.62 It should also be noted that the Workgroup's proposals did not cover all of the Grid Code changes that might be needed to meet the requirements of the Commission's regulations as these (outage information requirements for example) were outside the scope of the Workgroup but have being progressed under Grid Code issue GC0083.

https://www.entsoe.eu/fileadmin/user_upload/_library/resources/Transparency/ENTSO-E%20Manual%20of%20Procedures%20V2R0-2014-05-01.pdf

⁵ The latest version is available here:

5 Impact & Assessment

Impact on the Grid Code and Distribution Code

- 5.1 This proposal requires amendments to the following parts of the Grid Code:
 - PC.A.3.1.4, PC.A.5.1.3 and PC.A.5.1.4; and
 - DRC 6.1.11 and Schedule 11 of the Data Registration Code (DRC).
- 5.2 This proposal requires amendments to the following parts of the Distribution Code:
 - DPC7.4.2.1 and DPC7.4.2.2; and
 - DDRC Schedule 5a and 5b.
- 5.3 The text required to give effect to the proposal is contained in Annex 1 of this document.

Impact on National Electricity Transmission System (NETS)

5.4 The proposed changes will facilitate more efficient investment decisions in transmission system development and will facilitate more efficient transmission system operation by enabling transmission companies to account for embedded generation appropriately.

Impact on the Distribution Networks

5.5 None identified.

Impact on Grid Code Users

5.6 The proposed changes to the Grid Code will increase the work required by Network Operators (DNOs) to supply information to National Grid.

Impact on Distribution Users

5.7 There will also be an impact on existing distributed generators, who may be contacted by Network Operators should the latter currently not have the information requested by National Grid (e.g. loss of mains protection types and relay settings).

Impact on Greenhouse Gas emissions

5.8 The proposed changes will facilitate a reduction in demand forecasting errors and therefore a small reduction in the emissions associated with operating reserve.

Assessment against Grid Code Objectives

- 5.9 The proposal will better facilitate the Code objective:
 - (i) to permit the development, maintenance and operation of an efficient, coordinated and economical system for the transmission of electricity;

This proposal better facilitates this objective by providing the information required to better forecast the demand presented to the transmission system for the purposes of operating and developing the transmission system

 (ii) to facilitate competition in the generation and supply of electricity (and without limiting the foregoing, to facilitate the national electricity transmission system being made available to persons authorised to supply or generate electricity on terms which neither prevent nor restrict competition in the supply or generation of electricity);

The proposal has a neutral impact on this objective

(iii) subject to sub-paragraphs (i) and (ii), to promote the security and efficiency of the electricity generation, transmission and distribution systems in the national electricity transmission system operator area taken as a whole; and

The proposal better facilitates this objective by providing the information required to forecast the demand presented to the transmission system

(iv) to efficiently discharge the obligations imposed upon the licensee by this license and to comply with the Electricity Regulation and any relevant legally binding decisions of the European Commission and/or the Agency.

The proposal facilitates the provision of a number of items of information needed to fulfil the requirements of the European Commission's transparency regulation.

Assessment against Distribution Code Objectives

- 5.10 The proposal will better facilitate the Code objective:
 - (i) permit the development, maintenance, and operation of an efficient, co-ordinated, and economical system for the distribution of electricity

The proposal better facilitates this objective by clarifying the information provided by Embedded Small Power Stations to DNOs

(ii) facilitate competition in the generation and supply of electricity

The proposal better facilitates this objective by providing the information required to forecast the demand presented to the transmission system

(iii) efficiently discharge the obligations imposed upon distribution licensees by the distribution licences and comply with the Regulation and any relevant legally binding decision of the European Commission and/or the Agency for the Co-operation of Energy Regulators.

The proposal facilitates the provision of a number of items of information needed to fulfil the requirements of the European Commission's transparency regulation.

Implementation

5.11 The proposals should be implemented 10 business days after an Authority decision. The proposed changes would require new information to be provided in 2015 along with the 2015 Week 24 data submissions.

6 Consultation Responses

- 6.1 National Grid and the Distribution Network Licensees have consulted Authorised Electricity Operators (AEOs) on this issue. The consultation period opened on 25 February 2014 and closed on 25 March 2015. Five responses were received.
- 6.2 The below table provides an overview of the responses received. Copies of the responses have been included in Annex 3.

Ref	Company	Support?	Comments
GC0042 - CR-01	Electricity North West Limited	Yes	Proposal is most efficient method of accounting for the impact of distributed generators
GC0042 - CR-02	Northern Powergrid	Yes	Understanding the impact of DG will assist to ensure the ongoing security of supply General materiality level of 1MW or more should be applied Proposed approach is the most appropriate and efficient
GC0042 - CR-03	Scottish Power Energy Networks	Yes	 Proposal will ensure the Transmission System is planned, developed and operated in an efficient manner. Ensures a coordinated and consistent approach.
GC0042 - CR-04	RWE	Yes	Solution presented is the most appropriate Some of the Grid Code and Distribution Code drafting could be clearer
GC0042-CR-05	Energy UK	Mixed	 Appropriate that National Grid has more information on embedded generation Concerns over potential costs and whether proposal should capture demand as well as generation

6.3 National Grid and the Distribution Network Licensees would like to thank all of the respondents for their comments regarding GC0042. Some respondents raised some specific comments on the proposed changes which will be addressed here.

GC0042 - CR-01 Electricity North West

6.4 Electricity North West provided comments in support of the proposals.

GC0042 – CR-02 Northern Powergrid

6.5 Northern Powergrid provided comments in support of the proposals.

GC0042 - CR-03 Scottish Power Energy Networks

6.6 Scottish Power Energy Networks provided comments in support of the proposals.

GC0042 - CR-04 RWE

6.7 RWE provided comments in support of the proposals along with suggestions for improvement and clarification of the legal text.

- 6.8 The first suggestion was that the references to the production type and technology type in the proposed Grid Code text for PC.A.3.1.4 and Distribution Code text for DPC7.4.2.2 are inefficient and confusing to the user. RWE suggest it would be more efficient to provide a generic list of technology types and production types within the legal text for the user to select from rather than rely on third party documents that may be difficult for the User to access and may not remain publically available in perpetuity. This concern has been addressed by including a production type list in both the Grid Code and the Distribution Code text derived from the Manual of Procedures for the ENTSO-E Central Transparency Platform. There is a risk that subsequent code changes are required because of a change in production type definitions but licensees would expect the impact of a change to the Manual of Procedures to be considered fully before this was required.
- 6.9 The second suggestion was the addition of the word "first" in PC.A.3.1.4 (a) (ii), to make it clear that only generators connected in 2015 or after need to provide ENTSO-E production Type information whilst other generators need only provide information on technology type as defined in the Regulatory Instructions and Guidance (RIGs). The proposed legal text for the Distribution Code has been amended to make it clear that generators connecting in 2015 or after should provide production type data, whilst the Grid Code text has been amended such that DNO's should provide production type information, but can provide technology type information as an alternative for generators connected before 2015.
- 6.10 The third suggestion was to clarify the text in DPC7.4.2.2 on the agreement of voltage control set points which has been adopted in the proposed legal text.

GC0042 - CR-04 Energy UK

- 6.11 Energy UK suggested that whilst it was necessary for National Grid to have more information on embedded generation, National Grid should be prepared to fund the acquisition of the information, assuming that the information was required for system balancing purpose. Energy UK also raised a concern that small generators would be burdened with unnecessary additional work and cost.
- 6.12 The network licensees note that the majority of the information within the scope of the proposals in this report is already provided to DNOs and hence can be provided to National Grid with minimal impact on the generators concerned.
- 6.13 Energy UK also highlight that the proposals do not contain provisions relating to demand users which could be seen as discriminatory. Licensees note that the Workgroup did not identify a case for asking for additional information from demand users. However, licensees also note that the Transparency Regulation contains provisions relating to demand users. These provisions are likely to be delivered by the proposals developed under GC0083 and may go some way to addressing the concern raised.

7 Annex 1 - Proposed Legal Text

7.1 This section contains the proposed legal text to give effect to the proposals. The proposed new Grid Code text is in red and is based on Grid Code Issue 5 Revision 6. The proposed new Distribution Code text is in red and is based on Distribution Code Issue 21.

PART 1 – STANDARD PLANNING DATA

. . .

PC.A.3 GENERATING UNIT AND DC CONVERTER DATA

. . .

Embedded

...

- PC.A.3.1.4 (a) PC.A.4.2.4(b) and PC.A.4.3.2(a) explain that the forecast **Demand** submitted by each **Network Operator** must be net of the output of all **Small Power Stations** and **Medium Power Stations** and **Customer Generating Plant** and all installations of direct current converters which do not form a **DC Converter Station**, **Embedded** within that **Network Operator's System**. The **Network Operator** must inform **NGET** of:
 - the number of such Embedded Power Stations and such Embedded installations of direct current converters (including the number of Generating Units or Power Park Modules or DC Converters) together with their summated capacity; and
 - beginning from 2015, for each Embedded Small Power Station of registered capacity (as defined in the Distribution Code) of 1MW or more:

A reference which is unique to each **Network Operator**;

The production type selected from the list below derived from the Manual of Procedures for the ENTSO-E Central Information Transparency Platform:

- Biomass;
- Fossil brown coal/lignite;
- Fossil coal-derived gas;
- Fossil gas;
- Fossil hard coal;
- Fossil oil;
- Fossil oil shale:
- Fossil peat;
- Geothermal;
- Hydro pumped storage;
- Hydro run-of-river and poundage;
- Hydro water reservoir:
- Marine;
- Nuclear;
- Other renewable;
- Solar:
- Waste;
- Wind offshore;

- Wind onshore; or
- Other:

together with a statement as to whether the generation forms part of a CHP scheme;

In the case of an **Embedded Small Power Station** first connected to the **Users' System** before 1st January 2015, the technology type(s) used, selected from the list set out at paragraph 2.23 in Version 2 of the Regulatory Instructions and Guidance relating to the distributed generation incentive, innovation funding incentive and registered power zones, reference 83/07, published by Ofgem in April 2007, may be submitted as an alternative to the production type;

The registered capacity (as defined in the **Distribution Code**) in MW;

The lowest voltage level node that is specified on the most up-to-date **Single Line Diagram** to which it connects or where it will export most of its power;

Where it generates electricity from wind or PV, the geographical location using either latitude or longitude or grid reference coordinates of the primary or higher voltage substation to which it connects:

The control mode, i.e. if it operates in voltage control or **Power Factor** mode. Where it operates in voltage control mode, the voltage set-point and reactive range and where it operates in **Power Factor** mode, the target **Power Factor**; and

Details of the types of loss of mains **Protection** in place and their relay settings which in the case of **Embedded Small Power Stations** first connected to the **Users' System** before 1st January 2015 shall be provided on a reasonable endeavours basis.

b) On receipt of this data, the Network Operator or Generator (if the data relates to Power Stations referred to in PC.A.3.1.2) may be further required, at NGET's reasonable discretion, to provide details of Embedded Small Power Stations and Embedded Medium Power Stations and Customer Generating Plant and Embedded installations of direct current converters which do not form a DC Converter Station, both current and forecast, as specified in PC.A.3.2 to PC.A.3.4. Such requirement would arise where NGET reasonably considers that the collective effect of a number of such Embedded Power Stations and Customer Generating Plants and Embedded installations of direct current converters may have a significant system effect on the National Electricity Transmission System.

Changes to the Grid Code: Planning Code, Part 2 – Detailed Planning Data

PART 2 – DETAILED PLANNING DATA

- P C.A.5 <u>GENERATING UNIT, POWER PARK MODULE, DC CONVERTER AND</u> OTSDUW PLANT AND APPARATUS DATA
- PC.A.5.1 <u>Introduction</u>

Directly Connected

PC.A.5.1.1 Each Generator (including those undertaking OTSDUW), with existing or proposed Power Stations directly connected, or to be directly connected, to the National Electricity Transmission System, shall provide NGET with data relating to that Plant and Apparatus, both current and forecast, as specified in PC.A.5.2, PC.A.5.3, PC.A.5.4 and PC.A.5.7 as applicable. Each DC Converter Station owner, with existing or proposed DC Converter Stations (including Generators undertaking OTSDUW which includes an OTSDUW DC Converter) directly connected, or to be directly connected, to the National Electricity Transmission System, shall provide NGET with data relating to that Plant and Apparatus, both current and forecast, as specified in PC.A.5.2 and PC.A.5.4.

Embedded

- PC.A.5.1.2 Each Generator, in respect of its existing, or proposed, Embedded Large Power Stations and its Embedded Medium Power Stations subject to a Bilateral Agreement and each Network Operator in respect of Embedded Medium Power Stations not subject to a Bilateral Agreement within its System shall provide NGET with data relating to each of those Large Power Stations and Medium Power Stations, both current and forecast, as specified in PC.A.5.2, PC.A.5.3, PC.A.5.4 and PC.A.5.7 as applicable. Each DC Converter Station owner, or Network Operator in the case of an Embedded DC Converter Station not subject to a Bilateral Agreement within its System with existing or proposed DC Converter Stations shall provide NGET with data relating to each of those DC Converter Stations, both current and forecast, as specified in PC.A.5.2 and PC.A.5.4. However, no data need be supplied in relation to those Embedded Medium Power Stations or Embedded DC Converter Stations if they are connected at a voltage level below the voltage level of the Subtransmission System except in connection with an application for, or under a, CUSC Contract or unless specifically requested by NGET under PC.A.5.1.4.
 - PC.A.5.1.3 Each **Network Operator** need not submit **Planning Data** in respect of **Embedded Small Power Stations** unless required to do so under PC.A.1.2 (b), PC.A.3.1.4 or unless specifically requested under PC.A.5.1.4 below, in which case they will supply such data.
- PC.A.5.1.4 PC.A.4.2.4(b) and PC.A.4.3.2(a) explained that the forecast **Demand** submitted by each **Network Operator** must be net of the output of all **Medium Power Stations** and **Small Power Stations** and **Customer Generating Plant Embedded** within that **User's System**. In such cases (PC.A.3.1.4 also refers), the **Network Operator** must provide inform **NGET** with the information specified under PC.A.3.1.4 of the number of such **Power Stations** (including the number of **Generating Units**) together with their

summated capacity. On receipt of this data further details may be required at **NGET's** discretion as follows:

- (i) in the case of details required from the Network Operator for Embedded Medium Power Stations not subject to a Bilateral Agreement and Embedded DC Converter Stations not subject to a Bilateral Agreement and Embedded Small Power Stations and Embedded DC Converters in each case within such Network Operator's System and Customer Generating Plant; and
- (ii) in the case of details required from the **Generator** of **Embedded Large Power Stations** and **Embedded Medium Power Stations**subject to a **Bilateral Agreement**; and
- (iii) in the case of details required from the DC Converter Station owner of an Embedded DC Converter or DC Converter Station subject to a Bilateral Agreement.

both current and forecast, as specified in PC.A.5.2 and PC.A.5.3. Such requirement would arise when **NGET** reasonably considers that the collective effect of a number of such **Embedded Small Power Stations**, **Embedded Medium Power Stations**, **Embedded DC Converter Stations**, **DC Converters** and **Customer Generating Plants** may have a significant system effect on the **National Electricity Transmission System**.

Changes to the Grid Code: Data Registration Code, DRC.6 Data to be Registered

DRC.6.1.11 Schedule 11 - Connection Point Data

Comprising information relating to **Demand**, demand transfer capability, and a summary of the **Small Power Station**, **Medium Power Station** and **Customer** generation connected to the **Connection Point**

Changes to the Grid Code: Data Registration Code, Schedule 11 Connection Point Data

SCHEDULE 11 - CONNECTION POINT DATA PAGE 2 OF 3

			E	mbedde	d Gener	ation Da	ata				
Connection Point:											
DATA DESCRIPTION	Outturn	Outturn Weather Corrected	F.Yr 1	F.Yr 2	F.Yr.	F.Yr.	F.Yr. 5	F.Yr 6	F.Yr 7	F.Yr 8	DATA CAT
Small Power Station, Medium Power Station and Customer Generation Summary		Connection Power Stated:									
No. of Small Power Stations, Medium Power Stations or Customer Power Stations											PC.A.3.1.4 (a)
Number of Generating Units within these stations											PC.A.3.1.4 (a)
Summated Capacity of all these Generating Units											PC.A.3.1.4 (a)
Where the Netwo Power Station	ork Oper	ator's Syst	tem plac	es a con	straint o	n the cap	pacity of	an Emb e	edded La	arge	
Station Name											PC.A.3.2.2 (c)
Generating Unit											PC.A.3.2.2 (c)
System Constrained Capacity											PC.A.3.2.2 (c)(i)
Reactive Despatch Network Restriction											PC.A.3.2. (c)(ii)
Where the Netwo					straint o	n the cap	pacity of	an Offsh	ore		
Offshore Transmission System Name											PC.A.3.2.2 (c)
Interface Point Name											PC.A.3.2.2 (c)
Maximum Export Capacity	/										PC.A.3.2.2 (c)
Maximum Import Capacity	,										PC.A.3.2.2 (c)

	Loss of mains protection settings	PC.A.3.1.4 (a)						
missions.	Loss of mains protection type	PC.A.3.1.4 (a)						
eek 24 data sub	Control mode voltage target and reactive range or target pf (as appropriate)	PC.A.3.1.4 (a)						
ne with the We	Control	PC.A.3.1.4 (a)						
fective 2015 in li	Where it generates electricity from wind or PV, the geographical location of the primary or higher voltage substation to which it connects	PC.A.3.1.4 (a)						
For each Embedded Small Power Station of 1MW and above, the following information is required, effective 2015 in line with the Week 24 data submissions.	Lowest voltage node on the most up-to-date Single Line Diagram to which it connects or where it will export most of its power	PC.A.3.1.4 (a)						
following informa	Registered capacity in MW (as defined in the Distribution Code)	PC.A.3.1.4 (a)						
ove, the	CAP (7/N)	PC.A. 3.1.4						
of 1MW and ak	Technology Type / Production type	PC.A.3.1.4						
ower Station	Generator unit Reference	PC.A.3.1.4 (a)						
dded Small P	Connection Date (Financial Year for generator connecting after week 24 2015)							
or each Embe	Embedded Small Power Station reference unique to each Network Operator	PC.A.3.1.4 (a)						
L.	DATA DESCRIPTION	DATA CAT						

SCHEDULE 11 - CONNECTION POINT DATA PAGE 3 OF 3

NOTES:

- 1. 'F.Yr.' means 'Financial Year'. F.Yr. 1 refers to the current financial year.
- All Demand data should be net of the output (as reasonably considered appropriate by the User) of all Embedded Small Power Stations, Medium Power Stations and Customer Generating Plant. Generation and / or Auxiliary demand of Embedded Large Power Stations should not be included in the demand data submitted by the User. Users should refer to the PC for a full definition of the Demand to be included.
- 3. Peak Demand should relate to each Connection Point individually and should give the maximum demand that in the User's opinion could reasonably be imposed on the National Electricity Transmission System. Users may submit the Demand data at each node on the Single Line Diagram instead of at a Connection Point as long as the User reasonably believes such data relates to the peak (or minimum) at the Connection Point.
 - In deriving **Demand** any deduction made by the **User** (as detailed in note 2 above) to allow for **Embedded Small Power Stations**, **Medium Power Stations** and **Customer Generating Plant** is to be specifically stated as indicated on the Schedule.
- 4. **NGET** may at its discretion require details of any **Embedded Small Power Stations** or **Embedded Medium Power Stations** whose output can be expected to vary in a random manner (eg. wind power) or according to some other pattern (eg. tidal power)
- 5. Where more than 95% of the total **Demand** at a **Connection Point** is taken by synchronous motors, values of the **Power Factor** at maximum and minimum continuous excitation may be given instead. **Power Factor** data should allow for series reactive losses on the **User's System** but exclude reactive compensation network susceptance specified separately in Schedule 5.
- 6. Where a Reactive Despatch Network Restriction is in place which requires the generator to maintain a target voltage set point this should be stated as an alternative to the size of the Reactive Despatch Network Restriction.

Changes to the Distribution Code: Distribution Planning and Connection Code (DPC), Generating Plant Performance Requirements

DPC7.4.2 Control Arrangements

- The **DNO** will specify in writing if a continuously acting fast response automatic excitation control system is required to control the **Generating Set** voltage without instability over the entire operating range of the **Generating Set** or **Power Station**. This will be dependent on the size and type **Generating Set** or **Power Station** and the adjacent part of the **DNO's Distribution System** to which it is connected.
- DPC7.4.2.2 The **Generator** will notify, and keep notified, the DNO of the set points of the control scheme for voltage control or **Power Factor** control as appropriate and which have previously been agreed between the Generator and DNO. The information to be provided is detailed in **Schedules in 5a and 5b**.

Changes to the Distribution Code, Distribution Data and Registration Code (DDRC), Schedule 5a

POWER STATION DATA FOR ALL EMBEDDED POWER STATIONS EXCLUDING THE OTSO

DATA DESCRIPTION	<u>UNITS</u>	<u>DATA</u>
5a Power Station Data		<u>CATEGORY</u>
APPLICANT'S DETAILS		
Customer's Details		
Company name	Text	SPD
Company registered number	Text	SPD
Postal address	Text	SPD
Contact name	Text	SPD
Email address	Text	SPD
Telephone number	Text	SPD
Facsimile number	Text	SPD
Consultant's Details (if applicable)		
Consultant's name	Text	SPD
Postal address	Text	SPD
Contact name	Text	SPD
Email address	Text	SPD
Telephone number	Text	SPD
Facsimile number	Text	SPD
POWER STATION LOCATION AND OPERATION		
Power Station name	Text	SPD
Details of any existing Connection Agreements for this Power Station	Text	SPD
Target date for the provision of the connection / commissioning of the Power Station	Text	SPD
Postal address or site boundary plan (1/500)	Text / Plan	SPD
Connection Point (OS grid reference or description)	Text	SPD
Connection Point voltage	V	SPD
Single line diagram of any on-site existing or proposed electrical plant or, where available, Operation Diagrams	Diagram	SPD

<u>DATA DESCRIPTION</u>	<u>UNITS</u>	<u>DATA</u>
5a Power Station Data		<u>CATEGORY</u>
What security is required for the connection? (see note 1)	Text	SPD
Number of Generation Sets in Power Station	Number	SPD
Are all Generation Sets of the same design/rating? (If not complete the relevant Schedules 5b and 5c for each type)	Y/N	SPD
Will the Power Station operate in islanded mode?	Y/N	SPD
Will Generating Plant supply electricity to on-site premises?	Y/N	SPD
POWER STATION STANDBY IMPORT REQUIREMENTS (see note 2)		
Maximum Active Power import	MW	SPD
Maximum Reactive Power import (lagging)	MVAr	SPD
Maximum Reactive Power export (leading)	MVAr	SPD
POWER STATION TOP-UP IMPORT REQUIREMENTS (see note 3)		
Maximum Active Power import	MW	SPD
Maximum Reactive Power import (lagging)	MVAr	SPD
Maximum Reactive Power export (leading)	MVAr	SPD
POWER STATION EXPORT REQUIREMENTS (see note 4)		
Total Power Station output at Registered Capacity (net of auxiliary loads)		
Registered Capacity (maximum Active Power export)	MW	SPD
Maximum Reactive Power export (lagging)	MVAr	SPD
Maximum Reactive Power import (leading)	MVAr	SPD
Total Power Station output at Minimum Generation (net of auxiliary loads)		
Minimum Generation (minimum Active Power export)	MW	DPD
Maximum Reactive Power export (lagging)	MVAr	DPD
Maximum Reactive Power import (leading)	MVAr	DPD
Power Station performance chart (net, at Connection Point, as per DPC7 Figure 1)	Figure	DPD
POWER STATION MAXIMUM FAULT CURRENT CONTRIBUTION (see note 5)		
Peak asymmetrical short circuit current at 10ms (i _p) for a 3φ short circuit fault at the Connection Point	kA	SPD

DATA DESCRIPTION 5a Power Station Data	<u>UNITS</u>	<u>DATA</u> <u>CATEGORY</u>
RMS value of the initial symmetrical short circuit current (I_k ") for a 3ϕ short circuit fault at the Connection Point	kA	SPD
RMS value of the symmetrical short circuit current at 100ms ($I_{k(100)}$) for a 3ϕ short circuit fault at the Connection Point	kA	SPD
Short circuit time constant T", corresponding to the change from I_k to $I_{k(100)}$	S	DPD
Positive sequence X/R ratio at the instant of fault	-	DPD
POWER STATION INTERFACE ARRANGEMENTS (see note 6)		
Means of connection, disconnection and synchronising between DNO and User	Method statement	SPD
Site protection / co-ordination arrangements with DNO	Report	DPD
Precautions should neutral become disconnected from earth (LV only see ER G59/2-1)	Report	DPD
Site communications, control and monitoring (HV / LV)	Report	DPD

DATA DESCRIPTION 5a continued	<u>UNITS</u>	Data Category for Generators connected at LV	Data Category for Generators Connected at HV
POWER STATION G59 PROTECTION (see note 7)			
U/V Stage 1	V and s	SPD	SPD
U/V Stage 2	V and s	SPD	SPD
O/V Stage 1	V and s	SPD	SPD
O/V Stage 2	V and s	SPD	SPD
U/F Stage 1	Hz and s	SPD	SPD
U/F Stage 2	Hz and s	SPD	SPD
O/F Stage 1	Hz and s	SPD	SPD
O/F Stage 2	Hz and s	SPD	SPD
LoM (RoCoF)	Hzs ⁻¹ and s	SPD	SPD
LoM (Vector Shift)	degrees	SPD	SPD

DATA DESCRIPTION	<u>UNITS</u>	<u>Data</u>	<u>Data</u>
5a continued		Category	Category
		<u>for</u>	<u>for</u>
		Generators	Generators
		connected	Connected
		at LV	at HV
LoM (Other)		SPD	SPD

Notes:

- 1. The **DNO** will assume a single circuit connection to the **Power Station** is required unless stated otherwise. Options include:
 - a. Single circuit connection
 - b. Manually switched alternative connection
 - c. Automatic switched alternative connection
 - d. Firm connection (secure for first circuit outage)
- This section relates to operating conditions when the Power Station is importing Active Power, typically when it is not generating. The maximum Active Power import requirement and the associated maximum Reactive Power import and/or export requirements should be stated.
- 3. This section relates to operating conditions when the **Power Station** is importing **Active Power**, typically when it is generating, but is not generating sufficient power to cater for all the on-site demand. The maximum **Active Power** import requirement and the associated maximum **Reactive Power** import and/or export requirements should be stated.
- 4. This section relates to operating conditions when the **Power Station** is exporting **Active Power**. The **Active Power** export and associated maximum **Reactive Power** range should be stated for operation at **Registered Capacity** and for operation at **Minimum Generation**.
- 5. See ER G74, ETR 120 and IEC 60909 for guidance on fault current data. Additionally, fault current contribution data may be provided in the form of detailed graphs, waveforms and/or tables. This information need not be provided where detailed fault level contribution / impedance data is provided for each **Generation Set** in Schedules 5b or 5c.
- 6. The interface arrangements need to be agreed and implemented between the **User** and the **DNO** before energisation and consideration should be given to addressing the Distribution Code requirements including DGC5, DGC8, DPC6.7, DPC7.2.6, DOC5, DOC7.4, DOC8.6.3, DOC8.6.4, DOC9 and DOC10. For example DOC7 requires that up to date contact details are provided and procedures are agreed to establish an effective means of communication between the **Generator** and the **DNO**.
- 7. This information need not be provided where the G59 interface protection is provided on each individual **Generation Set**. In such cases the information should be provided in Schedule 5b.

Changes to the Distribution Code, Distribution Data and Registration Code (DDRC), Schedule 5b

DATA DESCRIPTION 5b Generation Set Data	<u>UNITS</u>	Data Category for Generators connected at LV	Data Category for Generators Connected at HV
GENERATION SET GENERAL DATA			
Number of Generation Sets to which this data applies	Value	SPD	SPD
Type of Generation Set : Synchronous Generator, Fixed Speed Induction Generator, Double Fed Induction Generator, Series Convertor Connected Generator, Other (provide details)	nduction Generator, Double Fed nerator, Series Convertor Connected		SPD
Technology Type / Production Type (see note 1)	Text	SPD	SPD
СНР	N/Y	SPD	SPD
Operating regime – intermittent or non-intermittent (see note 12)	Text	SPD	SPD
GENERATION SET OUTPUT DATA			
Rated terminal voltage (generator)	V	SPD	SPD
Rated terminal current (generator)	A	SPD	SPD
Generation Set Registered Capacity	MW	SPD	SPD
Generation Set apparent power rating (to be used as base for generator parameters)	MVA	SPD	SPD
Generation Set rated Active Power	MW	SPD	SPD
Maximum measured Active Power P ₆₀ (see note 3)	MW	DPD	DPD
Maximum measured Active Power P _{0.2} (see note 3)	MW	DPD	DPD
Minimum Generation (set connected; net of auxiliary loads)	MW	DPD	DPD
Generation Set Reactive Power capability at rated Active Power (gross, at generator terminals)			
Maximum Reactive Power export (lagging)	MVAr	DPD	SPD
Maximum Reactive Power import (leading)	MVAr	DPD	SPD
Generation Set performance chart (gross, at generator terminals, as per DPC7 Figure 1)	Figure	DPD	DPD

DATA DESCRIPTION 5b Generation Set Data	<u>UNITS</u>	Data Category for Generators connected at LV	Data Category for Generators Connected at HV
GENERATION SET MAXIMUM FAULT CURRENT CONTRIBUTION (see note 4)			
Peak asymmetrical short circuit current at $10ms\ (i_p)$ for a 3ϕ short circuit fault at the Generation Set terminals	kA	None	SPD
RMS value of the initial symmetrical short circuit current (I_k ") for a 3ϕ short circuit fault at the Generation Set terminals	kA	None	SPD
RMS value of the symmetrical short circuit current at $100 \text{ms} \ (I_{k(100)})$ for a 3ϕ short circuit fault at the Generation Set terminals	kA	SPD	SPD
Short circuit time constant T", corresponding to the change from I_k " to $I_{k(100)}$	S	None	DPD
Positive sequence X/R ratio at the instant of fault	-	None	DPD
GENERATION SET VOLTAGE CONTROL			
If operating in Power Factor control mode, allowable Power Factor range		SPD	SPD
If operating in Power Factor control mode, target Power Factor		SPD	SPD
If operating in voltage control mode, voltage set point	V	SPD	SPD
If operating in voltage control mode, reactive range		SPD	SPD
If operating in any other control mode, description of the parameters and set points	Text	SPD	SPD
GENERATION SET INSTALLED G59 PROTECTION (see note 5)			
U/V Stage 1	V and s	SPD	SPD
U/V Stage 2	V and s	SPD	SPD
O/V Stage 1	V and s	SPD	SPD
O/V Stage 2	V and s	SPD	SPD
U/F Stage 1	Hz and s	SPD	SPD
U/F Stage 2	Hz and s	SPD	SPD

DATA DESCRIPTION 5b Generation Set Data	<u>UNITS</u>	Data Category for Generators connected at LV	Data Category for Generators Connected at HV
O/F Stage 1	Hz and s	SPD	SPD
O/F Stage 2	Hz and s	SPD	SPD
LoM (RoCoF)	Hzs ⁻¹ and s	SPD	SPD
LoM (Vector Shift)	degrees	SPD	SPD
LoM (Other)		SPD	SPD

Notes:

- 1. The Technology Type should be selected from the list set out at paragraph 2.23 in Version 2 of the Regulatory Instructions and Guidance relating to the distributed generation incentive, innovation funding incentive and registered power zones, reference 83/07, published by Ofgem in April 2007. The Production Type should be quoted for all new connections on or after 1st January 2015 and selected from the list below derived from the Manual of Procedures for the ENTSO-E Central Information Transparency Platform:
 - Biomass;
 - Fossil brown coal/lignite;
 - Fossil coal-derived gas;
 - Fossil gas;
 - Fossil hard coal;
 - Fossil oil:
 - Fossil oil shale;
 - Fossil peat;
 - Geothermal;
 - Hydro pumped storage;
 - Hydro run-of-river and poundage;
 - Hydro water reservoir;
 - Marine;
 - Nuclear;
 - Other renewable;
 - Solar;
 - Waste;
 - Wind offshore:
 - Wind onshore; or
 - Other.
- 2. Intermittent and Non-intermittent Generation is defined in ER P2/6 as follows:
 - Intermittent Generation: Generation plant where the energy source for the prime mover can not be made available on demand
 - Non-intermittent Generation: Generation plant where the energy source for the prime mover can be made available on demand

- 3. For wind turbines only IEC 61400-21 (P_{60} and $P_{0.2}$)
- 4. See ER G74, ETR 120 and IEC 60909 for guidance on fault current data. Additionally, fault current contribution data may be provided in the form of detailed graphs, waveforms and/or tables. This information need not be provided where detailed fault level contribution / impedance data is provided for the site in Schedule 5a or for each Error! Reference source not found. in Schedules 5c.
- 5. This information need not be provided where the G59 interface protection is provided on a per **Power Station** basis. In such cases the information should be provided in Schedule 5a.

8 Annex 2 - Terms of Reference

pp12/26 May 2012 GCRP

GCRP Workgroup on Information on Embedded Small Power Stations and its Impact on Transmission System Demand

TERMS OF REFERENCE

Governance

- 1. This Workgroup, entitled "Information on Embedded Small Power Stations and its Impact on Transmission System Demand" is established by the Grid Code Review Panel.
- 2. The group shall formally report to the GCRP.

Membership

3. The Workgroup shall comprise a suitable and appropriate cross-section of experience and expertise from across the industry, which shall include:

Name	Role	Representing
Graham Stein	Chair	National Grid
Djaved Rostom	Technical Secretary	National Grid
Vandad Hamidi	National Grid Representative	National Grid
Brian Roberts	National Grid Representative	National Grid
Damien McCluskey	National Grid Representative	National Grid
Andrew Kensley	National Grid Representative	National Grid
Saeed Ahmed	DNO Representative	GTC
Andrew Akani	DNO Representative	Western Power
Peter Bolitho/ Paul Brennan	Generator Representative	Waters Wye
lan Fletcher	DNO Representative	Northern Powergrid
Paul Graham	Generator Representative	UK Power Reserve
Mike Kay	DNO Representative	Electricity North West
Campbell McDonald	Generator Representative	SSE Generation
Kenny Stott/ Ammad Zulfikar	DNO Representative	SSE

Meeting Administration

- 4. The frequency of Workgroup meetings shall be defined as necessary by the Workgroup chair to meet the scope and objectives of the work being undertaken at that time.
- 5. National Grid will provide technical secretary resource to the Workgroup and handle administrative arrangements such as venue, agenda and minutes.
- 6. The Workgroup will have a dedicated section under the Grid Code part of National Grid's website. This will enable information such as minutes and presentations to be available to a wider audience.

Scope

- 7. The Workgroup will:
 - Review the information currently provided by Network Operators to National Grid concerning Embedded Small Power Stations;
 - Review how this information is used to develop, plan and operate the Transmission System;
 - Identify any inconsistencies between how Small Power Stations connected to Users' networks can be accounted for in the development, planning and operation of the Transmission System compared to Medium and Large Power Stations;
 - Identify any information which is necessary and not provided;
 - Identify any information which is provided but is no longer necessary;
 - Develop recommendations to eliminate inconsistencies, omissions or unnecessary information provision where there is a material benefit in doing so.
 - Take account of relevant international practice and the approach taken in European Code development.

Deliverables

- 8. The Workgroup will provide updates and a Workgroup report to the Grid Code Review Panel which will:
 - Detail the findings of the Workgroup;
 - Draft, prioritise and recommend changes to the Grid Code, Distribution Code and associated documents in order to implement the findings of the Group; and
 - Highlight any consequential changes which are or may be required.

Timescales

- 9. It is anticipated that this Workgroup will discuss the issue and determine appropriate timescales. Once these timescales have been determined, the Workgroup will confirm with the GCRP that they are suitable.
- 10. If for any reason the Workgroup is in existence for more than one year, there is a responsibility for the Workgroup to produce a yearly update report, including but not limited to; current progress, reasons for any delays, next steps and likely conclusion dates.

9 Annex 3 - Consultation Responses and Licensee Replies

Grid Code and Distribution Code Industry Consultation Response Proforma

Information on Embedded Small Power Stations (GC0042)

Industry parties are invited to respond to this consultation expressing their views and supplying the rationale for those views, particularly in respect of any specific questions detailed below.

Please send your responses by 25 March 2014 to grid.code@nationalgrid.com

Please note that any responses received after the deadline or sent to a different email address may not receive due consideration.

Respondent:	Ian Povey
Company Name:	Electricity North West Limited

(a)	Is it necessary for Network Operators to pass additional information on distributed generation to National Grid for the purposes of planning, developing and operating the National Electricity Transmission System efficiently?	Yes.
(b)	Are there alternative ways of ensuring that the impact of distributed generation is accounted for appropriately by Transmission Licensees? If so, please explain what they are.	We believe that the proposed method of ensuring that the impact of distributed generation is accounted for appropriately by Transmission Licensees is the most appropriate at this time.
(c)	Does the proposed Grid Code drafting implement the intended changes effectively?	Yes

		Voc
(d)	Does the proposed Distribution Code drafting implement the intended changes effectively?	Yes
	Do you believe that the proposal better facilitates Grid Code objectives?	to permit the development, maintenance and operation of an efficient, coordinated and economical system for the transmission of electricity; Yes
		to facilitate competition in the generation and supply of electricity (and without limiting the foregoing, to facilitate the national electricity transmission system being made available to persons authorised to supply or generate electricity on terms which neither prevent nor restrict competition in the supply or generation of electricity);
		Yes
(e)		
		subject to sub-paragraphs (i) and (ii), to promote the security and efficiency of the electricity generation, transmission and distribution systems in the national electricity transmission system operator area taken as a whole; and
		Yes
		to efficiently discharge the obligations imposed upon the licensee by this license and to comply with the Electricity Regulation and any relevant legally binding decisions of the European Commission and/or the Agency.
		Yes

(f)	Do you believe that the proposal better facilitates Distribution Code objectives?	permit the development, maintenance, and operation of an efficient, co-ordinated, and economical system for the distribution of electricity Yes facilitate competition in the generation and supply of electricity Yes efficiently discharge the obligations imposed upon distribution licensees by the distribution licences and comply with the Regulation and any relevant legally binding decision of the European Commission and/or the Agency for the Co-operation of Energy Regulators. Yes
(g)	Do you believe that the proposed implementation approach and timescales are appropriate?	Yes

To: Ian Povey

Electricity North West Limited

Sent by e-mail on 3 July 2014

Dear lan,

Thank you for providing your response to the Grid Code and Distribution Code Industry Consultation "Information on Embedded Small Power Stations (GC0042)". We note that your response supported the approach detailed in the consultation, as did the majority of responses.

The Grid Code Review Panel and the Distribution Code Review Panel have agreed that the proposed changes can be progressed by the submission of a Report to the Authority on behalf of National Grid and the Distribution Network Licensees. A copy of the report will be uploaded to the National Grid website at the following location under the "Report to the Authority" tab:

http://www2.nationalgrid.com/UK/Industry-information/Electricity-codes/Grid-code/Modifications/GC0042/

The final proposed legal text incorporates changes from the legal text in the consultation document to incorporate improvements suggested by consultation respondents and to ensure that the text aligns fully with the requirements of the European Commission's regulation on the submission and publication of data in electricity markets (543/2013).

The changes are:

- a) Addition of the list of production types to both the Grid Code and Distribution Code which were cross-referenced in the legal text in the consultation; and
- b) Changes to clarify that generators first connected in 2015 are expected to provide production type information.

Subject to the Authority's approval, we expect the relevant Grid Code and Distribution Code changes to be implemented by the end of August 2014 meaning that the 2015 Week 24 information provision process should be conducted in accordance with the new provisions.

We would also like to highlight the work underway to complete the implementation of regulation No 543/2013 in Great Britain under the Grid Code modification GC0083. Further information can be found on the National Grid website at:

http://www2.nationalgrid.com/UK/Industry-information/Electricity-codes/Grid-code/Modifications/GC0083/.

Yours sincerely

lan Pashley
Chair of the Grid Code Review Panel

And

Mike Kay

Grid Code and Distribution Code Industry Consultation Response Proforma

Information on Embedded Small Power Stations (GC0042)

Industry parties are invited to respond to this consultation expressing their views and supplying the rationale for those views, particularly in respect of any specific questions detailed below.

Please send your responses by 25 March 2014 to grid.code@nationalgrid.com

Please note that any responses received after the deadline or sent to a different email address may not receive due consideration.

Respondent:	lan Fletcher
Company Name:	Northern Powergrid (Northeast plc and Yorkshire Ltd)

	madshy constitution edecations		
(a)	Is it necessary for Network Operators to pass additional information on distributed generation to National Grid for the purposes of planning, developing and operating the National Electricity Transmission System efficiently?	Yes. The increasing connected capacity of distributed generation creates additional issues both for National Grid and Network Operators in the planning, development and operation of their respective networks. Understanding the impact of increasing amounts of generation will assist with National Grid's requirements to ensure the ongoing security and safety of its grid supply points and consequent implications for the Network Operators customers. We also agree that data relating to generators that have a material effect on the operation and planning of the transmission system should be passed to National Grid. Data on relatively small generators that will have little or no material effect on the transmission system should be passed on in an aggregated form rather than individually. This view takes into account to a) the management of the data flow and the volume of data and b) provision of data that is not used in the planning function.	
		In conclusion, we agree that a general materiality level of 1MW or more should be applied.	
(b)	Are there alternative ways of ensuring that the impact of distributed generation is accounted for appropriately by Transmission Licensees? If so, please explain what they are.	Yes there are other ways, but we believe that the approach taken here to request data from Network Operators via the Grid Code is the most appropriate and efficient way to collect data at this time so that the impact of distributed generation can be better assessed	

(c)	Does the proposed Grid Code drafting implement the intended changes effectively?	Yes. We believe that the proposed drafting of the Grid Code text is clear and concise and will deliver on the requirements of this consultation.
(d)	Does the proposed Distribution Code drafting implement the intended changes effectively?	Yes. The proposed drafting obliges distributed generators to provide the Network Operators with the data that they require to be able to comply with the requirements of the Grid Code.
(e)	Do you believe that the proposal better facilitates Grid Code objectives?	to permit the development, maintenance and operation of an efficient, coordinated and economical system for the transmission of electricity; Yes. The increasing capacity of distributed generation being connected will inevitably affect the operation of the transmission network in different ways. The proposal allows National Grid to gather data that will allow them to better understand the impact of distributed generation on the transmission system and therefore assist with its operation. to facilitate competition in the generation and supply of electricity (and without limiting the foregoing, to facilitate the national electricity transmission system being made available to persons authorised to supply or generate electricity on terms which neither prevent nor restrict competition in the supply or generation of electricity); Yes. Although we believe that the proposal will have a neutral impact on competition in the generation and supply of electricity, there should be a marginal benefit to the availability of the transmission system to distributed generators brought about by an improved understanding of the interactions between distributed generation and the transmission system. subject to sub-paragraphs (i) and (ii), to promote the security and efficiency of the electricity generation, transmission and distribution systems in the national electricity transmission system operator area taken as a whole; and Yes. There will be benefits to the security of electricity generation brought about by a more informed understanding of distributed generation fuel types and forecast output e.g. wind and solar power generation

		to efficiently discharge the obligations imposed upon the licensee by this license and to comply with the Electricity Regulation and any relevant legally binding decisions of the European Commission and/or the Agency.
		Yes. The proposal will contribute to improving the co- ordination of distribution and transmission network requirements with regards the interaction of distributed generation and the transmission system.
	Do you believe that the proposal better facilitates Distribution Code objectives?	permit the development, maintenance, and operation of an efficient, co-ordinated, and economical system for the distribution of electricity
		Yes, through an improved understanding of the impacts of distributed generation on the transmission system.
		facilitate competition in the generation and supply of electricity
(f)		No, we believe that the proposal will have a neutral impact on the facilitation of competition in the generation and supply of electricity, although this is not the primary purpose of the proposed Distribution Code changes.
		efficiently discharge the obligations imposed upon distribution licensees by the distribution licences and comply with the Regulation and any relevant legally binding decision of the European Commission and/or the Agency for the Co-operation of Energy Regulators.
		Yes. The proposal will contribute to improving the co- ordination of distribution and transmission network requirements by improving the granularity of detail on distributed generation available to National Grid.
(g)	Do you believe that the proposed implementation approach and timescales are appropriate?	Yes. The timescales for implementation should provide the Network Operators with sufficient time to gather as much information as is reasonably practical and provide National Grid with more useful information.

To: Ian Fletcher

Northern Powergrid (Northeast plc and Yorkshire Ltd)

Sent by e-mail on 3 July 2014

Dear lan,

Thank you for providing your response to the Grid Code and Distribution Code Industry Consultation "Information on Embedded Small Power Stations (GC0042)". We note that your response supported the approach detailed in the consultation, as did the majority of responses.

The Grid Code Review Panel and the Distribution Code Review Panel have agreed that the proposed changes can be progressed by the submission of a Report to the Authority on behalf of National Grid and the Distribution Network Licensees. A copy of the report will be uploaded to the National Grid website at the following location under the "Report to the Authority" tab:

http://www2.nationalgrid.com/UK/Industry-information/Electricity-codes/Grid-code/Modifications/GC0042/

The final proposed legal text incorporates changes from the legal text in the consultation document to incorporate improvements suggested by consultation respondents and to ensure that the text aligns fully with the requirements of the European Commission's regulation on the submission and publication of data in electricity markets (543/2013).

The changes are:

- a) Addition of the list of production types to both the Grid Code and Distribution Code which were cross-referenced in the legal text in the consultation; and
- b) Changes to clarify that generators first connected in 2015 are expected to provide production type information.

Subject to the Authority's approval, we expect the relevant Grid Code and Distribution Code changes to be implemented by the end of August 2014 meaning that the 2015 Week 24 information provision process should be conducted in accordance with the new provisions.

We would also like to highlight the work underway to complete the implementation of regulation No 543/2013 in Great Britain under the Grid Code modification GC0083. Further information can be found on the National Grid website at:

http://www2.nationalgrid.com/UK/Industry-information/Electricity-codes/Gridcode/Modifications/GC0083/.

Yours sincerely

Ian Pashley

Chair of the Grid Code Review Panel

And

Mike Kay

Grid Code and Distribution Code Industry Consultation Response Proforma

Information on Embedded Small Power Stations (GC0042)

Industry parties are invited to respond to this consultation expressing their views and supplying the rationale for those views, particularly in respect of any specific questions detailed below.

Please send your responses by 25 March 2014 to grid.code@nationalgrid.com

Please note that any responses received after the deadline or sent to a different email address may not receive due consideration.

Respondent:	Graeme Vincent
Company Name:	SP Energy Networks

(a)	Is it necessary for Network Operators to pass additional information on distributed generation to National Grid for the purposes of planning, developing and operating the National Electricity Transmission System efficiently?	To ensure that the Transmission System is planned, developed and operated in an efficient manner we agree that it is necessary for the System Operator to be provided with additional information on distributed generation.
(b)	Are there alternative ways of ensuring that the impact of distributed generation is accounted for appropriately by Transmission Licensees? If so, please explain what they are.	The proposed approach seems a sensible solution to ensure a coordinated and consistent approach to the provision of data.
(c)	Does the proposed Grid Code drafting implement the intended changes effectively?	The proposed drafting facilitates the provision of the requested information in a sensible manner, by aligning it with existing data provision processes.
(d)	Does the proposed Distribution Code drafting implement the intended changes effectively?	The proposed Distribution Code drafting facilitates the provision of the data by extensions to existing data sets which should be provided by distributed generators. By including within an existing data submission requirement it provides transparency to the level of data requirement by generators connecting to the system.

	Do you believe that the proposal better facilitates Grid Code objectives?	to permit the development, maintenance and operation of an efficient, coordinated and economical system for the transmission of electricity;
		Yes
		to facilitate competition in the generation and supply of electricity (and without limiting the foregoing, to facilitate the national electricity transmission system being made available to persons authorised to supply or generate electricity on terms which neither prevent nor restrict competition in the supply or generation of electricity);
		No
(e)		
		subject to sub-paragraphs (i) and (ii), to promote the security and efficiency of the electricity generation, transmission and distribution systems in the national electricity transmission system operator area taken as a whole; and
		Yes
		to efficiently discharge the obligations imposed upon the licensee by this license and to comply with the Electricity Regulation and any relevant legally binding decisions of the European Commission and/or the Agency.
		Yes

(f)	Do you believe that the proposal better facilitates Distribution Code objectives?	permit the development, maintenance, and operation of an efficient, co-ordinated, and economical system for the distribution of electricity Yes facilitate competition in the generation and supply of electricity No efficiently discharge the obligations imposed upon distribution licensees by the distribution licences and comply with the Regulation and any relevant legally binding decision of the European Commission and/or the Agency for the Co-operation of Energy Regulators.
(g)	Do you believe that the proposed implementation approach and timescales are appropriate?	The proposed timescales are acceptable, and should provide sufficient time for the DNOs to modify processes to begin to collate the additional data which is not routinely collected, Whilst the approach in respect of provision of loss of mains protection data for generators connected before week 24 in 2015 provides a sensible approach given the difficulties associated with obtaining this information. We also acknowledge that the proposals will increase the amount of work that the DNO will have to undertake to provide the additional information to National Grid

To: Graeme Vincent SP Energy Networks

Sent by e-mail on 3 July 2014

Dear Graeme,

Thank you for providing your response to the Grid Code and Distribution Code Industry Consultation "Information on Embedded Small Power Stations (GC0042)". We note that your response supported the approach detailed in the consultation, as did the majority of responses.

The Grid Code Review Panel and the Distribution Code Review Panel have agreed that the proposed changes can be progressed by the submission of a Report to the Authority on behalf of National Grid and the Distribution Network Licensees. A copy of the report will be uploaded to the National Grid website at the following location under the "Report to the Authority" tab:

http://www2.nationalgrid.com/UK/Industry-information/Electricity-codes/Grid-code/Modifications/GC0042/

The final proposed legal text incorporates changes from the legal text in the consultation document to incorporate improvements suggested by consultation respondents and to ensure that the text aligns fully with the requirements of the European Commission's regulation on the submission and publication of data in electricity markets (543/2013).

The changes are:

- a) Addition of the list of production types to both the Grid Code and Distribution Code which were cross-referenced in the legal text in the consultation; and
- b) Changes to clarify that generators first connected in 2015 are expected to provide production type information.

Subject to the Authority's approval, we expect the relevant Grid Code and Distribution Code changes to be implemented by the end of August 2014 meaning that the 2015 Week 24 information provision process should be conducted in accordance with the new provisions.

We would also like to highlight the work underway to complete the implementation of regulation No 543/2013 in Great Britain under the Grid Code modification GC0083. Further information can be found on the National Grid website at:

http://www2.nationalgrid.com/UK/Industry-information/Electricity-codes/Gridcode/Modifications/GC0083/.

Yours sincerely

lan Pashley
Chair of the Grid Code Review Panel

And

Mike Kay

Grid Code and Distribution Code Industry Consultation Response Proforma

Information on Embedded Small Power Stations (GC0042)

Industry parties are invited to respond to this consultation expressing their views and supplying the rationale for those views, particularly in respect of any specific questions detailed below.

Please send your responses by 25 March 2014 to grid.code@nationalgrid.com

Please note that any responses received after the deadline or sent to a different email address may not receive due consideration.

Respondent:	John Norbury Network Connections Manager RWE Supply & Trading GmbH Windmill Hill Business Park Whitehill Way Swindon SN5 6PB T +44 (0)1793 89 2667 M +44 (0)7795 354 382 john.norbury@rwe.com
Company Name:	RWE Group of GB companies, including RWE Npower plc, RWE Innogy UK Limited and RWE Supply & Trading GmbH.

(a)	Is it necessary for Network Operators to pass additional information on distributed generation to National Grid for the purposes of planning, developing and operating the National Electricity Transmission System efficiently?	Yes based on the justification provided in the consultation document
(b)	Are there alternative ways of ensuring that the impact of distributed generation is accounted for appropriately by Transmission Licensees? If so, please explain what they are.	The solution presented in the consultation document would appear to be the most appropriate way.

(c)	Does the proposed Grid Code drafting implement the intended changes effectively?	In PC.A.3.1.4 (a) (ii): - The references to the Production Type and Technology Type are inefficient and confusing to the User. We would suggest it would be more efficient to provide a generic list of technology types and production types within the legal text for the User to select from, rather than rely on 3 rd party documents that may be very difficult for the User to access and may not remain publicly available in perpetuity. 2 nd paragraph – clarify the text "For each Embedded Small Power Station first connected to the Users' System during or after the calendar week 24 in 2015,". As drafted the requirement appears to apply to all generation connected at the time. (Comment also applies to final paragraph of this clause) No.
(d)	Does the proposed Distribution Code drafting implement the intended changes effectively?	No. Table 5b - The references to establish the Production Type and Technology Type are inefficient and confusing to the Generator. We would suggest it would be more efficient to provide a generic list of technology types and production types within the legal text for the Generator to select from, rather than rely on 3 rd party documents that may be very difficult for the Generator to access and may not remain publicly available in perpetuity. Clarify DPC7.4.2.2 as follows: - "The Generator will notify, and keep notified, the DNO of the agreed set points of the control scheme for voltage control or Power Factor control as appropriate and which have previously been agreed between the Generator and DNO. The information to be provided is detailed in
(e)	Do you believe that the proposal better facilitates Grid Code objectives?	to permit the development, maintenance and operation of an efficient, coordinated and economical system for the transmission of electricity; Yes for the reasons given in the consultation document

		to facilitate competition in the generation and supply of electricity (and without limiting the foregoing, to facilitate the national electricity transmission system being made available to persons authorised to supply or generate electricity on terms which neither prevent nor restrict competition in the supply or generation of electricity); Yes for the reasons given in the consultation document
		subject to sub-paragraphs (i) and (ii), to promote the security and efficiency of the electricity generation, transmission and distribution systems in the national electricity transmission system operator area taken as a whole; and
		Yes for the reasons given in the consultation document
		to efficiently discharge the obligations imposed upon the licensee by this license and to comply with the Electricity Regulation and any relevant legally binding decisions of the European Commission and/or the Agency.
		Yes for the reasons given in the consultation document
	Do you believe that the proposal better facilitates Distribution Code objectives?	permit the development, maintenance, and operation of an efficient, co-ordinated, and economical system for the distribution of electricity
		Yes for the reasons given in the consultation document
(f)		facilitate competition in the generation and supply of electricity
		Yes for the reasons given in the consultation document

		efficiently discharge the obligations imposed upon distribution licensees by the distribution licences and comply with the Regulation and any relevant legally binding decision of the European Commission and/or the Agency for the Co-operation of Energy Regulators.
		Yes for the reasons given in the consultation document
(g)	Do you believe that the proposed implementation approach and timescales are appropriate?	Yes

To: John Norbury

RWE Group of GB companies, including RWE Npower plc, RWE Innogy UK Limited and RWE Supply & Trading GmbH

Sent by e-mail on 3 July 2014

Dear John,

Thank you for providing your response to the Grid Code and Distribution Code Industry Consultation "Information on Embedded Small Power Stations (GC0042)". We note that your response supported the approach detailed in the consultation, as did the majority of responses.

The Grid Code Review Panel and the Distribution Code Review Panel have agreed that the proposed changes can be progressed by the submission of a Report to the Authority on behalf of National Grid and the Distribution Network Licensees. A copy of the report will be uploaded to the National Grid website at the following location under the "Report to the Authority" tab:

http://www2.nationalgrid.com/UK/Industry-information/Electricity-codes/Grid-code/Modifications/GC0042/

The final proposed legal text incorporates changes from the legal text in the consultation document to incorporate improvements suggested in your response and to ensure that the text aligns fully with the requirements of the European Commission's regulation on the submission and publication of data in electricity markets (543/2013).

The changes are:

- a) Addition of the list of production types to both the Grid Code and Distribution Code which were cross-referenced in the legal text in the consultation; and
- b) Changes to clarify that generators first connected in 2015 are expected to provide production type information.

Your suggested clarification to DPC7.4.2.2 has also been incorporated.

Subject to the Authority's approval, we expect the relevant Grid Code and Distribution Code changes to be implemented by the end of August 2014.

We would also like to highlight the work underway to complete the implementation of regulation No 543/2013 in Great Britain under the Grid Code modification GC0083. Further information can be found on the National Grid website at:

http://www2.nationalgrid.com/UK/Industry-information/Electricity-codes/Grid-code/Modifications/GC0083/.

Yours sincerely

Ian Pashley

Chair of the Grid Code Review Panel

And

Mike Kay



The voice of the energy industry

ENC 08-14

Energy UK's response to the Grid Code Industry Consultation - Information on Embedded Small Power Stations (GC0042)

25 March 2014

Introduction

Energy UK is the trade association for the energy industry. We represent over 80 members made up of generators and gas and electricity suppliers of all kinds and sizes as well as other businesses operating in the energy industry. Together our members generate more than 90 per cent of the UK's total electricity output, supplying more than 26 million homes and investing in 2012 more than £11 billion in the British economy.

Suggested Action Points

The increase in embedded generation is fundamentally changing how the UK's electricity networks operate. Energy UK supports the principle of this modification to enable National Grid to gather information on embedded small power stations in order to increase its visibility of generation activity across the distribution network. The proposal to expand the range of data that is currently included in Distribution Network Operators' (DNOs') Week 24 reports to National Grid provides an appropriate vehicle for this particular additional data collection. We do however have some concerns regarding the type of plant captured under these proposals and the potential cost of implementation.

The European Union Transparency Directive sets out specific requirements for Transmission System Operators to ensure that data is collected for generation units down to 1MW. It is likely that the collection of data will become the responsibility of either a relevant Supplier or Distribution Network Operator. The cost of collecting this data could be considered once a decision has been made with regard to the scope of the data to be collected and the MW threshold of generator this should be applied to. Members believe that if National Grid requires the data for system balancing purposes then it would be appropriate that it should face the costs of data collection. This will also ensure that remains incentivised to find efficient ways to develop and monitor the success of that process.

Ensuring that the data is accurate will require Suppliers and Distribution Network Operators to provide updates on a regular basis. Small renewable generators which are 5MW or less can access support from the Feed-in Tariff (FiT). The FiT is designed to simplify the process of developing and operating renewable energy projects. It is possible that such generators could be a risk should small community energy or privately owned projects be required to provide data that currently is not readily available such as Rate of Change of Frequency settings. We consider that before any decision has been finalised, a cost benefit analysis be carried out to assess the most appropriate MW threshold, the specific data to be requested

and the impact on Suppliers and Distribution Network Operators . The option to use aggregated data for smaller plant should also be considered where appropriate.

We also note that other industry modifications such as "Frequency Changes during Large Disturbances and their Impact on the Total System" will alter power stations frequency settings uniformly across the distribution network. In this example, the data could be applied for all plant captured under this modification. Other industry updates might only apply to certain technologies or capacity thresholds, therefore sufficient measures to accurately record data should be considered and assessed.

As stated above we consider that it is appropriate for National Grid to have visibility of the any generation connected to the distribution network which could impact on the operation of the Transmission Network. We note that demand users have not been included in this modification. This appears to introduce an element of undue discrimination. We would suggest that National Grid should clarify why demand-side data is not also being collected.

Next Steps

Energy UK would welcome the opportunity to work with National Grid to further develop these proposals. If you require any further information regarding the details of this submission then please contact Kyle Martin on 020 7747 1834 or kyle.martin@energy-uk.org.uk

Kyle Martin

Policy & External Affairs Executive Energy UK Charles House 5-11 Regent Street London SW1Y 4LR

Tel: 020 7747 1834 kyle.martin@energy-uk.org.uk www.energy-uk.org.uk To: Kyle Martin Energy UK

Sent by e-mail: 3 July 2014

Dear Kyle,

Thank you for providing your response to the Grid Code and Distribution Code Industry Consultation "Information on Embedded Small Power Stations (GC0042)". We note that your response expressed some support for the approach detailed in the consultation along with concerns in certain areas. The majority of responses expressed support for the proposals.

You raised some concerns in your response about the type of plant captured under the proposals and the cost of implementation. The Workgroup did give this some consideration and took care to ensure that its proposals minimised the amount of new information required. Since the Workgroup concluded, the European Commission's regulation on transparency, regulation number 543/2013, has been brought into law. The regulation stipulates that information is required from generators of capacity of 1MW and above, which aligns with the Workgroup's recommendation. We would also highlight that the information provided by generators under these proposals should only have to be provided once at or before the time of connection.

You have also highlighted that the proposals do not consider demand users. The Workgroup did not feel that there was a good case for including demand users in its proposals because it believe the incremental benefits would be small. However, we note that the European Commission's regulation on transparency, does capture demand users which would address your concern to some extent once implemented in Great Britain.

The Grid Code Review Panel and the Distribution Code Review Panel have agreed that the proposed changes can be progressed by the submission of a Report to the Authority on behalf of National Grid and the Distribution Network Licensees. A copy of the report will be uploaded to the National Grid website at the following location under the "Report to the Authority" tab:

http://www2.nationalgrid.com/UK/Industry-information/Electricity-codes/Grid-code/Modifications/GC0042/.

The final proposed legal text incorporates changes from the legal text in the consultation document to incorporate improvements suggested by consultation respondents and to ensure that the text aligns fully with the requirements of the European Commission's regulation on the submission and publication of data in electricity markets (543/2013).

The changes are:

- a) Addition of the list of production types to both the Grid Code and Distribution Code which were cross-referenced in the legal text in the consultation; and
- b) Changes to clarify that generators first connected in 2015 are expected to provide production type information.

Subject to the Authority's approval, we expect the relevant Grid Code and Distribution Code changes to be implemented by the end of August 2014.

We would also like to highlight the work underway to complete the implementation of regulation No 543/2013 in Great Britain under the Grid Code modification GC0083. Further information can be found on the National Grid website at:

http://www2.nationalgrid.com/UK/Industry-information/Electricity-codes/Grid-code/Modifications/GC0083/.

Yours sincerely

Ian Pashley
Chair of the Grid Code Review Panel

And